#### **Table of Contents**

Page

Introduction and Summary	I-1
Statewide Summary Table	I-6
Agency Summary Table	
FTE TableI	[-10

#### **General Government**

Department of Administration	
Central Management	3
Accounts and Control	5
Budgeting	
Municipal Affairs	9
Purchasing	
Auditing	13
Human Resources	. 15
Personnel Appeal Board	. 18
Taxation	. 19
Central Services	24
Office of Library and Information Services	
General	
Internal Service Programs	32
Department of Business Regulation	4.1
Central Management	41
Banking Regulation	43
Securities Regulation	45
Commercial Licensing and Regulation	46
Racing and Athletics	
Insurance Regulation	
Board of Accountancy	52
Department of Labor and Training	
Central Management	55
Workforce Development Services	
Workforce Regulation and Safety	
Income Support	
Injured Workers Services	
Labor Relations Board	
	' 1

#### General Government - (continued)

Legislature	
General Assembly	74
Fiscal Advisory Staff to House Finance Committee	75
Legislative Council	
Joint Committee on Legislative Services	
Office of the Auditor General	
Special Legislative Commissions	84
Office of the Lieutenant Governor	85
Secretary of State	
Administration	
Corporations	
State Archives	
Elections	
State Library	
Office of Public Information	
Internal Service Programs	
Office of the General Treasurer	
General Treasury	
State Retirement System	
Unclaimed Property	
Rhode Island Refunding Bond Authority	
Crime Victim Compensation	
Boards for Design Professionals	112
Board of Elections	
Rhode Island Ethics Commission	
Office of the Governor	
Public Utilities Commission	
Rhode Island Commission on Women	

#### **Human Services**

Department of Children, Youth and Families	
Central Management	124
Children's Behavioral Health Services	127
Juvenile Correctional Services	
Child Welfare	
Department of Elderly Affairs	

#### Human Services - (continued)

Department of Health	
Central Management	
State Medical Examiner	
Family Health	
Health Services Regulation	
Environmental Health	
Health Laboratories	
Disease Prevention and Control	
Department of Human Services	
Central Management	161
Individual and Family Support	
Veterans' Affairs	
Health Care Quality, Financing and Purchasing	
Department of Mental Health, Retardation, and Hospitals	
Central Management	176
Hospitals and Community System Support	178
Services for the Developmentally Disabled	182
Integrated Mental Health Services	
Hospitals and Community Rehabilitative Services	188
Substance Abuse	
Internal Service Programs	
Office of the Child Advocate	197
Commission on the Deaf and Hard of Hearing	199
Rhode Island Developmental Disabilities Council	
Governor's Commission on Disabilities	
Commission for Human Rights	
Office of the Mental Health Advocate	204

#### Education

Department of Elementary and Secondary Education	
Rhode Island School for the Deaf	208
Davies Career and Technical School	210
Program Operations	
Public Higher Education Board of Governors/Office of Higher Education	
University of Rhode Island	
Rhode Island College	
Community College of Rhode Island	269
Rhode Island Council on the Arts	282
Rhode Island Atomic Energy Commission	
Rhode Island Higher Education Assistance Authority	

Education - (continued)	Page
Rhode Island Historical Preservation and Heritage Commission Rhode Island Public Telecommunications	
Authority-WSBE/Channel 36	289
Public Safety	
Attorney General	
Criminal	
Civil	296
Bureau of Criminal Identification General	
Department of Corrections	
Central Management	304
Parole Board	
Institutional Corrections	309
Community Corrections	
Internal Service Programs	316
Judicial Department	
Supreme Court	320
Superior Court	
Family Court	
District Court	330
Traffic Tribunal	332
Workers' Compensation Court	334
Justice Link	336
Military Staff	
	339
Emergency Management	341
E-911 Emergency Telephone System	343
Fire Safety Code Board of Appeal and Review	345
Rhode Island State Fire Marshal	346
Commission on Judicial Tenure and Discipline	348
Rhode Island Justice Commission	
Municipal Police Training Academy	
State Police	352
Office of the Public Defender	355
Sheriffs of the Several Counties	357

#### Natural Resources

Department of Environmental Management	
Bureau of Policy and Administration	
Bureau of Natural Resources	
Bureau of Environmental Protection	000

#### Natural Resources - (continued)

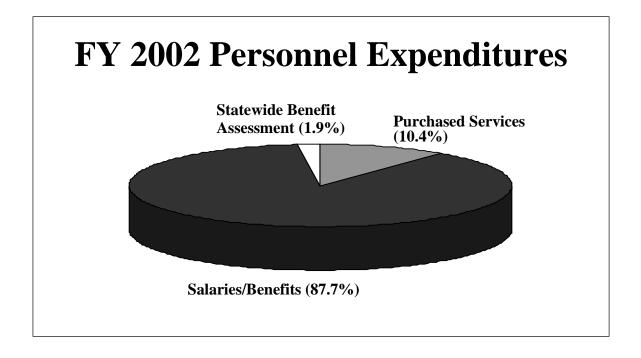
Coastal Resources Management Council	371
State Water Resources Board	373

#### Transportation

Department of Transportation	
Central Management 3	377
Management and Budget 3	380
Infrastructure (Maintenance) 3	382
Infrastructure (Engineering) 3	385
Footnotes 3	390
Appendix (Pay Schedules) 3	396
Glossary 4	108

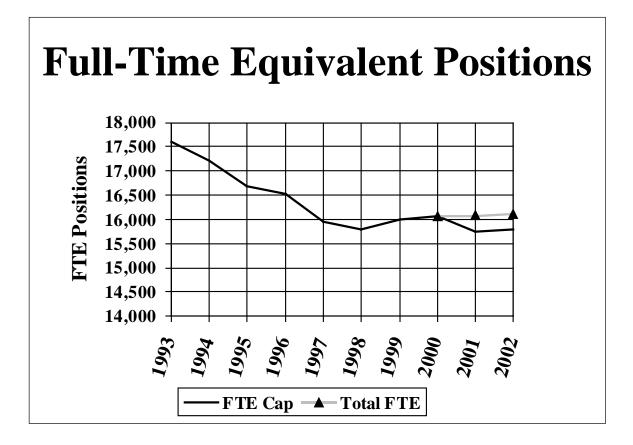
#### Page

The Governor's FY 2002 recommended budget funds personnel at \$1,221.7 billion. This includes \$1,0172 billion for salary and benefits (and \$54.4 million for temporary and seasonal employees, primarily lecturers at Higher Education institutions) (87.7 percent), \$127.0 million for purchased services (10.4 percent), and \$23.2 million (1.9 percent) for statewide benefits including severance, unemployment and workers compensation. This total includes expenditures funded from general revenue, federal grants, restricted receipts, other funds, and internal service funds. After adjusting to reflect internal service fund personnel expenditures in the personnel category rather than as an operating expense, personnel expenditures constitute 23.4 percent of the state budget, the second largest category of spending, exceeded only by grant payments representing 41.6 percent of the state budget.



The FY 2001 Enacted Budget contained 15,756.3 full-time equivalent (FTE) positions. In order to maintain the current level of services while reflecting the receipt of alternative funding sources, the Governor recommends no increase from the enacted budget in FY 2001, and an increase from the enacted budget of only 26.3 FTE positions in FY 2002. The Governor recommends an FY 2001 revised FTE cap of 15,756.3, and a FY 2002 FTE cap of 15,782.3. Although the FY 2002 cap reflects a reduction of 755.0 from the FY 1996 cap of 16,537.6 FTE positions, when adjusted for Higher Education federal/sponsored research positions that are now exempt from the legislative FTE cap, the reduction is 424.3 FTEs.

<u>Fiscal Year</u>	FTE Cap Positions
1991	17,714
1992	17,715
1993	17,599
1994	17,215
1995	16,691
1996	16,537
1997	15,948
1998	15,795
1999	15,986
2000	16,072
2001	15,756
2002	15,782



The net FY 2002 increase in FTE positions will address various issues and concerns in twelve state departments and agencies. These concerns are:

In **General Government**, the Governor recommends that the Department of Administration add a net of seven positions. This includes 2.0 FTEs for the Governor's Diversity Training Program, and 5.0 FTEs to support e-government activities and the projects funded in the Governor's technology initiative. The Governor recommends the addition of 1.0 FTE position in the Public Utilities Commission, reflecting the allocation of restricted receipt funds for an economist position. The Governor recommends the reduction of the Department of Labor and Training's FTE cap by 3.0 to 558.0.

In **Human Services**, the Governor recommends that the Department of Health's FTE cap is increased by 12.0. This reflects the substitution of fully trained or specialized full-time employees for limited period consultants in several programs for which continued federal funds are available (such as Maternal and Child Health, environmental lead sampling, Early Intervention, Drinking Water Revolving Fund, Federal Cancer Registry, Tobacco Control, and Hepatitis C), as offset by reductions in other programs due to program completions. The Department of Human Services reflects a reduction in its cap of 3.0 FTE.

In **Education**, the Governor recommends that the Department of Elementary and Secondary Education increase its FTE cap by 2.0 for vocational education. The Governor also recommends an additional 4.0 FTE's in Higher Education for the Technology Center at the Community College of Rhode Island, to provide workforce training services. In addition, the Governor's budget reflects a decrease in the number of federal/sponsored research exempt FTEs, from 346.1 in the Enacted budget to 330.4, in both FY 2001 and FY 2002, based upon the Board's request.

In **Public Safety**, the Governor recommends the addition of 1.0 FTE each to the State Police (for a witness protection coordinator), E-911 (for an additional telecommunicator to handle an increased number of calls), and the Fire Safety Code Board of Appeal and Review (for an additional administrative aide). In the Office of the Public Defender, the Governor recommends the addition of 3.0 FTE's for the newly established federally-funded Juvenile Response Unit.

In Natural Resources and Transportation, the Governor recommends no net change in FTE's.

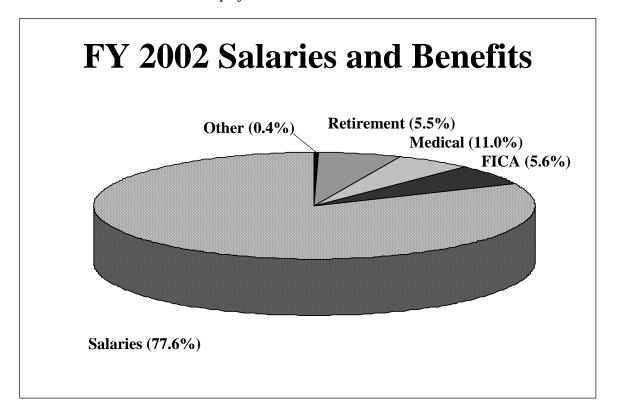
The overall filled FTE level will be achieved through careful management of existing and upcoming vacancies. Actual filled FTE positions as of December 30, 2000 were 15,369.3, (15,649.4 including Higher Education exempt FTEs). In the FY 2002 budget, turnover is estimated to be 3.98 percent of salaries, slightly higher than the FY 2001 revised rate of 3.63 percent.

General revenue finances 54.8 percent of FY 2002 personnel expenditures. Federal funds finance 22.7 percent and the remaining 22.5 percent is financed by restricted receipts, internal service and other funds. FY 2002 personnel expenditures represent a 4.2 percent increase from the FY 2001 revised budget. The FY 2001 revised budget, in turn, increases from FY 2000 actual expenditures by 6.3 percent.

This document contains all expenditures for personnel, including those of the internal service funds, as noted above. Since internal service positions are financed through charges to state agencies categorized as operating expenses, totals shown in this document will differ in some cases from personnel costs shown in complementary documents of the FY 2002 Budget.

The largest category of personnel expenditures is for **salaries and benefits**. Salaries and benefits (including temporary and seasonal) represent \$1.0715 billion or 87.8 percent of total personnel costs.

Salaries, including payroll accrual, medical benefit salary disbursements, overtime, holiday and other salary-related items, equal \$831.1 million and fringe benefits equal \$240.4 million. Fringe benefit payments include \$58.4 million for retirement costs, \$118.3 million for medical benefits, \$59.9 million for FICA, and \$3.8 million for other benefits, including group life insurance and other contract stipends. In addition, the statewide benefit assessment, as required by federal OMB Circular A-87, is included to finance severance, unemployment, employee assistance, workers' compensation payments and administrative costs, and DLT employer assessments, and totals \$23.2 million.



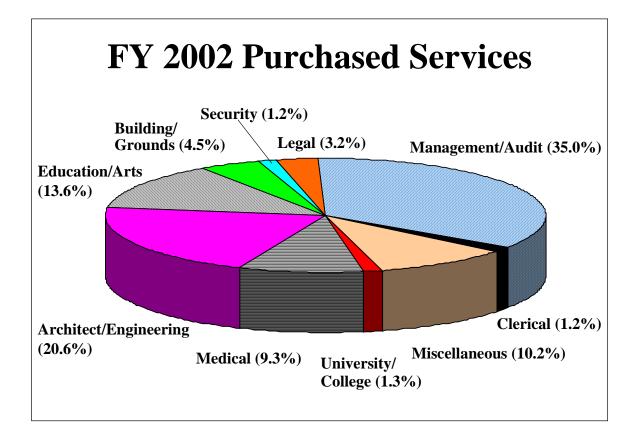
Salaries have increased by 4.0 percent in the FY 2001 Revised Budget over FY 2000 (unaudited expenditures). The increase reflects inclusion of an estimated 3.0 percent annual cost of living adjustment for most state employees beginning in January 2001, in addition to step and longevity increases. Also included are \$529,000 in retroactive payments for the State Police and \$656,000 in the Department of Children, Youth, and Families potential caseload overage settlements. The increase from FY 2001 revised to FY 2002 is 5.4 percent. This reflects inclusion of funds in the department and agency budgets for an additional cost of living adjustment for all state employees of 3.0 percent on July 1, 2001, as well as a Department of Corrections retroactive payment of \$6.0 million to RIBCO employees. The budget also includes funds allocated in FY 2002 in non-personnel budget object codes as a reserve, since the Administration has not yet completed negotiations with the State's collective bargaining units.

Fringe benefits increase by 7.0 percent in FY 2001 over FY 2000, and by 4.5 percent in FY 2002 over FY 2001. Within these increases, **retirement** decreases by 5.1 percent in FY 2001 due to an estimated lower state contribution rate. The reduced rate assumes passage of an amendment to the general laws relating to the Employees Retirement System concerning the actuarial methodology. This change would allow the state to utilize the entry age normal methodology, as opposed to the frozen initial liability, which is currently in law. It also assumes that the Board will adopt an amortization period of twenty years. If the statutory change is not approved, and the State continues to utilize the current methodology, the required state contribution rate would rise from 7.99 percent to 8.72 percent.

For **medical benefits**, the recommended budget for FY 2001 includes an increase of 12.6 percent over FY 2000 expenditure levels. This reflects negotiated changes in provider contracts for health, prescription drug and dental coverage for employees. For FY 2002, the recommendation reflects an increase of 9.9 percent over the recommended revised budget amount for FY 2001. This reflects estimated Consumer Price Index increases in medical benefit group contracts that are due to expire in January 2002. Overall, the FY 2002 revised Budget for medical benefits increases by 23.8 percent over FY 2000 actual expenditures.

**Workers' compensation** costs budgeted directly in the agencies in FY 2001 and FY 2002 are \$106,506, and are funded in the Department of Corrections. These amounts reflect the continuation of wages in excess of those amounts received as a result of the Workers' Compensation statute (primarily as a result of assault cases). Beginning in FY 2001, all workers' compensation costs, as well as unemployment insurance and unused leave severance payments, will be paid from a separate Assessed Fringe Benefits Administrative Fund. The fund will be financed by a **statewide benefit assessment** of 3.14 percent of direct salaries that is charged to every department and agency in this document. (See the Glossary section of the book for an explanation of the components of the Assessed Fringe Benefit Fund recommended in FY 2002).

**Purchased Services** costs in the FY 2002 Budget are \$127.2 million, and represent 10.4 percent of total personnel costs. Expenditures in this category are for services provided by outside contractors in cases where special expertise is needed or where it would be less efficient to hire full-time employees. Expenditures in FY 2002 are \$7.0 million less than the FY 2001 revised level, a 5.1 percent decrease in spending for these services. The decreases are mainly in federal and restricted funds and represent project completions and program rescheduling in Health, Environmental Management, Labor and Training, Legislature, and Transportation. Major categories of expenditure are management/audit services (comprising 35.0 percent of the total), architectural/engineering services (comprising 20.6 percent), and educational/professional/artistic services (comprising 13.6 percent).



The various sections of the Personnel Supplement contain the personnel costs for each agency and program in state government for FY 2001 and FY 2002. All positions and their respective costs, assuming a 3.0 percent cost of living adjustment on January 1, 2001, and July 1, 2001, are displayed. Footnotes will assist readers in understanding variances between the years. Footnotes are included in the back section of this document.

Also included in this Personnel Supplement is an appendix reflecting the current pay schedules of all classified and unclassified positions. The pay schedules do not include the 3.0 percent cost of living adjustment for FY 2001 or FY 2002. For more information on the codes used to identify the pay scales, refer to the Glossary at the back of this document.

Additionally, there are a number of terms used in the Personnel Supplement that are not part of every day usage. A Glossary with extended explanations is included in the back of the Personnel Supplement.

### Personnel Supplement Statewide Summary

	FY2001		FY 2002	
	FTE Positions	Cost	FTE Positions	Cost
<b>Distribution by Category</b>				
Classified	11,140.1	445,082,728	11,154.6	470,312,331
Unclassified	2,327.5	109,923,364	2,333.0	116,034,192
Nonclassified	2,619.1	147,444,654	2,625.1	155,464,730
	2,017.1	117,111,001	2,023.1	100,101,700
Overtime	-	47,736,752	-	48,117,495
Program Reduction	-	-		, ,
Turnover		(25,473,051)		(29,511,159)
Retroactive Payments		529,320		-
Caseload Overages/Settlements		656,170		-
Salaries	16,086.7	\$725,899,937	16,112.7	\$760,417,589
Benefits				
Retirement		61,552,259		58,412,330
Medical		107,567,328		118,246,620
Medical-Salary Disbursement		1,012,418		998,033
FICA		56,670,696		59,948,603
Other		4,232,855		9,793,602
Holiday Pay		6,185,251		5,853,723
Payroll Accrual		0,105,251		3,494,646
-		-		
Salaries and Benefits	16,086.7	\$963,120,744	16,112.7	\$1,017,165,146
Cost per FTE Position		59,871		63,128
Temporary and Seasonal		52,860,094		54,360,208
Unemployment Compensation				
Statewide Benefit Assessment		22,072,770		23,142,259
Worker's Compensation		106,506		106,546
Cost Allocation		-		-
Payroll Costs	16,086.7	\$1,038,160,114	16,112.7	\$1,094,774,159

### Personnel Supplement Statewide Summary

	FY2	001	FY 2002		
	FTE Positions	Cost	FTE Positions	Cost	
Purchased Services					
Medical Services		11,489,167		11,804,566	
Architect/Engineering Services		28,116,200		26,180,213	
Educational/Professional/Art Services		18,233,931		17,250,895	
Buildings and Grounds Maintenance		5,295,689		5,671,323	
Security Services		1,410,513		1,509,705	
Legal Services		4,701,781		4,088,705	
Management/Audit Services		47,140,545		44,678,441	
Special Clerical Services		2,468,067		1,518,992	
Miscellaneous Special Services		13,139,499		12,703,001	
University/Colleges Services		1,872,603		1,624,351	
Total		\$133,867,995		\$127,030,192	
Total Personnel	16,086.7	\$1,172,028,109	16,112.7	\$1,221,804,351	

	FY 2	001	FY 2	002
	FTE	Cost	FTE	Cost
<b>Distribution by Source of Funds</b>				
General Revenue	9,161.9	630,218,975	9.251.8	669,997,267
Federal Funds	3,502.5	275,397,375	3,405.2	276,593,084
Restricted Receipts	399.0	38,446,803	446.3	39,565,724
Internal Service Funds	215.1	14,763,734	220.1	15,943,346
Other Special Funds	2,808.2	213,201,222	2,789.3	219,704,930
Federal/Sponsored Research-Exempt	(330.4)	-	(330.4)	-
Reconcile to FTE Authorization	-	-	-	-
Total: All Funds	15,756.3	\$1,172,028,109	15,782.3	\$1,221,804,351

# Agency Summary

	FY 2001 FTE Positions	FY 2001 Personnel Costs	FY 2002 FTE Positions	FY 2002 Personnel Costs
General Government				
Administration	1,137.0	71,613,875	1,144.0	73,544,651
Business Regulation	111.0	7,454,407	111.0	7,847,133
Labor & Training	561.0	38,847,600	558.0	38,282,583
Legislature	280.0	20,705,392	280.0	19,951,044
Lieutenant Governor General	10.0	638,530	10.0	691,206
Secretary of State	57.2	3,345,752	57.2	3,551,012
General Treasurer	87.5	13,751,068	87.5	13,999,135
Boards For Design Professionals	4.0	220,153	4.0	221,492
Board Of Elections	21.3	1,019,811	21.3	1,266,656
Rhode Island Ethics Commission	10.0	662,840	10.0	671,797
Governor's Office	50.0	3,416,841	50.0	3,623,335
Public Utilities Commission	44.0	4,506,156	45.0	4,335,181
Rhode Island Commission on Women	2.0	107,147	2.0	114,412
Subtotal - General Government	2,375.0	166,289,572	2,380.0	168,099,637
Human Services				
Children, Youth, and Families	875.9	64,500,238	875.9	66,541,523
Elderly Affairs	60.6	3,912,199	60.6	4,398,827
Health	476.1	35,197,694	488.1	35,779,485
Human Services	1,142.9	87,388,050	1,139.9	91,925,463
Mental Health, Retardation, & Hosp.	2,138.0	132,996,478	2,138.0	140,328,294
Office of the Child Advocate	13.0	711,346	13.0	748,089
Commission On the Deaf	3.0	222,262	3.0	231,989
RI Developmental Disabilities	3.0	229,556	3.0	241,793
Governor's Commission on Disabilities	4.6	290,061	4.6	312,190
Commission for Human Rights	15.0	842,668	15.0	849,485
Office of the Mental Health Advocate	3.3	230,233	3.3	241,736
Subtotal - Human Services	4,735.4	326,520,785	4,744.4	341,598,874

## Agency Summary

	FY 2001	FY 2001	FY 2002	FY 2002
	FTE Positions	Personnel Costs	FTE Positions	Personnel Costs
Education	2.42.2		245.2	22 002 022
Elementary and Secondary	343.2	32,761,774	345.2	32,993,832
Higher Education- Board of Governors	3,503.9	295,858,548	3,507.9	309,079,447
RI State Council On The Arts	6.0	585,742	6.0	596,042
RI Atomic Energy Commission	8.6	672,334	8.6	670,256
Higher Education Assistance Authority	46.6	4,798,204	46.6	5,023,597
Historical Preservation & Heritage Comm.	17.6	975,427	17.6	1,033,705
Public Telecommunications Authority	22.0	1,408,219	22.0	1,455,652
Subtotal - Education	3,947.9	337,060,248	3,953.9	350,852,531
Public Safety				
Attorney General	228.0	14,661,522	228.0	15,154,205
Corrections	1,596.6	111,683,123	1,596.6	124,153,905
Judiciary	700.0	48,916,508	700.0	51,747,744
Military Staff	94.0	5,850,191	94.0	6,329,388
E-911 Commission	47.6	2,541,261	48.6	3,096,157
Fire Safety Code Commission	2.0	152,870	3.0	200,769
RI State Fire Marshal	21.5	1,174,353	21.5	1,173,810
Commission on Judicial Tenure	1.0	92,987	1.0	92,308
Rhode Island Justice Commission	9.0	688,849	9.0	632,790
Municipal Police Training Academy	4.0	321,495	4.0	298,838
State Police	266.0	22,483,499	267.0	23,288,735
Office of the Public Defender	75.5	5,059,092	78.5	5,311,982
Sheriffs of Several Counties	167.0	8,312,070	167.0	8,433,897
Subtotal - Public Safety	3,212.2	221,937,820	3,218.2	239,914,528
Natural Resources				
Environmental Management	584.5	42,327,052	584.5	41,382,675
Coastal Resources Management Council	28.0	2,008,484	28.0	2,029,377
Water Resources Board	9.0	726,381	9.0	746,176
Subtotal - Natural Resources	621.5	45,061,917	621.5	44,158,228
Transportation				
Transportation	864.3	75,157,767	864.3	77,180,553
Subtotal - Transportation	864.3	75,157,767	864.3	77,180,553
Total	15,756.3	1,172,028,109	15,782.3	1,221,804,351

## **Full-Time Equivalent Positions**

	FY 1999	FY 2000	FY 2001 Revised	FY 2002
General Government				
Administration	1,137.0	1,135.0	1,137.0	1,144.0
Business Regulation	109.0	110.0	111.0	111.0
Labor & Training	596.4	600.0	561.0	558.0
Legislature	260.0	260.0	280.0	280.0
Lieutenant Governor	10.0	10.0	10.0	10.0
Secretary of State	57.2	57.2	57.2	57.2
General Treasurer	86.5	86.5	87.5	87.5
Board Of Design Professionals	4.0	4.0	4.0	4.0
Board Of Elections	21.3	21.3	21.3	21.3
Rhode Island Ethics Commission	10.0	10.0	10.0	10.0
Office of the Governor	50.0	50.0	50.0	50.0
Board of Registration of Land Surveyors	-	-		
Board of Registration for Engineers	-	-		
Public Utilities Commission	42.0	42.0	44.0	45.0
Rhode Island Commission on Women	2.0	2.0	2.0	2.0
Subtotal - General Government	2,385.4	2,388.0	2,375.0	2,380.0
Human Services				
Children, Youth, and Families	875.9	875.9	875.9	875.9
Elderly Affairs	61.6	61.6	60.6	60.6
Health	462.6	463.6	476.1	488.1
Human Services	1,142.9	1,142.9	1,142.9	1,139.9
Mental Health, Retardation, & Hospitals	2,172.0	2,138.0	2,138.0	2,138.0
Office of the Child Advocate	13.5	13.0	13.0	13.0
Commission On the Deaf & Hard of Hearing	3.0	3.0	3.0	3.0
RI Developmental Disabilities Council	3.0	3.0	3.0	3.0
Governor's Commission on Disabilities	4.0	4.3	4.6	4.6
Commission for Human Rights	13.0	15.0	15.0	15.0
Office of the Mental Health Advocate	3.3	3.3	3.3	3.3
Subtotal - Human Services	4,754.8	4,723.6	4,735.4	4,744.4
Education				
Elementary and Secondary	344.1	344.1	343.2	345.2
Higher Education - Board of Governors*	3,850.0	3,850.0	3,503.9	3,507.9
RI State Council On The Arts	6.0	6.0	6.0	6.0
RI Atomic Energy Commission	7.6	8.6	8.6	8.6
Higher Education Assistance Authority	46.6	46.6	46.6	46.6
Historical Preservation and Heritage Commission	17.6	17.6	17.6	17.6
Public Telecommunications Authority	22.0	22.0	22.0	22.0
Subtotal - Education	4,293.9	4,294.9	3,947.9	3,953.9

# **Full-Time Equivalent Positions**

	FY 1999	FY 2000	FY 2001 Revised	FY 2002
Public Safety				
Attorney General	220.0	227.0	228.0	228.0
Corrections	1,541.0	1,608.0	1,596.6	1,596.6
Judicial	666.0	682.4	700.0	700.0
Military Staff	97.0	95.0	94.0	94.0
E-911	47.6	47.6	47.6	48.6
Fire Safety Code Board of Appeal and Review	2.0	2.0	2.0	3.0
RI State Fire Marshal	21.0	21.5	21.5	21.5
Commission on Judicial Tenure and Discipline	1.0	1.0	1.0	1.0
Rhode Island Justice Commission	8.0	9.0	9.0	9.0
Municipal Police Training Academy	4.0	4.0	4.0	4.0
State Police	254.0	254.0	266.0	267.0
Office of the Public Defender	75.5	75.5	75.5	78.5
Sheriffs of Several Counties	167.0	167.0	167.0	167.0
Subtotal - Public Safety	3,104.1	3,194.0	3,212.2	3,218.2
Natural Resources				
Environmental Management	549.0	570.5	584.5	584.5
Coastal Resources Management Council	26.0	28.0	28.0	28.0
Water Resources Board	9.0	9.0	9.0	9.0
Subtotal - Natural Resources	584.0	607.5	621.5	621.5
Transportation				
Transportation	864.3	864.3	864.3	864.3
Subtotal - Transportation	864.3	864.3	864.3	864.3
Total	15,986.5	16,072.3	15,756.3	15,782.3
*Higher Education Exempt Sponsored Research	-	-	330.4	330.4
Total	15, <b>986</b> .5	16,072.3	16,086.7	16,112.7
*Higher Education Total with Exempt Positions	3,850.0	3,850.0	3,834.3	3,838.3

## Department of Administration Agency Summary

	FY 2001		FY 2002		
	FTE	Cost	FTE	Cost	
Distribution by Category					
Classified	1,097.5	45,304,133	1,104.5	48,118,990	
Unclassified	39.5	2,064,762	39.5	2,158,211	
Overtime		1,347,908		1,227,013	
Turnover		(998,635)		(2,169,143)	
Cost Allocations to Other Programs		(160,841)		(197,154)	
Cost Allocations from Other Programs		160,841		197,154	
Total Salaries	1,137.0	\$47,718,168	1,144.0	\$49,335,071	
Benefits					
Retirement		4,099,548		3,786,619	
Medical		7,245,685		8,070,172	
Medical Benefits Salary Disbursement		77,406		68,813	
FICA		3,670,798		3,761,770	
Contract Stipends		10,206		8,500	
Holiday Pay		60,241		49,709	
Payroll Accrual		-		226,915	
<b>Total Salaries and Benefits</b>	1,137.0	\$62,882,052	1,144.0	\$65,307,569	
Cost Per FTE Position		55,305		57,087	
Temporary and Seasonal		285,418		279,699	
Statewide Benefit Assessment		1,456,712		1,513,063	
Payroll Costs	1,137.0	\$64,624,182	1,144.0	\$67,100,331	
Purchased Services					
Architect/Engineering Services		112,676		70,000	
Educational/Professional/Art Services		248,986		184,613	
Buildings and Grounds Maintenance		1,118,342		1,153,757	
Security Services		126,544		124,694	
Legal Services		243,231		141,548	

## Department of Administration Agency Summary

	FY	Y 2001	FY 2002		
	FTE	Cost	FTE	Cost	
Management/Audit Services		2,926,779		2,923,857	
Special Clerical Services		75,222		21,612	
Miscellaneous Special Services		2,137,913		1,824,239	
Total		\$6,989,693		\$6,444,320	
<b>Total Personnel</b>	1,137.0	\$71,613,875	1,144.0	\$73,544,651	
Distribution by Source of Funds					
General Revenue	846.9	51,391,469	847.4	52,863,649	
Federal Funds	125.1	8,337,034	125.6	7,857,999	
Restricted Receipts	6.4	277,846	5.0	291,889	
Other Funds	19.6	1,348,401	22.0	1,363,195	
Internal Service Funds	139.0	10,259,125	144.0	11,167,919	
Total: All Funds	1,137.0	\$71,613,875	1,144.0	\$73,544,651	

## **Department of Administration Central Management**

		FY 2001		FY 2002	
	Grade	FTE	Cost	FTE	Cost
Classified					
Executive Director (DOA) Operations	0150 A	1.0	120,780	1.0	126,030
Chief, Business Services - DOA	0141 A	1.0	85,090	1.0	88,801
Administrator, Adjudication	0138 A	1.0	81,078	1.0	84,423
Human Resources Coordinator	0135 A	1.0	64,814	1.0	69,505
Legal Counsel	0132 A	1.0	62,076	1.0	64,829
Supervising Accountant	0131 A	1.0	51,829	1.0	54,127
Programming Services Office	0131 A	1.0	55,812	1.0	59,162
Prin. Human Services Business Officer	0128 A	1.0	51,184	1.0	55,046
Federal Surplus Property Officer	0126 A	1.0	35,361	1.0	38,128
Asst. Chief Employee Relations Officer	0124 A	2.0	85,450	2.0	89,722
Assistant Administrative Officer	0121 A	2.0	76,557	2.0	80,838
Asst. Business Management Officer	0319 A	1.0	30,895	1.0	34,015
Junior Resource Specialist	0119 A	1.0	35,021	1.0	37,249
Property Control and Supply Officer	0317 A	1.0	33,308	1.0	35,786
Chief Clerk	0316 A	1.0	33,240	1.0	34,921
Fiscal Clerk	0314 A	1.0	26,901	1.0	29,758
Senior Reconciliation Clerk	0314 A	1.0	31,181	1.0	32,549
Senior Word Processing Typist	0312 A	1.0	23,497	1.0	24,539
Senior Word Processing Typist	0112 A	1.0	23,961	1.0	25,400
Subtotal		21.0	\$1,008,035	21.0	\$1,064,828
Unclassified					
Director of Administration	0949K	1.0	119,836	1.0	124,959
Supervisor of Fiscal Services	0G34A	1.0	73,563	1.0	76,996
Policy Analyst	0833 A	1.0	55,741	1.0	60,213
Principal Technical Support Analyst	0G29A	1.0	59,097	1.0	61,566
Interagency Liaison Specialist	0826A	1.0	51,643	1.0	53,874
Administrative Assistant/Secretary	0821A	1.0	38,284	1.0	41,272
Senior Administrative Aide	0121A	1.0	25,038	1.0	26,586
Subtotal		7.0	\$423,202	7.0	\$445,466
Overtime			8,121		9,175
Turnover			(21,239)		(37,433)
Cost Allocation from Municipal Affairs			11,313 (1)		9,836 (1)
Cost Allocation to Internal Service Funds			(42,936) (2)		(45,559) (2)
Total Salaries		28.0	\$1,386,496	28.0	\$1,446,313

## Department of Administration Central Management

		FY 2001		FY 2002	
	<u>Grade</u>	FTE	Cost	FTE	Cost
Benefits					
Retirement			121,984		112,529
Medical			168,072		182,264
Medical Benefits Salary Disbursement			1,963		1,814
FICA			102,181		104,957
11011			102,101		101,207
Payroll Accrual			-		6,832
<b>Total Salaries and Benefits</b>		28.0	\$1,780,696	28.0	\$1,854,709
Cost Per FTE Position			63,596		66,240
Statewide Benefit Assessment			43,280		45,126
Payroll Costs		28.0	\$1,823,976	28.0	\$1,899,835
Purchased Services					
Security Services			1,000		500
Legal Services			34,231		20,500
Management/Audit Services			5,000		-
Special Clerical Services			5,500		3,700
Miscellaneous Special Services			195		195
Total			\$45,926		\$24,895
<b>Total Personnel</b>		28.0	\$1,869,902	28.0	\$1,924,730
Distribution by Source of Funds					
General Revenue		25.2	1,698,097	25.2	1,742,259
Federal Funds		2.8	171,805	2.8	182,471
Total: All Funds		28.0	\$1,869,902	28.0	\$1,924,730

### Department of Administration Accounts and Control

		FY 2001		FY 2002	
	<b>Grade</b>	FTE	Cost	FTE	Cost
Controller	0146 A	1.0	104,783	1.0	109,350
Associate Controller	0143 A	1.0	95,333	1.0	99,351
Assistant Director of Special Projects	0141 A	1.0	81,756	1.0	85,286
Supervisor - Financial Reporting	0137 A	1.0	68,594	1.0	71,286
Supervisor Fin Reporting & Fin Mgmt	0135 A	1.0	58,036	1.0	59,217
Investigative Auditor	0133 A	1.0	61,607	1.0	64,262
Supervising Accountant	0831 A	1.0	56,897	1.0	59,356
Chief Preaudit Supervisor	0131 A	1.0	57,781	1.0	60,296
Prin. Accounting Policy & Methods Analyst	0828 A	3.0	121,731	3.0	127,106
Business Management Officer	0B26 A	1.0	47,075	1.0	50,837
Fiscal Management Officer	0826 A	2.0	82,482	2.0	87,332
Asset Protection Officer	0324 A	2.0	72,090	2.0	78,545
Senior Accountant	0323 A	1.0	31,444	1.0	33,731
Supervising Preaudit Clerk	0821 A	2.0	72,597	2.0	76,807
Accountant	0320 A	2.0	56,006	2.0	58,488
Central Payroll Office Preaudit Clerk	0317 A	5.0	156,020	5.0	171,398
Central A/P Office Preaudit Clerk	0317 A	8.0	249,708	8.0	266,740
Schedule and Recording Clerk	0312 A	3.0	90,821	3.0	94,790
Word Processing Typist	0312 A	1.0	23,077	1.0	24,433
Senior Clerk	0308 A	1.5	38,106	1.5	39,614
Subtotal		39.5	\$1,625,944	39.5	\$1,718,225
Overtime			37,555		25,000
Turnover			(25,189)		(51,634)
<b>Total Salaries</b>		39.5	\$1,638,310	39.5	\$1,691,591
Benefits					
Retirement			141,672		130,494
Medical			249,934		285,377
Medical Benefits Salary Disbursement			2,080		1,717
FICA			122,996		126,756
Payroll Accrual			-		7,677
<b>Total Salaries and Benefits</b>		39.5	\$2,154,992	39.5	\$2,243,612

### Department of Administration Accounts and Control

		FY 2001		FY 2002	
	<b>Grade</b>	FTE	Cost	FTE	Cost
Cost Per FTE Position			54,557		56,800
Statewide Benefit Assessment			50,265		52,331
Payroll Costs		39.5	\$2,205,257	39.5	\$2,295,943
Purchased Services					
Legal Services			10,000		10,000
Management/Audit Services			252,500		910,560 <sup>(3)</sup>
Total			\$262,500		\$920,560
<b>Total Personnel</b>		39.5	\$2,467,757	39.5	\$3,216,503
Distribution by Source of Funds					
General Revenue		39.5	2,467,757	39.5	3,216,503
Total: All Funds		39.5	\$2,467,757	39.5	\$3,216,503

# Department of Administration Budgeting

		FY 2001		F	Y 2002
	<u>Grade</u>	FTE	Cost	FTE	Cost
Executive Director/Budget Officer	0150 A	1.0	120,680	1.0	125,932
Deputy Budget Officer	0144 A	1.0	95,003	1.0	99,371
Chief, Strategic Planning	0143 A	1.0	84,856	1.0	88,584
Chief Budget Analyst	0141 A	1.0	86,557	1.0	91,104
Supervising Budget Analyst	0139 A	2.0	145,764	2.0	152,155
Principal Budget Analyst	0837 A	1.0	54,744	1.0	57,171
Senior Budget Analyst	0834 A	4.0	239,088	4.0	252,232
Tech Support Specialist II (Unix/Network)	0132 A	1.0	56,414	1.0	59,782
Budget Analyst II	0831 A	5.0	246,588	5.0	263,612
Budget Analyst I	0828 A	4.0	164,050	4.0	176,681
Chief Implementation Aide	0128 A	1.0	47,063	1.0	50,767
Implementation Aide	0122 A	1.0	35,877	1.0	37,420
Data Control Clerk	0115 A	1.0	30,682	1.0	31,983
Senior Word Processing Typist	0312 A	2.0	47,423	2.0	50,402
Subtotal		26.0	\$1,454,789	26.0	\$1,537,196
Unclassified					
Principal Accountant	0126A	1.0	54,077	1.0	56,449
Overtime			5,075		-
Turnover			(53,259)		(149,026)
<b>Total Salaries</b>		27.0	\$1,460,682	27.0	\$1,444,619
Benefits					
Retirement			128,825		113,115
Medical			158,970		171,483
Medical Benefits Salary Disbursement			897		789
FICA			107,553		105,706
Holiday Pay			1,015		-
Payroll Accrual			-		6,847
<b>Total Salaries and Benefits</b>		27.0	\$1,857,942	27.0	\$1,842,559

# Department of Administration Budgeting

		FY 2001		F	Y 2002	
	<u>Grade</u>	FTE	Cost	FTE	Cost	-
Cost Per FTE Position			68,813		68,243	
Statewide Benefit Assessment			45,706		45,368	
Payroll Costs		27.0	\$1,903,648	27.0	\$1,887,927	
Purchased Services						
Management/Audit Services			22,000	(4)	22,000	(4)
Miscellaneous Special Services			243		270	
Total			\$22,243		\$22,270	
<b>Total Personnel</b>		27.0	\$1,925,891	27.0	\$1,910,197	
<b>Distribution by Source of Funds</b> General Revenue		27.0	1,925,891	27.0	1,910,197	
Total: All Funds		27.0	\$1,925,891	27.0	\$1,910,197	

# Department of Administration Municipal Affairs

		FY 2001		FY 2	
	<b>Grade</b>	FTE	Cost	FTE	Cost
Chief of Municipal Affairs	0138 A	1.0	71,242	1.0	74,368
Supervisor Local Government Asst. Sect	0831 A	1.0	59,600	1.0	62,088
Supervisor of Tax Equalization	0831 A	1.0	54,665	1.0	56,950
State Aide Spec Municipal Affairs	0830 A	1.0	54,813	1.0	57,586
State Aide Spec Municipal Affairs	0330 A	1.0	56,121	1.0	58,485
Principal Program Anaylst	0328 A	3.0	144,861	3.0	152,654
Supervisor of Billing & Accounts Rec	0327 A	1.0	45,932	1.0	49,179
Real Estate Appraisal I	0327 A	1.0	48,400	1.0	51,069
Sr. Housing Specialist	0326 A	1.0	33,714	1.0	35,209
Sr. Appraiser, Real & Personal Property	0325 A	5.0	202,629	5.0	215,044
Sr. Community Assistant Specialist	0323 A	1.0	40,159	1.0	42,167
Community Assistant Specialist	0319 A	1.0	34,658	1.0	37,993
Mgmt & Methods Analyst Trainee	0316 A	1.0	29,209	1.0	30,493
Data Control Clerk	0315 A	1.0	29,581	1.0	31,618
Sr. Word Processing Typist	0312 A	1.0	27,252	1.0	29,510
Sr. Word Processing Typist	0112 A	1.0	23,497	1.0	24,539
Subtotal		22.0	\$956,333	22.0	\$1,008,952
Unclassified					
Principal Tech Support Analyst	0829 A	1.0	57,464	1.0	59,984
Sr. Planning & Program Development Spec	0G24 A	1.0	50,187	1.0	52,389
Subtotal		2.0	\$107,651	2.0	\$112,373
Turnover			(23,156)		(41,048)
Cost Allocation to Central Management			(11,313) <sup>(1)</sup>		(9,836)
Cost Anocation to Central Management			(11,515)		(7,050)
<b>Total Salaries</b>		24.0	\$1,029,515	24.0	\$1,070,441
Benefits					
Retirement			91,111		83,816
Medical			139,377		158,751
Medical Benefits Salary Disbursement			1,456		1,271
FICA			78,758		81,889
Payroll Accrual			-		5,061
<b>Total Salaries and Benefits</b>		24.0	1,340,217	24.0	1,401,229

# Department of Administration Municipal Affairs

		FY 2001		F	'Y 2002
	Grade	FTE	Cost	FTE	Cost
Cost Per FTE Position			55,842		58,385
Statewide Benefit Assessment			32,328		33,612
Payroll Costs		24.0	\$1,372,545	24.0	\$1,434,841
Purchased Services Management/Audit Services Total			50,000 <b>\$50,000</b>	(5)	10,000 <b>\$10,000</b>
<b>Total Personnel</b>		24.0	\$1,422,545	24.0	\$1,444,841
Distribution by Source of Funds					
General Revenue		18.0	1,140,250	18.0	1,125,531
Federal Funds		6.0	282,295	6.0	319,310
Total: All Funds		24.0	\$1,422,545	24.0	\$1,444,841

## Department of Administration Purchasing

		FY 2001		F	Y 2002
	Grade	FTE	Cost	FTE	Cost
Associate Director/Purchasing Agent	0147 A	1.0	99,224	1.0	103,584
Assistant Director Special Projects	0141 A	1.0	86,314	1.0	90,006
Administrator, Purchasing Systems	0139 A	2.0	137,037	2.0	143,832
Chief Buyer	0132 A	1.0	60,563	1.0	63,168
Senior Buyer	0829 A	2.0	104,821	2.0	109,248
Chief Implementation Aide	0128 A	1.0	47,232	1.0	51,222
Systems Operator/Trainer (VIP)	0328 A	1.0	38,356	1.0	39,360
Buyer II	0327 A	5.0	207,641	5.0	219,149
Assistant Administrative Officer	0121 A	1.0	30,750	1.0	32,114
Principal Purchasing Technician	0119 A	4.0	124,105	4.0	130,795
Standards Technician	0318 A	1.0	35,282	1.0	36,793
Information Technician I	0316 A	2.0	57,118	2.0	59,651
Data Control Clerk	0315 A	1.0	24,973	1.0	26,080
Principal Preaudit Clerk	0314 A	1.0	30,648	1.0	32,006
Scheduling & Recording Clerk	0312 A	1.0	30,826	1.0	32,156
Sr. Word Processint Typist	0312 A	9.0	241,910	9.0	251,905
Sr. Clerk Typist	0309 A	2.0	46,715	2.0	49,496
Subtotal		36.0	\$1,403,515	36.0	\$1,470,565
Overtime			9,135		6,500
Turnover			(83,051)		(59,865)
<b>Total Salaries</b>		36.0	\$1,329,599	36.0	\$1,417,200
Benefits			116 100		110 459
Retirement			116,188		110,458
Medical			231,367		264,324
Medical Salary Benefits Disbursement			2,990		2,990
FICA			100,305		105,693
Payroll Accrual			-		6,628
<b>Total Salaries and Benefits</b>		36.0	\$1,780,449	36.0	\$1,907,293
Cost Per FTE Position			49,457		52,980

## Department of Administration Purchasing

		FY 2001		_	F	TY 2002	
	<u>Grade</u>	FTE	Cost	_	FTE	Cost	
Statewide Benefit Assessment			41,226			45,798	
Payroll Costs		36.0	\$1,821,675		36.0	\$1,953,091	
Purchased Services							
Miscellaneous Special Services			222,350	(6)		36,336	
Total			\$222,350			\$36,336	
<b>Total Personnel</b>		36.0	\$2,044,025		36.0	\$1,989,427	
Distribution by Source of Funds							
General Revenue		36.0	2,044,025		36.0	1,989,427	
Total: All Funds		36.0	\$2,044,025		36.0	\$1,989,427	

# Department of Administration Auditing

		FY 2001		FY 2002	
	<b>Grade</b>	FTE	Cost	FTE	Cost
Chief	0142 A	1.0	89,591	1.0	93,464
Internal Audit Manager	0136 A	4.0	278,320	4.0	291,697
Supervising Field Auditors	0331 A	4.0	200,312	4.0	209,019
Principal Auditors	0328 A	5.0	230,128	5.0	240,206
Senior Auditors	0325 A	7.0	281,024	7.0	298,386
Auditors	0B22 A	1.0	31,480	1.0	32,876
Assistant Business Management Officer	0319 A	1.0	37,094	1.0	38,683
Senior Word Processing Typist	0312 A	1.0	26,764	1.0	29,162
Subtotal		24.0	\$1,174,713	24.0	\$1,233,493
Turnover			(96,709)		(134,096)
<b>Total Salaries</b>		24.0	\$1,078,004	24.0	\$1,099,397
Benefits					
Retirement			95,400		86,083
Medical			123,681		141,859
Medical Benefits Salary Disbursement			390		294
FICA			81,960		83,418
Payroll Accrual			-		5,106
Total Salaries and Benefits		24.0	\$1,379,435	24.0	\$1,416,157
Cost Per FTE Position			57,476		59,007
Statewide Benefit Assessment			33,849		34,521
Payroll Costs		24.0	\$1,413,284	24.0	\$1,450,678
Purchased Services					
Miscellaneous Special Services			375		375
Total			\$375		\$375
<b>Total Personnel</b>		24.0	\$1,413,659	24.0	\$1,451,053

# Department of Administration Auditing

		FY 2001		F	Y 2002
	<u>Grade</u>	FTE	Cost	FTE	Cost
<b>Distribution by Source of Funds</b> General Revenue		24.0	1,413,659	24.0	1,451,053
Total: All Funds		24.0	\$1,413,659	24.0	\$1,451,053

### Department of Administration Human Resources

		FY 2001		FY	2002
	<b>Grade</b>	FTE	Cost	FTE	Cost
Classified					
Personnel Administrator	0146 A	1.0	102,860	1.0	107,205
Labor Relations Administrator	0146 A	1.0	104,321	1.0	108,770
Chief, Legal Counsel - St. Labor Relations	0142 A	1.0	89,887	1.0	93,649
Chief, Merit Selection and Classification	0141 A	1.0	85,907	1.0	89,604
Deputy Labor Relations Administrator	0140 A	1.0	80,559	1.0	84,009
Admin., State Equal Opportunity Program	0139 A	1.0	78,169	1.0	81,523
Human Resources Program Administrator	0139 A	1.0	77,472	1.0	80,835
Chief of Employee Benefits	0139 A	1.0	78,232	1.0	81,584
Coordinator of Training	0138 A	1.0	75,088	1.0	78,933
Senior Labor Relations Hearing Officer	0137 A	1.0	72,497	1.0	75,639
Assistant Administrator Arbitration	0137 A	1.0	72,356	1.0	76,337
Supervisor Classification & Organ. Analyst	0136 A	1.0	69,930	1.0	72,965
Asst Administrator MBE-Compliance	0134 A	1.0	59,131	1.0	61,729
Senior Legal Counsel	0134 A	1.0	62,543	1.0	67,599
Supervising Personnel Analyst	0133 A	2.0	125,390	2.0	130,818
Programming Services Officer	0131 A	2.0	107,143	2.0	113,770
Supervisor, Comm. Development & Trng	0331 A	1.0	57,170	1.0	59,642
Network Technology Specialist	0131 A	0.5	20,324	0.5	21,247
Principal Personnel Analyst	0330 A	1.0	55,186	1.0	57,562
Principal Systems Analyst	0B29 A	2.0	112,948	2.0	117,777
Principal Equal Opportunity Officer	0329 A	1.0	52,427	1.0	54,666
Supervisor, Personnel Support Services	0328 A	2.0	98,381	2.0	105,022
Business Management Officer	0B26 A	1.0	46,601	1.0	50,606
Classification & Organizational Analyst	0126 A	3.0	140,817	3.0	147,748
Senior Personnel Analyst	0326 A	4.0	190,212	4.0	198,358
Senior Equal Opportunity Officer	0326 A	2.0	92,462	2.0	96,971
Sr. Community Development Training Spec	0326 A	1.0	33,714	1.0	35,209
Recruitment Officer	0324 A	1.0	39,792	1.0	41,831
Assistant Personnel Psychologist	0123 A	2.0	75,184	2.0	79,766
Contract Compliance Officer	0323 A	2.0	66,015	2.0	72,852
Data Entry Unit Supervisor	0B21 A	1.0	43,081	1.0	44,901
Assistant Administrative Officer	0121 A	2.0	74,425	2.0	79,010
Assistant Administrative Officer	0321 A	1.0	37,392	1.0	40,386
Jr. Elec Computer Programmer	0320 A	1.0	37,212	1.0	38,776
Legal Assistant	0119 A	2.0	59,555	2.0	64,148
Research Technician	0119 A	1.0	32,681	1.0	35,360

### Department of Administration Human Resources

		FY 2001		F	Y 2002	
	<b>Grade</b>	FTE	Cost	FTE	Cost	
Junior Resource Specialist	0119 A	2.0	68,482	2.0	72,368	
Employee Benefits Aide	0319 A	2.0	72,125	2.0	75,430	
Personnel Aide	0119 A	1.0	35,380	1.0	36,905	
Personnel Aide	0319 A	7.0	254,532	7.0	266,684	
Storekeeper	0315 A	1.0	31,251	1.0	32,621	
Personnel Support Services Assistant	0315 A	5.0	154,491	5.0	165,144	
Sr. Word Processing Typist	0312 A	1.0	23,872	1.0	25,339	
Data Entry Operator	0310 A	1.0	28,898	1.0	30,145	
Senior Clerk Typist	0309 A	1.0	28,660	1.0	29,916	
Human Resources Development Coordinator	0135 A	-	-	1.0	48,478 (	(23)
Programming Services Officer	0131 A	-	-	1.0	37,324 (	(23)
Subtotal		70.5	3,404,755	72.5	3,667,161	
Unclassified						
Intra-Agency Liaison Specialist	0826 A	1.0	51,072	1.0	53,311	
Overtime			340		-	
Turnover			(7,519)		(87,413)	
<b>Total Salaries</b>		71.5	\$3,448,648	73.5	\$3,633,059	
Benefits						
Retirement			308,271		285,192	
Medical			504,815		572,868	
Medical Benefits Salary Disbursement			5,200		4,280	
FICA			262,941		272,553	
Payroll Accrual			-		17,025	
<b>Total Salaries and Benefits</b>		71.5	\$4,529,875	73.5	\$4,784,977	
Cost Per FTE Position			63,355		65,102	
Temporary and Seasonal			18,270	(7)	10,400	
Statewide Benefit Assessment			109,376		114,078	
Payroll Costs		71.5	\$4,657,521	73.5	\$4,909,455	

### Department of Administration Human Resources

			Y 2001	F	Y 2002
	<u>Grade</u>	FTE	Cost	FTE	Cost
Purchased Services					
Educational/Professional/Art Services			120,000	3)	56,000
Legal Services			150,000 (	<b>)</b> )	82,750
Management/Audit Services			111,750 (10	))	65,000
Special Clerical Services			7,690		5,112
Miscellaneous Special Services			42,996 (1.	!)	5,000
Total			\$432,436		\$213,862
<b>Total Personnel</b>		71.5	\$5,089,957	73.5	\$5,123,317
Distribution by Source of Funds		<b>71</b> 5	5 000 057	70 5	5 100 015
General Revenue		71.5	5,089,957	73.5	5,123,317
Total: All Funds		71.5	\$5,089,957	73.5	\$5,123,317

## Department of Administration Personnel Appeal Board

		FY	Z <b>2001</b>	FY 2002		
	<b>Grade</b>	FTE	Cost	FTE	Cost	
<b>Unclassified</b> Office Manager	0824 A	1.0	40,886	1.0	42,999	
Unclassified Limited						
Members, Personnel Appeal Board	0541 F	-	36,540	-	36,000	
<b>Total Salaries</b>		1.0	\$77,426	1.0	\$78,999	
Benefits						
Retirement			3,618		5,876	
Medical			8,074		8,961	
FICA			5,924		6,043	
Payroll Accrual			-		206	
<b>Total Salaries and Benefits</b>		1.0	\$95,042	1.0	\$100,085	
Cost Per FTE Position			59,042		64,085	
Statewide Benefit Assessment			1,284		1,350	
Payroll Costs		1.0	\$96,326	1.0	\$101,435	
Purchased Services						
Legal Services			31,000		25,298	
Total			\$31,000		\$25,298	
<b>Total Personnel</b>		1.0	\$127,326	1.0	\$126,733	
Distribution by Source of Funds						
General Revenue		1.0	127,326	1.0	126,733	
<b>Total: All Funds</b>		1.0	\$127,326	1.0	\$126,733	

$ \begin{array}{ c c c c c c c c c c c c c c c c c c c$			FY 2001		FY 2002	
Motor Vehicle Administrator 0143A 1.0 75,871 1.0 79,235   Assistant Tax Administrator 0142A 1.0 86,812 1.0 90,619   Chief of Examinations 0140A 1.0 82,099 1.0 85,624   Administrator (DHS) Collections 0A39A 1.0 87,621 1.0 91,294   Asst. Mtr Vehicle Admin Cust Ser 0139A 1.0 78,908 1.0 82,250   Asst. Mtr Vehicle Admin Safety & Reg 0139A 1.0 70,226 1.0 73,116   Chief of Legal Officer 0139A 1.0 74,811 1.0 78,606   Chief, Tax Processing Section 0138A 1.0 75,166 1.0 78,412   Chief, Edrorement and Inspection DOT 0137A 1.0 52,817 1.0 55,158   Chief Revenue Agent 0136A 8.0 552,116 8.0 581,758   Chief, Estate and Gift 0136A 1.0 67,155 1.0 70,085   Senior Legal Counsel 0132A 1.0		<b>Grade</b>	FTE	Cost	FTE	Cost
Assistant Tax Administrator0142A1.086,8121.090,619Chief of Examinations0140A1.082,0991.085,624Administrator (DHS) Collections0A39A1.087,6211.091,294Asst. Mtr Vehicle Admin Cust Ser0139A1.079,6281.082,250Asst. Mtr Vehicle Admin Safety & Reg0139A1.070,2261.073,116Chief, Legal Services0139A1.074,8111.078,606Chief, Lagal Officer0138A1.075,3741.078,618Chief, Enforcement and Inspection DOT0137A1.052,8171.078,618Chief, Enforcement and Inspection DOT0136A8.0552,1168.0581,758Chief, Revenue Agent0136A1.067,1551.070,085Senior Legal Counsel0132A1.067,1551.070,085Senior Legal Counsel0132A1.067,6791.070,461Principal Revenue Agent0831A1.30724,75113.0757,404Revenue Research Analyst II/Economist0131A1.058,2881.060,795Tax Coordinator0131A1.058,2881.060,795Management Assistance Supervisor0131A1.058,2140577,188Chief Human Services Officer0A28A2.0113,6492.0121,031Supervisor, Family Support & Dom Rel U0A29A4.5246,2784.5264	Executive Director/Tax Administrator	0150A	1.0	121,888	1.0	127,122
Chief of Examinations 0140A 1.0 82,099 1.0 85,624   Administrator (DHS) Collections 0A39A 1.0 87,621 1.0 91,294   Asst. Mtr Vehicle Admin Safety & Reg 0139A 1.0 78,908 1.0 82,250   Asst. Mtr Vehicle Admin Safety & Reg 0139A 1.0 70,226 1.0 82,259   Chief of Legal Services 0139A 1.0 70,226 1.0 73,116   Chief, Legal Officer 0138A 1.0 75,166 1.0 78,618   Chief, Enforcement and Inspection DOT 0137A 1.0 52,817 1.0 78,618   Chief, Estate and Gift 0136A 8.0 552,116 8.0 581,758   Chief, MV Safety & Emissions Control 0135A 1.0 67,155 1.0 70,085   Senior Legal Counsel 0132A 1.0 545,260 10.5 577,188   Cord, Motor Carrier & School Bus Safety 0132A 1.0 52,371 0.5 26,945   Tax Coordinator 0131A	Motor Vehicle Administrator	0143A	1.0	75,871	1.0	79,235
Administrator (DHS) Collections0A39A1.087,6211.091,294Asst. Mtr Vehicle Admin Cust Ser0139A1.078,9081.082,250Asst. Mtr Vehicle Admin Safety & Reg0139A1.079,6281.082,959Chief of Legal Services0139A1.070,2261.073,116Chief, Legal Officer0139A1.074,8111.078,606Chief, Compliance and Collections0138A1.075,1661.078,412Chief, Compliance and Collections0137A1.052,8171.055,158Chief, Extate and Gift0136A1.070,0261.073,059Chief, MV Safety & Emissions Control0135A1.067,1551.070,085Senior Legal Counsel0132A1.067,6791.066,968Legal Counsel0132A1.067,6791.070,461Principal Revenue Agent0831A13.0724,75113.0757,404Revenue Research Analyst Il/Economist0131A1.053,1431.060,795Management Assistance Supervisor0131A1.053,1431.058,734Principal HS Policy and Systems Spec.0A30A2.0113,6420121,031Supervisor, Family Support & Dom Rel U0A28A1.055,7041.058,118Senior Revenue Agent0328A2.094,1442.098,318Senior Legal Counsel031A1.053,1431.0<	Assistant Tax Administrator	0142A	1.0	86,812	1.0	90,619
Asst. Mtr Vehicle Admin Cust Ser0139A1.078,9081.082,250Asst. Mtr Vehicle Admin Safety & Reg0139A1.079,6281.082,959Chief of Legal Services0139A1.070,2261.073,116Chief, Legal Officer0139A1.074,8111.078,606Chief, Tax Processing Section0138A1.075,1661.078,412Chief, Compliance and Collections0138A1.075,3741.078,618Chief, Enforcement and Inspection DOT0137A1.052,8171.055,158Chief Revenue Agent0136A8.0552,1168.0581,758Chief, State and Gift0136A1.070,0261.070,085Senior Legal Counsel0134A2.0118,7502.0123,963Coord. Motor Carrier & School Bus Safety0133A1.063,2041.066,968Legal Counsel0132A10.5545,26010.5577,188Chief Human Services Policy Systems0A32A1.067,6791.070,461Principal Revenue Agent0131A0.525,3710.526,945Tax Coordinator0131A1.058,2881.060,795Management Assistance Supervisor0131A1.058,2881.060,795Management Assistance Supervisor0131A1.053,1431.058,734Principal HS Policy and Systems Spec.0A30A2.0113,6492.0	Chief of Examinations	0140A	1.0	82,099	1.0	85,624
Asst. Mtr Vehicle Admin Safety & Reg0139A1.079,6281.082,959Chief of Legal Services0139A1.070,2261.073,116Chief, Legal Officer0139A1.074,8111.078,606Chief, Tax Processing Section0138A1.075,1661.078,412Chief, Compliance and Collections0137A1.052,8171.078,618Chief, Enforcement and Inspection DOT0137A1.052,8171.055,158Chief Revenue Agent0136A8.0552,1168.0581,758Chief, State and Gift0136A1.070,0261.070,085Senior Legal Counsel0134A2.0118,7502.0123,963Coord. Motor Carrier & School Bus Safety0133A1.063,2041.066,968Legal Counsel0132A10.5545,26010.5577,188Chief Human Services Policy Systems0A32A1.067,6791.070,461Principal Revenue Agent0831A1.30724,75113.0757,404Revenue Research Analyst II/Economist0131A1.058,2881.060,795Management Assistance Supervisor0131A1.055,7041.058,118Senior Legal Counsel0.32A1.055,7041.058,118Supervisor, Family Support & Dom Rel U0A29A4.5246,2784.5264,380Asst. Coordinator0.131A1.055,7041.0 <t< td=""><td>Administrator (DHS) Collections</td><td>0A39A</td><td>1.0</td><td>87,621</td><td>1.0</td><td>91,294</td></t<>	Administrator (DHS) Collections	0A39A	1.0	87,621	1.0	91,294
Chief of Legal Services0139A1.070,2261.073,116Chief, Legal Officer0139A1.074,8111.078,606Chief, Tax Processing Section0138A1.075,1661.078,412Chief, Compliance and Collections0138A1.075,3741.078,618Chief, Enforcement and Inspection DOT0137A1.052,8171.055,158Chief Revenue Agent0136A8.0552,1168.0581,758Chief, State and Gift0136A1.070,0261.073,059Chief, MV Safety & Emissions Control0135A1.067,1551.070,085Senior Legal Counsel0134A2.0118,7502.0123,963Coord. Motor Carrier & School Bus Safety0133A1.063,2041.066,968Legal Counsel0132A10.5545,26010.5577,188Chief Human Services Policy Systems0A32A1.067,6791.070,461Principal Revenue Agent0831A13.0724,75113.0757,404Revenue Research Analyst II/Economist0131A1.053,1431.058,734Principal HS Policy and Systems Spec.0A30A2.0113,6492.0121,031Supervisor, Family Support & Dom Rel U0A29A4.5246,2784.5264,380Asst. Coordinator, Unemploy Insur Prog0129A4.0200,6284.0213,320Principal HS Buisness Officer0A28A <td< td=""><td>Asst. Mtr Vehicle Admin Cust Ser</td><td>0139A</td><td>1.0</td><td>78,908</td><td>1.0</td><td>82,250</td></td<>	Asst. Mtr Vehicle Admin Cust Ser	0139A	1.0	78,908	1.0	82,250
Chief, LegaOfficer0139A1.074,8111.078,606Chief, Tax Processing Section0138A1.075,1661.078,412Chief, Compliance and Collections0138A1.075,3741.078,618Chief, Enforcement and Inspection DOT0137A1.052,8171.055,158Chief Revenue Agent0136A8.0552,1168.0581,758Chief, Estate and Gift0135A1.070,0261.073,059Chief, WV Safety & Emissions Control0135A1.067,1551.070,085Senior Legal Counsel0134A2.0118,7502.0123,963Coord. Motor Carrier & School Bus Safety0133A1.063,2041.066,968Legal Counsel0132A10.5545,26010.5577,188Chief Human Services Policy Systems0A32A1.067,6791.070,461Principal Revenue Agent0831A13.0724,75113.0757,404Revenue Research Analyst II/Economist0131A1.058,2881.060,795Management Assistance Supervisor0131A1.053,1431.058,734Principal HS Policy and Systems Spec.0A30A2.0113,6492.0121,031Supervisor, Family Support & Dom Rel U0A29A4.5246,2784.5264,380Asst. Coordinator, Unemploy Insur Prog0129A4.0200,6284.0213,320Principal HS Business Officer	Asst. Mtr Vehicle Admin Safety & Reg	0139A	1.0	79,628	1.0	82,959
Chief, Tax Processing Section0138A1.075,1661.078,412Chief, Compliance and Collections0138A1.075,3741.078,618Chief, Enforcement and Inspection DOT0137A1.052,8171.055,158Chief Revenue Agent0136A8.0552,1168.0581,758Chief, Estate and Gift0136A1.070,0261.073,059Chief, W Safety & Emissions Control0135A1.067,1551.070,085Senior Legal Counsel0134A2.0118,7502.0123,963Coord. Motor Carrier & School Bus Safety0132A1.063,2041.066,968Legal Counsel0132A10.5545,26010.5577,188Chief Human Services Policy Systems0A32A1.067,7971.070,461Principal Revenue Agent0831A13.0724,75113.0757,404Revenue Research Analyst II/Economist0131A1.058,2881.060,795Management Assistance Supervisor0131A1.058,2881.060,795Management Assistance Supervisor0131A1.055,7041.826,4380Asst. Coordinator0.314A1.055,7041.058,118Senior Family Support & Dom Rel U0A29A4.5246,2784.5264,380Asst. Coordinator, Unemploy Insur Prog0129A4.0200,6284.0213,320Principal HS Business Officer0A28A2.0	Chief of Legal Services	0139A	1.0	70,226	1.0	73,116
Chief, Compliance and Collections0138A1.075,3741.078,618Chief, Enforcement and Inspection DOT0137A1.052,8171.055,158Chief Revenue Agent0136A8.0552,1168.0581,758Chief, Estate and Gift0136A1.070,0261.073,059Chief, MV Safety & Emissions Control0135A1.067,1551.070,085Senior Legal Counsel0134A2.0118,7502.0123,963Coord. Motor Carrier & School Bus Safety0133A1.063,2041.066,668Legal Counsel0132A10.5545,26010.5577,188Chief Human Services Policy Systems0A32A1.067,6791.070,461Principal Revenue Agent0831A13.0724,75113.0757,404Revenue Research Analyst II/Economist0131A0.525,3710.526,945Tax Coordinator0131A1.058,2881.060,795Management Assistance Supervisor0131A1.058,2881.060,795Management Assistance Supervisor0131A1.058,7442.0121,031Supervisor, Family Support & Dom Rel U0A29A4.5246,2784.5264,380Asst. Coordinator, Unemploy Insur Prog0129A4.0200,6284.0213,320Principal HS Business Officer0A28A2.094,1442.098,318Senior Revenue Agent0328A2.0<	Chief, Legal Officer	0139A	1.0	74,811	1.0	78,606
Chief, Enforcement and Inspection DOT0137A1.052,8171.055,158Chief Revenue Agent0136A8.0552,1168.0581,758Chief, Estate and Gift0136A1.070,0261.073,059Chief, MV Safety & Emissions Control0135A1.067,1551.070,085Senior Legal Counsel0134A2.0118,7502.0123,963Coord. Motor Carrier & School Bus Safety0132A1.063,2041.066,968Legal Counsel0132A10.5545,26010.5577,188Chief Human Services Policy Systems0A32A1.067,6791.070,461Principal Revenue Agent0831A13.0724,75113.0757,404Revenue Research Analyst II/Economist0131A1.058,2881.060,795Management Assistance Supervisor0131A1.053,1431.058,734Principal HS Policy and Systems Spec.0A30A2.0113,6492.0121,031Supervisor, Family Support & Dom Rel U0A29A4.5246,2784.5264,380Asst. Coordinator, Unemploy Insur Prog0129A4.0200,6284.0213,320Principal HS Business Officer0A28A2.094,1442.098,318Senior Revenue Agent0328A2.084,4852.094,272Programmer/Analyst I COBOL/CICS0328A2.084,4852.094,272Programmer/Analyst UNIX/SQL0328A </td <td>Chief, Tax Processing Section</td> <td>0138A</td> <td>1.0</td> <td>75,166</td> <td>1.0</td> <td>78,412</td>	Chief, Tax Processing Section	0138A	1.0	75,166	1.0	78,412
Chief Revenue Agent0136A8.0552,1168.0581,758Chief, Estate and Gift0136A1.070,0261.073,059Chief, MV Safety & Emissions Control0135A1.067,1551.070,085Senior Legal Counsel0134A2.0118,7502.0123,963Coord. Motor Carrier & School Bus Safety0133A1.063,2041.066,968Legal Counsel0132A10.5545,26010.5577,188Chief Human Services Policy Systems0A32A1.067,6791.070,461Principal Revenue Agent0831A13.0724,75113.0757,404Revenue Research Analyst II/Economist0131A1.058,2881.060,795Management Assistance Supervisor0131A1.053,1431.058,734Principal HS Policy and Systems Spec.0A30A2.0113,6492.0121,031Supervisor, Family Support & Dom Rel U0A29A4.5246,2784.5264,380Asst. Coordinator, Unemploy Insur Prog0129A4.0200,6284.0213,320Principal HS Business Officer0A28A2.094,1442.098,318Senior Revenue Agent0328A29.01,415,83429.01,488,142Programmer/Analyst IOCBOL/CICS0328A1.037,4881.039,150Revenue Analyst0328A1.049,4931.051,602Chief, MV Title Cert0328A1.049,	Chief, Compliance and Collections	0138A	1.0	75,374	1.0	78,618
Chief, Estate and Gift0136A1.070,0261.073,059Chief, MV Safety & Emissions Control0135A1.067,1551.070,085Senior Legal Counsel0134A2.0118,7502.0123,963Coord. Motor Carrier & School Bus Safety0133A1.063,2041.066,968Legal Counsel0132A10.5545,26010.5577,188Chief Human Services Policy Systems0A32A1.067,6791.070,461Principal Revenue Agent0831A13.0724,75113.0757,404Revenue Research Analyst II/Economist0131A0.525,3710.526,945Tax Coordinator0131A1.058,2881.060,795Management Assistance Supervisor0131A1.053,1431.058,734Principal HS Policy and Systems Spec.0A30A2.0113,6492.0121,031Supervisor, Family Support & Dom Rel U0A29A4.5246,2784.5264,380Asst. Coordinator, Unemploy Insur Prog0129A4.0200,6284.0213,320Principal HS Business Officer0A28A2.094,1442.098,318Senior Revenue Agent0328A29.01,415,83429.01,488,142Programmer/Analyst I COBOL/CICS0328A2.084,4852.094,272Programmer/Analyst UNIX/SQL0328A1.047,6531.051,781Chief, MV Fleet Registration Program0128A<	Chief, Enforcement and Inspection DOT	0137A	1.0	52,817	1.0	55,158
Chief, MV Safety & Emissions Control0135A1.067,1551.070,085Senior Legal Counsel0134A2.0118,7502.0123,963Coord. Motor Carrier & School Bus Safety0133A1.063,2041.066,968Legal Counsel0132A10.5545,26010.5577,188Chief Human Services Policy Systems0A32A1.067,6791.070,461Principal Revenue Agent0831A13.0724,75113.0757,404Revenue Research Analyst II/Economist0131A0.525,3710.526,945Tax Coordinator0131A1.058,2881.060,795Management Assistance Supervisor0131A1.053,1431.058,734Principal HS Policy and Systems Spec.0A30A2.0113,6492.0121,031Supervisor, Family Support & Dom Rel U0A29A4.5246,2784.5264,380Asst. Coordinator, Unemploy Insur Prog0129A4.0200,6284.0213,320Principal HS Business Officer0A28A2.094,1442.098,318Senior Revenue Agent0328A2.01,415,83429.01,488,142Programmer/Analyst I COBOL/CICS0328A2.088,4852.094,272Programmer/Analyst UNIX/SQL0328A1.047,6531.051,781Chief, MV Title Cert0328A1.047,6531.051,781Chief, MV Fleet Registration Program0128A <td>Chief Revenue Agent</td> <td>0136A</td> <td>8.0</td> <td>552,116</td> <td>8.0</td> <td>581,758</td>	Chief Revenue Agent	0136A	8.0	552,116	8.0	581,758
Senior Legal Counsel0134A2.0118,7502.0123,963Coord. Motor Carrier & School Bus Safety0133A1.063,2041.066,968Legal Counsel0132A10.5545,26010.5577,188Chief Human Services Policy Systems0A32A1.067,6791.070,461Principal Revenue Agent0831A13.0724,75113.0757,404Revenue Research Analyst II/Economist0131A0.525,3710.526,945Tax Coordinator0131A1.058,2881.060,795Management Assistance Supervisor0131A1.053,1431.058,734Principal HS Policy and Systems Spec.0A30A2.0113,6492.0121,031Supervisor, Family Support & Dom Rel U0A29A4.5246,2784.5264,380Asst. Coordinator, Unemploy Insur Prog0129A4.0200,6284.0213,320Principal HS Business Officer0A28A1.055,7041.058,118Senior Revenue Agent0328A2.094,1442.098,318Senior Revenue Agent0328A2.088,4852.094,272Programmer/Analyst I COBOL/CICS0328A1.037,4881.039,150Revenue Analyst0328A1.047,6531.051,781Chief, MV Title Cert0328A1.047,6531.051,781Chief, MV Fleet Registration Program0128A1.041,4291.0	Chief, Estate and Gift	0136A	1.0	70,026	1.0	73,059
Coord. Motor Carrier & School Bus Safety0133A1.063,2041.066,968Legal Counsel0132A10.5545,26010.5577,188Chief Human Services Policy Systems0A32A1.067,6791.070,461Principal Revenue Agent0831A13.0724,75113.0757,404Revenue Research Analyst II/Economist0131A0.525,3710.526,945Tax Coordinator0131A1.058,2881.060,795Management Assistance Supervisor0131A1.053,1431.058,734Principal HS Policy and Systems Spec.0A30A2.0113,6492.0121,031Supervisor, Family Support & Dom Rel U0A29A4.5246,2784.5264,380Asst. Coordinator, Unemploy Insur Prog0129A4.0200,6284.0213,320Principal HS Business Officer0A28A1.055,7041.058,118Sr HS Policy & Sys Spec0A28A2.094,1442.098,318Senior Revenue Agent0328A2.084,4852.094,272Programmer/Analyst I COBOL/CICS0328A1.037,4881.039,150Revenue Analyst0328A1.047,6531.051,602Chief, MV Title Cert0328A1.047,6531.051,781Chief, MV Fleet Registration Program0128A1.050,3801.052,567Programmer/Analyst (ADABAS/NATURA0028A1.041,4	Chief, MV Safety & Emissions Control	0135A	1.0	67,155	1.0	70,085
Legal Counsel0132A10.5545,26010.5577,188Chief Human Services Policy Systems0A32A1.067,6791.070,461Principal Revenue Agent0831A13.0724,75113.0757,404Revenue Research Analyst II/Economist0131A0.525,3710.526,945Tax Coordinator0131A1.058,2881.060,795Management Assistance Supervisor0131A1.053,1431.058,734Principal HS Policy and Systems Spec.0A30A2.0113,6492.0121,031Supervisor, Family Support & Dom Rel U0A29A4.5246,2784.5264,380Asst. Coordinator, Unemploy Insur Prog0129A4.0200,6284.0213,320Principal HS Business Officer0A28A1.055,7041.058,118Sr HS Policy & Sys Spec0A28A2.094,1442.098,318Senior Revenue Agent0328A2.01,415,83429.01,488,142Programmer/Analyst I COBOL/CICS0328A1.037,4881.039,150Revenue Analyst0328A1.047,6531.051,602Chief, MV Title Cert0328A1.047,6531.051,781Chief, MV Fleet Registration Program0128A1.050,3801.052,567Programmer/Analyst (ADABAS/NATURA0028A1.041,4291.045,034Principal Revenue Officer0827A2.096,806<	Senior Legal Counsel	0134A	2.0	118,750	2.0	123,963
Chief Human Services Policy Systems0A32A1.067,6791.070,461Principal Revenue Agent0831A13.0724,75113.0757,404Revenue Research Analyst II/Economist0131A0.525,3710.526,945Tax Coordinator0131A1.058,2881.060,795Management Assistance Supervisor0131A1.053,1431.058,734Principal HS Policy and Systems Spec.0A30A2.0113,6492.0121,031Supervisor, Family Support & Dom Rel U0A29A4.5246,2784.5264,380Asst. Coordinator, Unemploy Insur Prog0129A4.0200,6284.0213,320Principal HS Business Officer0A28A1.055,7041.058,118Sr HS Policy & Sys Spec0A28A2.01,415,83429.01,488,142Programmer/Analyst I COBOL/CICS0328A2.088,4852.094,272Programmer/Analyst UNIX/SQL0328A1.037,4881.039,150Revenue Analyst0328A1.047,6531.051,781Chief, MV Title Cert0328A1.047,6531.051,781Chief, MV Fleet Registration Program0128A1.041,4291.045,034Principal Revenue Officer0827A2.096,8062.0101,259	Coord. Motor Carrier & School Bus Safety	0133A	1.0	63,204	1.0	66,968
Principal Revenue Agent0831A13.0724,75113.0757,404Revenue Research Analyst II/Economist0131A0.525,3710.526,945Tax Coordinator0131A1.058,2881.060,795Management Assistance Supervisor0131A1.053,1431.058,734Principal HS Policy and Systems Spec.0A30A2.0113,6492.0121,031Supervisor, Family Support & Dom Rel U0A29A4.5246,2784.5264,380Asst. Coordinator, Unemploy Insur Prog0129A4.0200,6284.0213,320Principal HS Business Officer0A28A1.055,7041.058,118Sr HS Policy & Sys Spec0A28A2.094,1442.098,318Senior Revenue Agent0328A2.01,415,83429.01,488,142Programmer/Analyst I COBOL/CICS0328A1.037,4881.039,150Revenue Analyst0328A1.047,6531.051,781Chief, MV Title Cert0328A1.047,6531.051,781Chief, MV Fleet Registration Program0128A1.050,3801.052,567Programmer/Analyst (ADABAS/NATURA0028A1.041,4291.045,034Principal Revenue Officer0827A2.096,8062.0101,259	Legal Counsel	0132A	10.5	545,260	10.5	577,188
Revenue Research Analyst II/Economist0131A0.525,3710.526,945Tax Coordinator0131A1.058,2881.060,795Management Assistance Supervisor0131A1.053,1431.058,734Principal HS Policy and Systems Spec.0A30A2.0113,6492.0121,031Supervisor, Family Support & Dom Rel U0A29A4.5246,2784.5264,380Asst. Coordinator, Unemploy Insur Prog0129A4.0200,6284.0213,320Principal HS Business Officer0A28A1.055,7041.058,118Sr HS Policy & Sys Spec0A28A2.094,1442.098,318Senior Revenue Agent0328A2.01,415,83429.01,488,142Programmer/Analyst I COBOL/CICS0328A1.037,4881.039,150Revenue Analyst0328A1.049,4931.051,602Chief, MV Title Cert0328A1.047,6531.051,781Chief, MV Fleet Registration Program0128A1.050,3801.052,567Programmer/Analyst (ADABAS/NATURA0028A1.041,4291.045,034Principal Revenue Officer0827A2.096,8062.0101,259	Chief Human Services Policy Systems	0A32A	1.0	67,679	1.0	70,461
Tax Coordinator0131A1.058,2881.060,795Management Assistance Supervisor0131A1.053,1431.058,734Principal HS Policy and Systems Spec.0A30A2.0113,6492.0121,031Supervisor, Family Support & Dom Rel U0A29A4.5246,2784.5264,380Asst. Coordinator, Unemploy Insur Prog0129A4.0200,6284.0213,320Principal HS Business Officer0A28A1.055,7041.058,118Sr HS Policy & Sys Spec0A28A2.094,1442.098,318Senior Revenue Agent0328A29.01,415,83429.01,488,142Programmer/Analyst I COBOL/CICS0328A2.088,4852.094,272Programmer/Analyst UNIX/SQL0328A1.037,4881.039,150Revenue Analyst0328A1.047,6531.051,781Chief, MV Title Cert0328A1.047,6531.051,781Chief, MV Fleet Registration Program0128A1.050,3801.052,567Programmer/Analyst (ADABAS/NATURA0028A1.041,4291.045,034Principal Revenue Officer0827A2.096,8062.0101,259	Principal Revenue Agent	0831A	13.0	724,751	13.0	757,404
Management Assistance Supervisor0131A1.053,1431.058,734Principal HS Policy and Systems Spec.0A30A2.0113,6492.0121,031Supervisor, Family Support & Dom Rel U0A29A4.5246,2784.5264,380Asst. Coordinator, Unemploy Insur Prog0129A4.0200,6284.0213,320Principal HS Business Officer0A28A1.055,7041.058,118Sr HS Policy & Sys Spec0A28A2.094,1442.098,318Senior Revenue Agent0328A29.01,415,83429.01,488,142Programmer/Analyst I COBOL/CICS0328A2.088,4852.094,272Programmer/Analyst UNIX/SQL0328A1.037,4881.039,150Revenue Analyst0328A1.047,6531.051,781Chief, MV Title Cert0328A1.047,6531.051,781Chief, MV Fleet Registration Program0128A1.050,3801.052,567Programmer/Analyst (ADABAS/NATURA0028A1.041,4291.045,034Principal Revenue Officer0827A2.096,8062.0101,259	Revenue Research Analyst II/Economist	0131A	0.5	25,371	0.5	26,945
Principal HS Policy and Systems Spec.0A30A2.0113,6492.0121,031Supervisor, Family Support & Dom Rel U0A29A4.5246,2784.5264,380Asst. Coordinator, Unemploy Insur Prog0129A4.0200,6284.0213,320Principal HS Business Officer0A28A1.055,7041.058,118Sr HS Policy & Sys Spec0A28A2.094,1442.098,318Senior Revenue Agent0328A29.01,415,83429.01,488,142Programmer/Analyst I COBOL/CICS0328A2.088,4852.094,272Programmer/Analyst UNIX/SQL0328A1.037,4881.039,150Revenue Analyst0328A1.047,6531.051,602Chief, MV Title Cert0328A1.047,6531.051,781Chief, MV Fleet Registration Program0128A1.050,3801.052,567Programmer/Analyst (ADABAS/NATURA0028A1.041,4291.045,034Principal Revenue Officer0827A2.096,8062.0101,259	Tax Coordinator	0131A	1.0	58,288	1.0	60,795
Supervisor, Family Support & Dom Rel U0A29A4.5246,2784.5264,380Asst. Coordinator, Unemploy Insur Prog0129A4.0200,6284.0213,320Principal HS Business Officer0A28A1.055,7041.058,118Sr HS Policy & Sys Spec0A28A2.094,1442.098,318Senior Revenue Agent0328A29.01,415,83429.01,488,142Programmer/Analyst I COBOL/CICS0328A2.088,4852.094,272Programmer/Analyst UNIX/SQL0328A1.037,4881.039,150Revenue Analyst0328A1.047,6531.051,602Chief, MV Title Cert0328A1.047,6531.051,781Chief, MV Fleet Registration Program0128A1.050,3801.052,567Programmer/Analyst (ADABAS/NATURA0028A1.041,4291.045,034Principal Revenue Officer0827A2.096,8062.0101,259	Management Assistance Supervisor	0131A	1.0	53,143	1.0	58,734
Asst. Coordinator, Unemploy Insur Prog0129A4.0200,6284.0213,320Principal HS Business Officer0A28A1.055,7041.058,118Sr HS Policy & Sys Spec0A28A2.094,1442.098,318Senior Revenue Agent0328A29.01,415,83429.01,488,142Programmer/Analyst I COBOL/CICS0328A2.088,4852.094,272Programmer/Analyst UNIX/SQL0328A1.037,4881.039,150Revenue Analyst0328A1.049,4931.051,602Chief, MV Title Cert0328A1.047,6531.051,781Chief, MV Fleet Registration Program0128A1.050,3801.052,567Programmer/Analyst (ADABAS/NATURA0028A1.041,4291.045,034Principal Revenue Officer0827A2.096,8062.0101,259	Principal HS Policy and Systems Spec.	0A30A	2.0	113,649	2.0	121,031
Principal HS Business Officer0A28A1.055,7041.058,118Sr HS Policy & Sys Spec0A28A2.094,1442.098,318Senior Revenue Agent0328A29.01,415,83429.01,488,142Programmer/Analyst I COBOL/CICS0328A2.088,4852.094,272Programmer/Analyst UNIX/SQL0328A1.037,4881.039,150Revenue Analyst0328A1.049,4931.051,602Chief, MV Title Cert0328A1.047,6531.051,781Chief, MV Fleet Registration Program0128A1.050,3801.052,567Programmer/Analyst (ADABAS/NATURA0028A1.041,4291.045,034Principal Revenue Officer0827A2.096,8062.0101,259	Supervisor, Family Support & Dom Rel U	0A29A	4.5	246,278	4.5	264,380
Sr HS Policy & Sys Spec0A28A2.094,1442.098,318Senior Revenue Agent0328A29.01,415,83429.01,488,142Programmer/Analyst I COBOL/CICS0328A2.088,4852.094,272Programmer/Analyst UNIX/SQL0328A1.037,4881.039,150Revenue Analyst0328A1.049,4931.051,602Chief, MV Title Cert0328A1.047,6531.051,781Chief, MV Fleet Registration Program0128A1.050,3801.052,567Programmer/Analyst (ADABAS/NATURA0028A1.041,4291.045,034Principal Revenue Officer0827A2.096,8062.0101,259	Asst. Coordinator, Unemploy Insur Prog	0129A	4.0	200,628	4.0	213,320
Senior Revenue Agent0328A29.01,415,83429.01,488,142Programmer/Analyst I COBOL/CICS0328A2.088,4852.094,272Programmer/Analyst UNIX/SQL0328A1.037,4881.039,150Revenue Analyst0328A1.049,4931.051,602Chief, MV Title Cert0328A1.047,6531.051,781Chief, MV Fleet Registration Program0128A1.050,3801.052,567Programmer/Analyst (ADABAS/NATURA0028A1.041,4291.045,034Principal Revenue Officer0827A2.096,8062.0101,259	Principal HS Business Officer	0A28A	1.0	55,704	1.0	58,118
Programmer/Analyst I COBOL/CICS0328A2.088,4852.094,272Programmer/Analyst UNIX/SQL0328A1.037,4881.039,150Revenue Analyst0328A1.049,4931.051,602Chief, MV Title Cert0328A1.047,6531.051,781Chief, MV Fleet Registration Program0128A1.050,3801.052,567Programmer/Analyst (ADABAS/NATURA0028A1.041,4291.045,034Principal Revenue Officer0827A2.096,8062.0101,259	Sr HS Policy & Sys Spec	0A28A	2.0	94,144	2.0	98,318
Programmer/Analyst UNIX/SQL0328A1.037,4881.039,150Revenue Analyst0328A1.049,4931.051,602Chief, MV Title Cert0328A1.047,6531.051,781Chief, MV Fleet Registration Program0128A1.050,3801.052,567Programmer/Analyst (ADABAS/NATURA)0028A1.041,4291.045,034Principal Revenue Officer0827A2.096,8062.0101,259	Senior Revenue Agent	0328A	29.0	1,415,834	29.0	1,488,142
Revenue Analyst0328A1.049,4931.051,602Chief, MV Title Cert0328A1.047,6531.051,781Chief, MV Fleet Registration Program0128A1.050,3801.052,567Programmer/Analyst (ADABAS/NATURA0028A1.041,4291.045,034Principal Revenue Officer0827A2.096,8062.0101,259	Programmer/Analyst I COBOL/CICS	0328A	2.0	88,485	2.0	94,272
Chief, MV Title Cert0328A1.047,6531.051,781Chief, MV Fleet Registration Program0128A1.050,3801.052,567Programmer/Analyst (ADABAS/NATURA0028A1.041,4291.045,034Principal Revenue Officer0827A2.096,8062.0101,259	Programmer/Analyst UNIX/SQL	0328A	1.0	37,488	1.0	39,150
Chief, MV Fleet Registration Program0128A1.050,3801.052,567Programmer/Analyst (ADABAS/NATURA0028A1.041,4291.045,034Principal Revenue Officer0827A2.096,8062.0101,259	Revenue Analyst	0328A	1.0	49,493	1.0	51,602
Programmer/Analyst (ADABAS/NATURA 0028A 1.0 41,429 1.0 45,034   Principal Revenue Officer 0827A 2.0 96,806 2.0 101,259	Chief, MV Title Cert	0328A	1.0	47,653	1.0	51,781
Principal Revenue Officer 0827A 2.0 96,806 2.0 101,259	Chief, MV Fleet Registration Program	0128A	1.0	50,380	1.0	52,567
	Programmer/Analyst (ADABAS/NATURA	0028A	1.0	41,429	1.0	45,034
Chief Division of Sefety Desponsibility 0127A 1.0 20.272 1.0 42.559	Principal Revenue Officer	0827A	2.0	96,806	2.0	101,259
Circle, Division of Safety Responsibility $012/A$ 1.0 $39,575$ 1.0 $42,558$	Chief, Division of Safety Responsibility	0127A	1.0	39,373	1.0	42,558

$ \begin{array}{c c c c c c c c c c c c c c c c c c c $			FY 2001		FY	Z <b>2002</b>
Business Management Officer 0B26A 1.0 52,313 1.0 54,590   Revenue Agent II 0326A 13.0 501,986 13.0 546,383   Assistant Chief, MV Safety & Emissions 0125A 1.0 44,293 1.0 46,235   Senior Revenue Agent I 0324A 1.0 43,910 1.0 45,815   Revenue Agent I 0324A 1.0 425,964 10.0 443,73   Supvr, MV Customer Serv 0324A 1.0 47,083 1.0 44,373   Supvr, MV Customer Serv 0324A 1.0 47,083 1.0 49,126   Chief Field Investigator (GEN) 0124A 1.0 47,083 1.0 49,126   Chief Field Investigator (GEN) 0124A 1.0 41,374 1.0 43,911   Taxpayer Service Specialist 0323A 1.0 41,374 1.0 44,152   Driver Improvement Specialist 0023A 3.0 111,425 3.0 117,162   Human Services Business Officer 0A22A 1.0		<b>Grade</b>	FTE	Cost	FTE	Cost
Revenue Agent II0326A13.0501,98613.0546,383Assistant Chief, MV Safety & Emissions0125A1.044,2931.046,235Senior Revenue Officer0824A1.043,9101.045,815Revenue Agent I0324A12.0440,00612.0468,017Records Analyst0324A1.0425,96410.0445,421Records Analyst0324A1.0425,9641.044,373Supvr, MV Customer Serv0324A2.087,0802.090,883Chief Field Investigator (MV)0H24A1.047,0831.049,126Office Manager0323A1.041,3741.043,911Taxpayer Service Specialist0023A3.0111,4253.0117,162Office Manager0123A1.042,3171.044,152Driver Improvement Specialist0023A3.0111,4253.0117,162Human Services Business Officer0A22A1.038,8021.041,716Auditor0B22A3.0126,6343.0133,096License Investigator0322A1.041,5531.034,524Supervisor of Branch Office Services (MV)0322A1.041,6531.034,524Supervisor of Branch Office Services (MV)0321A1.0418,05811.0441,865Child Support Enforcement Agent I0322A1.033,7772.077,730Revenue Officer II032	Assistant Supervisor, Computer Operations	0127A	2.0	96,217	2.0	101,861
Assistant Chief, MV Safety & Emissions0125A1.044,2931.046,235Senior Revenue Officer0824A1.043,9101.045,815Revenue Agent I0324A12.0440,00612.0468,017Revenue Off- Spe Investigations0324A10.0425,96410.0445,421Records Analyst0324A1.0425,96410.0445,421Records Analyst0324A1.042,56410.0443,733Supvr, MV Customer Serv0324A1.047,0831.044,373Chief Field Investigator (MV)0H24A1.047,0831.049,126Chief Field Investigator (GEN)0124A1.041,3741.043,911Taxpayer Service Specialist0323A1.041,3741.043,911Taxpayer Service Specialist0023A3.0111,4253.0117,162Driver Improvement Specialist0023A3.0126,6343.0133,096License Investigator0322A2.073,5772.077,730Revenue Officer II0322A1.0418,05811.0441,865Child Support Enforcement Agent I0322A1.0135,631.034,524Tax Examiner (DET)0321A1.015,5195.0193,262Data Entry Unit Supervisor0321A2.083,7772.087,418Revenue Officer0321A7.0257,0597.0270,667Senior Auto & Emissions Cont	Business Management Officer	0B26A	1.0	52,313	1.0	54,590
Senior Revenue Officer0824A1.043,9101.045,815Revenue Agent I0324A12.0440,00612.0468,017Revenue Off- Spec Investigations0324A10.0425,96410.0445,421Records Analyst0324A1.0425,96410.0445,421Records Analyst0324A2.087,0802.090,883Supvr, MV Customer Serv0324A1.047,0831.049,126Chief Field Investigator (MV)0H24A1.043,1961.045,007Office Manager0323A1.041,3741.043,911Taxpayer Service Specialist0323A6.0251,5106.0263,707Office Manager0123A1.042,3171.044,152Driver Improvement Specialist0023A3.0114,1253.0117,162Human Services Business Officer0A22A1.038,8021.041,716Audior0B22A3.0126,6343.0133,096License Investigator0322A2.073,5772.077,730Revenue Officer II0322A10.01,51631.034,524Ida Support Enforcement Agent I0322A10.013,5631.034,524Tax Examiner (DET)0321A1.0131,5631.034,524Tax Examiner (DET)0321A2.083,7772.087,418Revenue Officer0321A7.0257,0597.0270,667	Revenue Agent II	0326A	13.0	501,986	13.0	546,383
Revenue Agent I0324A12.0440,00612.0468,017Revenue Off- Spec Investigations0324A10.0425,96410.0445,421Records Analyst0324A1.042,5081.044,373Supvr, MV Customer Serv0324A2.087,0802.090,883Chief Field Investigator (MV)0H24A1.047,0831.049,126Chief Field Investigator (GEN)0124A1.043,1961.045,007Office Manager0323A1.041,3741.043,911Taxpayer Service Specialist0323A6.0251,5106.0263,707Office Manager0123A1.042,3171.044,152Driver Improvement Specialist0023A3.0111,4253.0117,162Human Services Business Officer0A22A1.038,8021.041,716Auditor0B22A3.0126,6343.0133,096License Investigator0322A2.073,5772.077,730Revenue Officer II0322A11.0418,05811.0441,865Child Support Enforcement Agent I0322A40.01,514,72340.01,598,951Business Officer (ET)0321A5.0183,9595.0193,262Data Entry Unit Supervisor0321A2.077,3352.087,418Revenue Officer0321A7.0257,0597.0270,667Senior Auto & Emissions Control Inspector03	Assistant Chief, MV Safety & Emissions	0125A	1.0	44,293	1.0	46,235
Revenue Off- Spec Investigations0324A10.0425,96410.0445,421Records Analyst0324A1.042,5081.044,373Supvr, MV Customer Serv0324A2.087,0802.090,883Chief Field Investigator (MV)0H24A1.047,0831.049,126Chief Field Investigator (GEN)0124A1.047,0831.049,126Office Manager0323A1.041,3741.043,911Taxpayer Service Specialist0323A6.0251,5106.0263,707Office Manager0123A1.042,3171.044,152Driver Improvement Specialist0023A3.0111,4253.0117,162Human Services Business Officer0A22A1.038,8021.041,716Auditor0B22A3.0126,6343.0133,096License Investigator0322A2.073,5772.077,730Revenue Officer II0322A1.0418,05811.0444,865Child Support Enforcement Agent I0322A40.01,514,72340.01,598,951Business Officer (ET)0321A1.031,5631.034,524Tax Examiner (DET)0321A2.083,7772.087,418Revenue Officer0321A7.0257,0597.0270,667Senior Auto & Emissions Control Inspector0321A7.0257,0597.0270,667Senior Auto & Emissions Control Inspecto	Senior Revenue Officer	0824A	1.0	43,910	1.0	45,815
Records Analyst0324A1.042,5081.044,373Supvr, MV Customer Serv0324A2.087,0802.090,883Chief Field Investigator (MV)0H24A1.047,0831.049,126Chief Field Investigator (GEN)0124A1.043,1961.045,007Office Manager0323A1.041,3741.043,911Taxpayer Service Specialist0323A6.0251,5106.0263,707Office Manager0123A1.042,3171.044,152Driver Improvement Specialist0023A3.0111,4253.0117,162Human Services Business Officer0A22A1.038,8021.041,716Auditor0B22A3.0126,6343.0133,096License Investigator0322A2.073,5772.077,730Revenue Officer II0322A1.041,805811.0441,865Child Support Enforcement Agent I0322A1.01,514,72340.01,598,951Business Officer (ET)0321A1.031,5631.034,524Tax Examiner (DET)0321A5.0183,9595.0193,262Data Entry Unit Supervisor0321A7.027,0597.0270,667Senior Auto & Emissions Control Inspector0321A7.0257,0597.0270,667Senior Auto & Emissions Control Inspector0321A2.077,3352.080,648Assistant Administrative	Revenue Agent I	0324A	12.0	440,006	12.0	468,017
Supvr, MV Customer Serv $0324A$ $2.0$ $87,080$ $2.0$ $90,883$ Chief Field Investigator (MV) $0H24A$ $1.0$ $47,083$ $1.0$ $49,126$ Chief Field Investigator (GEN) $0124A$ $1.0$ $43,196$ $1.0$ $45,007$ Office Manager $0323A$ $1.0$ $41,374$ $1.0$ $43,911$ Taxpayer Service Specialist $0323A$ $6.0$ $251,510$ $6.0$ $263,707$ Office Manager $0123A$ $1.0$ $42,317$ $1.0$ $44,152$ Driver Improvement Specialist $0023A$ $3.0$ $111,425$ $3.0$ $117,162$ Human Services Business Officer $0A22A$ $1.0$ $38,802$ $1.0$ $41,716$ Auditor $0B22A$ $3.0$ $126,634$ $3.0$ $133,096$ License Investigator $0322A$ $1.0$ $73,577$ $2.0$ $77,730$ Revenue Officer II $0322A$ $1.0$ $418,058$ $11.0$ $441,865$ Child Support Enforcement Agent I $0322A$ $1.0$ $1,514,723$ $40.0$ $1,598,951$ Business Officer (ET) $0321A$ $1.0$ $31,563$ $1.0$ $34,524$ Tax Examiner (DET) $0321A$ $2.0$ $83,777$ $2.0$ $87,418$ Revenue Officer $0321A$ $2.0$ $77,335$ $2.0$ $80,648$ Assistant Administrative Officer $0121A$ $1.0$ $35,579$ $1.0$ $37,141$ Technical Staff Assistant $0B20A$ $9.0$ $307,485$ $9.0$ $328,463$ <	Revenue Off- Spec Investigations	0324A	10.0	425,964	10.0	445,421
$\begin{array}{cccccccccccccccccccccccccccccccccccc$	Records Analyst	0324A	1.0	42,508	1.0	44,373
Chief Field Investigator (GEN)0124A1.043,1961.045,007Office Manager0323A1.041,3741.043,911Taxpayer Service Specialist0323A6.0251,5106.0263,707Office Manager0123A1.042,3171.044,152Driver Improvement Specialist0023A3.0111,4253.0117,162Human Services Business Officer0A22A1.038,8021.041,716Auditor0B22A3.0126,6343.0133,096License Investigator0322A2.073,5772.077,730Revenue Officer II0322A11.0418,05811.0441,865Child Support Enforcement Agent I0322A40.01,514,72340.01,598,951Business Officer (ET)0321A1.031,5631.034,524Tax Examiner (DET)0321A2.087,7172.087,418Revenue Officer0321A7.0257,0597.0270,667Senior Auto & Emissions Control Inspector0321A2.077,3352.080,648Assistant Administrative Officer0121A1.0332,26311.037,141Technical Staff Assistant0B20A9.0307,4859.0328,463Child Support Enforcement Agent I0320A11.0332,26311.0357,013Revenue Officer I0320A11.0332,26311.0357,013Revenue Officer I <td< td=""><td>Supvr, MV Customer Serv</td><td>0324A</td><td>2.0</td><td>87,080</td><td>2.0</td><td>90,883</td></td<>	Supvr, MV Customer Serv	0324A	2.0	87,080	2.0	90,883
Office Manager0323A1.041,3741.043,911Taxpayer Service Specialist0323A6.0251,5106.0263,707Office Manager0123A1.042,3171.044,152Driver Improvement Specialist0023A3.0111,4253.0117,162Human Services Business Officer0A22A1.038,8021.041,716Auditor0B22A3.0126,6343.0133,096License Investigator0322A2.073,5772.077,730Revenue Officer II0322A16.0500,00616.0532,226Supervisor of Branch Office Services (MV)0322A11.0418,05811.0441,865Child Support Enforcement Agent I0322A40.01,514,72340.01,598,951Business Officer (ET)0321A1.031,5631.034,524Tax Examiner (DET)0321A2.083,7772.087,418Revenue Officer0321A7.0257,0597.0270,667Senior Auto & Emissions Control Inspector0321A2.077,3352.080,648Assistant Administrative Officer0121A1.035,5791.037,141Technical Staff Assistant0B20A9.0307,4859.0328,463Child Support Enforcement Agent I0320A11.033,2661.035,7013Revenue Officer I0320A11.033,2561.035,975	Chief Field Investigator (MV)	0H24A	1.0	47,083	1.0	49,126
Taxpayer Service Specialist0323A6.0251,5106.0263,707Office Manager0123A1.042,3171.044,152Driver Improvement Specialist0023A3.0111,4253.0117,162Human Services Business Officer0A22A1.038,8021.041,716Auditor0B22A3.0126,6343.0133,096License Investigator0322A2.073,5772.077,730Revenue Officer II0322A16.0500,00616.0532,226Supervisor of Branch Office Services (MV)0322A11.0418,05811.0441,865Child Support Enforcement Agent I0322A40.01,514,72340.01,598,951Business Officer (ET)0321A1.031,5631.034,524Tax Examiner (DET)0321A5.0183,9595.0193,262Data Entry Unit Supervisor0321A2.077,3352.080,648Assistant Administrative Officer0121A1.035,5791.037,141Technical Staff Assistant0B20A9.0307,4859.0328,463Child Support Enforcement Agent I0320A11.0332,26311.035,013Revenue Officer I0320A11.0332,26311.037,141Technical Staff Assistant0B20A9.0307,4859.0328,463Child Support Enforcement Agent I0320A11.033,2561.035,975<	Chief Field Investigator (GEN)	0124A	1.0	43,196	1.0	45,007
Office Manager0123A1.042,3171.044,152Driver Improvement Specialist0023A3.0111,4253.0117,162Human Services Business Officer0A22A1.038,8021.041,716Auditor0B22A3.0126,6343.0133,096License Investigator0322A2.073,5772.077,730Revenue Officer II0322A16.0500,00616.0532,226Supervisor of Branch Office Services (MV)0322A11.0418,05811.0441,865Child Support Enforcement Agent I0322A40.01,514,72340.01,598,951Business Officer (ET)0321A1.031,5631.034,524Tax Examiner (DET)0321A5.0183,9595.0193,262Data Entry Unit Supervisor0321A2.077,3352.087,418Revenue Officer0321A7.0257,0597.0270,667Senior Auto & Emissions Control Inspector0321A2.077,3352.080,648Assistant Administrative Officer0121A1.035,5791.037,141Technical Staff Assistant0B20A9.0307,4859.0328,463Child Support Enforcement Agent I0320A11.0332,26311.0357,013Revenue Officer I0320A1.033,2561.035,975	Office Manager	0323A	1.0	41,374	1.0	43,911
Driver Improvement Specialist0023A3.0111,4253.0117,162Human Services Business Officer0A22A1.038,8021.041,716Auditor0B22A3.0126,6343.0133,096License Investigator0322A2.073,5772.077,730Revenue Officer II0322A16.0500,00616.0532,226Supervisor of Branch Office Services (MV)0322A11.0418,05811.0441,865Child Support Enforcement Agent I0322A40.01,514,72340.01,598,951Business Officer (ET)0321A1.031,5631.034,524Tax Examiner (DET)0321A5.0183,9595.0193,262Data Entry Unit Supervisor0321A7.0257,0597.0270,667Senior Auto & Emissions Control Inspector0321A2.077,3352.080,648Assistant Administrative Officer0121A1.035,5791.037,141Technical Staff Assistant0B20A9.0307,4859.0328,463Child Support Enforcement Agent I0320A11.0332,26311.0357,013Revenue Officer I0320A1033,2561.035,975	Taxpayer Service Specialist	0323A	6.0	251,510	6.0	263,707
Human Services Business Officer0A22A1.038,8021.041,716Auditor0B22A3.0126,6343.0133,096License Investigator0322A2.073,5772.077,730Revenue Officer II0322A16.0500,00616.0532,226Supervisor of Branch Office Services (MV)0322A11.0418,05811.0441,865Child Support Enforcement Agent I0322A40.01,514,72340.01,598,951Business Officer (ET)0321A1.031,5631.034,524Tax Examiner (DET)0321A5.0183,9595.0193,262Data Entry Unit Supervisor0321A2.083,7772.087,418Revenue Officer0321A7.0257,0597.0270,667Senior Auto & Emissions Control Inspector0321A2.077,3352.080,648Assistant Administrative Officer0121A1.035,5791.037,141Technical Staff Assistant0B20A9.0307,4859.0328,463Child Support Enforcement Agent I0320A11.0332,26311.0357,013Revenue Officer I0320A8.0226,9998.0239,636Excise Tax Specialist0320A1.033,2561.035,975	Office Manager	0123A	1.0	42,317	1.0	44,152
Auditor0B22A3.0126,6343.0133,096License Investigator0322A2.073,5772.077,730Revenue Officer II0322A16.0500,00616.0532,226Supervisor of Branch Office Services (MV)0322A11.0418,05811.0441,865Child Support Enforcement Agent I0322A40.01,514,72340.01,598,951Business Officer (ET)0321A1.031,5631.034,524Tax Examiner (DET)0321A5.0183,9595.0193,262Data Entry Unit Supervisor0321A2.083,7772.087,418Revenue Officer0321A7.0257,0597.0270,667Senior Auto & Emissions Control Inspector0321A2.077,3352.080,648Assistant Administrative Officer0121A1.035,5791.037,141Technical Staff Assistant0B20A9.0307,4859.0328,463Child Support Enforcement Agent I0320A11.033,26311.035,7013Revenue Officer I0320A1033,2561.035,975	Driver Improvement Specialist	0023A	3.0	111,425	3.0	117,162
License Investigator0322A2.073,5772.077,730Revenue Officer II0322A16.0500,00616.0532,226Supervisor of Branch Office Services (MV)0322A11.0418,05811.0441,865Child Support Enforcement Agent I0322A40.01,514,72340.01,598,951Business Officer (ET)0321A1.031,5631.034,524Tax Examiner (DET)0321A5.0183,9595.0193,262Data Entry Unit Supervisor0321A2.083,7772.087,418Revenue Officer0321A7.0257,0597.0270,667Senior Auto & Emissions Control Inspector0321A2.077,3352.080,648Assistant Administrative Officer0121A1.035,5791.037,141Technical Staff Assistant0B20A9.0307,4859.0328,463Child Support Enforcement Agent I0320A11.0332,26311.0357,013Revenue Officer I0320A1.033,2561.035,975	Human Services Business Officer	0A22A	1.0	38,802	1.0	41,716
Revenue Officer II0322A16.0500,00616.0532,226Supervisor of Branch Office Services (MV)0322A11.0418,05811.0441,865Child Support Enforcement Agent I0322A40.01,514,72340.01,598,951Business Officer (ET)0321A1.031,5631.034,524Tax Examiner (DET)0321A5.0183,9595.0193,262Data Entry Unit Supervisor0321A2.083,7772.087,418Revenue Officer0321A7.0257,0597.0270,667Senior Auto & Emissions Control Inspector0321A2.077,3352.080,648Assistant Administrative Officer0121A1.035,5791.037,141Technical Staff Assistant0B20A9.0307,4859.0328,463Child Support Enforcement Agent I0320A11.0332,26311.0357,013Revenue Officer I0320A1.033,2561.035,975	Auditor	0B22A	3.0	126,634	3.0	133,096
Supervisor of Branch Office Services (MV)0322A11.0418,05811.0441,865Child Support Enforcement Agent I0322A40.01,514,72340.01,598,951Business Officer (ET)0321A1.031,5631.034,524Tax Examiner (DET)0321A5.0183,9595.0193,262Data Entry Unit Supervisor0321A2.083,7772.087,418Revenue Officer0321A7.0257,0597.0270,667Senior Auto & Emissions Control Inspector0321A2.077,3352.080,648Assistant Administrative Officer0121A1.035,5791.037,141Technical Staff Assistant0B20A9.0307,4859.0328,463Child Support Enforcement Agent I0320A11.0332,26311.0357,013Revenue Officer I0320A1.033,2561.035,975	License Investigator	0322A	2.0	73,577	2.0	77,730
Child Support Enforcement Agent I0322A40.01,514,72340.01,598,951Business Officer (ET)0321A1.031,5631.034,524Tax Examiner (DET)0321A5.0183,9595.0193,262Data Entry Unit Supervisor0321A2.083,7772.087,418Revenue Officer0321A7.0257,0597.0270,667Senior Auto & Emissions Control Inspector0321A2.077,3352.080,648Assistant Administrative Officer0121A1.035,5791.037,141Technical Staff Assistant0B20A9.0307,4859.0328,463Child Support Enforcement Agent I0320A11.0332,26311.0357,013Revenue Officer I0320A8.0226,9998.0239,636Excise Tax Specialist0320A1.033,2561.035,975	Revenue Officer II	0322A	16.0	500,006	16.0	532,226
Business Officer (ET)0321A1.031,5631.034,524Tax Examiner (DET)0321A5.0183,9595.0193,262Data Entry Unit Supervisor0321A2.083,7772.087,418Revenue Officer0321A7.0257,0597.0270,667Senior Auto & Emissions Control Inspector0321A2.077,3352.080,648Assistant Administrative Officer0121A1.035,5791.037,141Technical Staff Assistant0B20A9.0307,4859.0328,463Child Support Enforcement Agent I0320A11.0332,26311.0357,013Revenue Officer I0320A8.0226,9998.0239,636Excise Tax Specialist0320A1.033,2561.035,975	Supervisor of Branch Office Services (MV)	0322A	11.0	418,058	11.0	441,865
Tax Examiner (DET)0321A5.0183,9595.0193,262Data Entry Unit Supervisor0321A2.083,7772.087,418Revenue Officer0321A7.0257,0597.0270,667Senior Auto & Emissions Control Inspector0321A2.077,3352.080,648Assistant Administrative Officer0121A1.035,5791.037,141Technical Staff Assistant0B20A9.0307,4859.0328,463Child Support Enforcement Agent I0320A11.0332,26311.0357,013Revenue Officer I0320A8.0226,9998.0239,636Excise Tax Specialist0320A1.033,2561.035,975	Child Support Enforcement Agent I	0322A	40.0	1,514,723	40.0	1,598,951
Data Entry Unit Supervisor0321A2.083,7772.087,418Revenue Officer0321A7.0257,0597.0270,667Senior Auto & Emissions Control Inspector0321A2.077,3352.080,648Assistant Administrative Officer0121A1.035,5791.037,141Technical Staff Assistant0B20A9.0307,4859.0328,463Child Support Enforcement Agent I0320A11.0332,26311.0357,013Revenue Officer I0320A8.0226,9998.0239,636Excise Tax Specialist0320A1.033,2561.035,975	Business Officer (ET)	0321A	1.0	31,563	1.0	34,524
Revenue Officer0321A7.0257,0597.0270,667Senior Auto & Emissions Control Inspector0321A2.077,3352.080,648Assistant Administrative Officer0121A1.035,5791.037,141Technical Staff Assistant0B20A9.0307,4859.0328,463Child Support Enforcement Agent I0320A11.0332,26311.0357,013Revenue Officer I0320A8.0226,9998.0239,636Excise Tax Specialist0320A1.033,2561.035,975	Tax Examiner (DET)	0321A	5.0	183,959	5.0	193,262
Senior Auto & Emissions Control Inspector0321A2.077,3352.080,648Assistant Administrative Officer0121A1.035,5791.037,141Technical Staff Assistant0B20A9.0307,4859.0328,463Child Support Enforcement Agent I0320A11.0332,26311.0357,013Revenue Officer I0320A8.0226,9998.0239,636Excise Tax Specialist0320A1.033,2561.035,975	Data Entry Unit Supervisor	0321A	2.0	83,777	2.0	87,418
Assistant Administrative Officer0121A1.035,5791.037,141Technical Staff Assistant0B20A9.0307,4859.0328,463Child Support Enforcement Agent I0320A11.0332,26311.0357,013Revenue Officer I0320A8.0226,9998.0239,636Excise Tax Specialist0320A1.033,2561.035,975	Revenue Officer	0321A	7.0	257,059	7.0	270,667
Technical Staff Assistant0B20A9.0307,4859.0328,463Child Support Enforcement Agent I0320A11.0332,26311.0357,013Revenue Officer I0320A8.0226,9998.0239,636Excise Tax Specialist0320A1.033,2561.035,975	Senior Auto & Emissions Control Inspector	0321A	2.0	77,335	2.0	80,648
Child Support Enforcement Agent I0320A11.0332,26311.0357,013Revenue Officer I0320A8.0226,9998.0239,636Excise Tax Specialist0320A1.033,2561.035,975	Assistant Administrative Officer	0121A	1.0	35,579	1.0	37,141
Revenue Officer I0320A8.0226,9998.0239,636Excise Tax Specialist0320A1.033,2561.035,975	Technical Staff Assistant	0B20A	9.0	307,485	9.0	328,463
Excise Tax Specialist0320A1.033,2561.035,975	Child Support Enforcement Agent I	0320A	11.0	332,263	11.0	357,013
•	Revenue Officer I	0320A	8.0	226,999	8.0	239,636
Motor Vehicle Investigator 0120A 5.0 185,688 5.0 195,080	Excise Tax Specialist	0320A	1.0	33,256	1.0	35,975
	Motor Vehicle Investigator	0120A	5.0	185,688	5.0	195,080
Tax Collection Interviewer 0319 A 6.0 213,280 6.0 222,773	Tax Collection Interviewer	0319 A	6.0	213,280	6.0	222,773
Motor Vehicle Review Officer 0319 A 4.0 131,888 4.0 140,838	Motor Vehicle Review Officer	0319 A	4.0	131,888	4.0	140,838
Interpreter Interviewer (Spanish) 0319 A 1.0 34,538 1.0 35,989	Interpreter Interviewer (Spanish)	0319 A	1.0	34,538	1.0	35,989
Legal Assistant 0319 A 1.0 35,068 1.0 37,359	Legal Assistant	0319 A	1.0	35,068	1.0	37,359
Asst Bus Mgmt Officer0319A1.036,4451.038,042	Asst Bus Mgmt Officer	0319A	1.0	36,445	1.0	38,042

		FY 2001		FY	Z <b>2002</b>
	<b>Grade</b>	FTE	Cost	FTE	Cost
Senior Teller	0318 A	3.0	104,973	3.0	110,784
Taxpayer Assistance Representative	0318 A	5.0	166,923	5.0	177,407
Tax Aide II	0318A	2.0	61,685	2.0	64,910
Automotive Service Specialist	0318 A	4.0	128,386	4.0	137,451
Property Control & Supply Officer	0317 A	1.0	33,568	1.0	35,040
Auto & Emis Cntrl Inspectors	0317A	7.0	221,185	7.0	232,759
Chief Clerk	0B16 A	2.0	67,064	2.0	71,391
Clerk Secretary	0B16 A	1.0	34,668	1.0	36,188
Employment & Training Assistant	0316 A	15.0	438,826	15.0	463,028
Motor Vehicle Operator Examination	0316 A	10.0	298,841	10.0	315,691
Clerk Secretary	0316 A	1.0	25,522	1.0	26,140
Tax Aide I	0316A	3.0	86,680	3.0	90,699
Clerk Secretary	0116A	2.0	62,779	2.0	65,443
Information Aide	0315 A	1.0	32,272	1.0	33,667
Motor Vehicle Service Clerk	0315 A	50.5	1,462,268	50.5	1,543,334
Storekeeper	0315 A	1.0	30,811	1.0	32,890
Teller	0315 A	4.0	122,779	4.0	129,520
Data Control Clerk	0315 A	1.0	30,543	1.0	31,896
Paralegal Aide	0314 A	2.0	60,140	2.0	63,073
Assistant Supervising Data Entry Operator	0314 A	3.0	94,700	3.0	98,862
Senior Reconciliation Clerk	0314 A	6.0	171,506	6.0	182,472
Principal Preaudit Clerk	0314 A	4.0	108,658	4.0	114,148
Fiscal Clerk	0314 A	7.0	191,790	7.0	202,286
Principal Clerk Stenographer	0313 A	2.0	56,783	2.0	59,660
Scheduling & Recording Clerk	0312 A	11.0	312,645	11.0	329,072
Senior Word Processing Typist	0312 A	4.0	104,998	4.0	112,781
Principal Clerk Typist	0312 A	2.0	51,217	2.0	55,503
Principal Clerk	0312 A	4.0	112,081	4.0	118,088
Data Entry Operator	0310 A	13.0	342,330	13.0	358,546
Reconciliation Clerk	0310 A	1.0	27,366	1.0	29,577
Senior Clerk-Stenographer	0310 A	6.0	153,471	6.0	161,725
Telephone Operator	0310 A	1.0	27,052	1.0	28,221
Senior Clerk-Typist	0309 A	27.0	718,009	27.0	751,112
Stores Clerk	0309 A	1.0	28,200	1.0	29,916
Senior Clerk	0308 A	1.0	28,150	1.0	29,384
Clerk	0307 A	3.0	68,677	3.0	72,357
Clerk Typist	0307 A	22.0	527,270	22.0	556,899

# Department of Administration Taxation

		F	FY 2001	FY 2002			
	<b>Grade</b>	FTE	Cost	FTE	Cost		
Automobile Driver	0307 A	2.0	49,609	2.0	52,142		
Subtotal		534.0	\$19,677,897	534.0	\$20,763,022		
Unclassified							
Assistant Legal Counsel	0822 A	0.5	43,554	0.5	45,485		
Executive Assistant	0133 A	1.0	64,111	1.0	66,926		
Court Review Officer	0322 A	8.0	319,986	8.0	334,950		
Administrative Coordinator	0320 A	1.0	41,047	1.0	42,755		
Subtotal		10.5	\$468,698	10.5	\$490,116		
Overtime			899,198		710,988		
Turnover			(512,328)		(1,317,602)		
<b>Total Salaries</b>		544.5	\$20,533,465	544.5	\$20,646,524		
Benefits							
Retirement			1,734,213		1,580,296		
Medical			3,427,792		3,800,848		
Medical Benefits Salary Disbursements			34,337		28,892		
FICA			1,589,692		1,596,062		
Holiday Pay			7,613		6,409		
Payroll Accrual			-		93,772		
<b>Total Salaries and Benefits</b>		544.5	\$27,327,112	544.5	\$27,752,803		
Cost Per FTE Position			50,188		50,969		
Temporary and Seasonal			267,148		269,299		
Statewide Benefit Assessment			617,485		628,070		
Payroll Costs		544.5	\$28,211,745	544.5	\$28,650,172		
Purchased Services							
Educational/Professional/Art Services			63,027 (12)		64,027	(12)	
Buildings and Grounds Maintenance			16,862		13,857		
Security Services			125,284 (13)		124,194	(13)	

# Department of Administration Taxation

		F	FY 2001	I		
	<b>Grade</b>	FTE	Cost	FTE	Cost	
Management/Audit Services			1,438,688 (14)	I	1,358,108	(14)
Special Clerical Services			12,800		12,800	
Miscellaneous Special Services			918,455 <sup>(15)</sup>	1	837,601	(15)
Total			\$2,575,116		\$2,410,587	
<b>Total Personnel</b>		544.5	\$30,786,861	544.5	\$31,060,759	
Distribution by Source of Funds						
General Revenue		435.6	23,698,674	436.5	24,538,544	
Federal Funds		92.6	6,172,449	91.8	5,668,082	
Restricted Receipts		5.4	197,714	4.0	209,105	
Other Funds		10.9	718,024	12.2	645,028	
<b>Total: All Funds</b>		544.5	\$30,786,861	544.5	\$31,060,759	

# Department of Administration Central Services

GradeFTECostFTECostAssociate Director, Central Services0147 A1.0106,7541.0113,497Chief Administrator/Howard Center (DOA)0143 A1.091,5901.095,440State Building Code Commissioner0142 A1.090,2231.094,087Chief, Property Management0141 A2.0168,7442.0179,380Assistant Director for Special Projects0141 A1.081,2071.084,772GS Special Projects Coordinator0140 A1.081,4181.084,674Risk Manager - Insurance0137 A1.078,3111.081,674Deputy Building Code Commissioner0338 A1.072,4781.075,620Executive Secretary, Bldg. Contr Reg Bd.0835 A1.066,2151.069,078Supervisor Civil Engineer Mech0335 A1.055,9311.061,059Architect, Building Comminsion0335 A1.055,8301.063,190Principal Sanitary Engineer0132 A1.060,6581.063,190State Buildings & Grounds Coordinator0132 A1.060,6581.063,190State Building Code Officer (Rueess)0331 A1.056,6551.060,019Principal State Building Code Officer (Access)0331 A1.056,6551.060,112Chief Distribution Officer0631 A1.055,6231.058,635Principal St Bldg. Code Offi			FY	Y 2001	FY	Z <b>2002</b>
$\begin{array}{cccccccccccccccccccccccccccccccccccc$		<b>Grade</b>	FTE	Cost	FTE	Cost
State Building Code Commissioner $0142$ A $1.0$ $90,223$ $1.0$ $94,087$ Chief, Property Management $0141$ A $2.0$ $168,744$ $2.0$ $179,380$ Assistant Director for Special Projects $0141$ A $1.0$ $81,207$ $1.0$ $84,772$ GS Special Projects Coordinator $0140$ A $1.0$ $81,418$ $1.0$ $84,772$ GS Special Projects Coordinator $0130$ A $1.0$ $81,614$ $81,674$ Risk Manager - Insurance $0137$ A $1.0$ $65,875$ $1.0$ $68,769$ Deputy Chief Division of Public Buildings $0137$ A $1.0$ $72,478$ $1.0$ $75,620$ Executive Secretary, Bldg. Contr Reg Bd. $0835$ A $1.0$ $65,215$ $1.0$ $69,078$ Supervisor Civil Engineer (Mech, Elec, St) $0335$ A $1.0$ $55,931$ $1.0$ $61,059$ Architect, Building Commission $0335$ A $3.0$ $178,621$ $3.0$ $187,107$ Principal Sanitary Engineer $0333$ A $1.0$ $60,658$ $1.0$ $63,190$ State Buildings & Grounds Coordinator $0132$ A $1.0$ $60,658$ $1.0$ $63,190$ State Building Code Officer (Access) $0331$ A $1.0$ $56,635$ $1.0$ $60,019$ Principal State Building Code Officer (Access) $0331$ A $1.0$ $56,635$ $1.0$ $50,9047$ Principal St Bldg. Code Officer (Buildings) $0331$ A $1.0$ $56,635$ $1.0$ $50,9047$ Principal St Bldg. Code Officer (Buildings) $0331$	Associate Director, Central Services	0147 A	1.0	106,754	1.0	113,497
$\begin{array}{llllllllllllllllllllllllllllllllllll$	Chief Administrator/Howard Center (DOA)	0143 A	1.0	91,590	1.0	95,440
Assistant Director for Special Projects $0141$ A $1.0$ $81,207$ $1.0$ $84,772$ GS Special Projects Coordinator $0140$ A $1.0$ $81,418$ $1.0$ $84,856$ Deputy Building Code Commissioner $0338$ A $1.0$ $78,311$ $1.0$ $81,674$ Risk Manager - Insurance $0137$ A $1.0$ $65,875$ $1.0$ $68,769$ Deputy Chief Division of Public Buildings $0137$ A $1.0$ $72,478$ $1.0$ $75,620$ Executive Secretary, Bldg. Contr Reg Bd. $0835$ A $1.0$ $66,215$ $1.0$ $69,078$ Supervisor Civil Engineer Mech $0335$ A $1.0$ $57,327$ $1.0$ $69,078$ Supervisor Civil Engineer (Mech, Elec, St) $0335$ A $1.0$ $57,327$ $1.0$ $61,059$ Architect, Building Commission $0335$ A $3.0$ $178,621$ $3.0$ $187,107$ Principal Sanitary Engineer $0333$ A $1.0$ $60,896$ $1.0$ $63,596$ Principal Property Management Officer $0832$ A $1.0$ $58,630$ $1.0$ $61,121$ Chief Distribution Officer $0631$ A $1.0$ $55,498$ $1.0$ $55,498$ Principal St Bldg. Code Officer (Buildings) $0331$ A $1.0$ $56,635$ $1.0$ $59,047$ Principal St Bldg. Code Officer (Buildings) $0331$ A $1.0$ $56,653$ $1.0$ $59,047$ Principal St Bldg. Code Officer (Buildings) $0331$ A $1.0$ $56,653$ $1.0$ $59,047$ Principal St Bldg. Code Officer (Buildings)	State Building Code Commissioner	0142 A	1.0	90,223	1.0	94,087
GS Special Projects Coordinator0140 A1.0 $81,418$ 1.0 $84,856$ Deputy Building Code Commissioner0338 A1.0 $78,311$ 1.0 $81,674$ Risk Manager - Insurance0137 A1.0 $65,875$ 1.0 $68,769$ Deputy Chief Division of Public Buildings0137 A1.0 $72,478$ 1.0 $75,620$ Executive Secretary, Bldg. Contr Reg Bd. $0835 A$ 1.0 $67,327$ 1.0 $69,078$ Supervisor Civil Engineer Mech0335 A1.0 $57,327$ 1.0 $69,078$ Supervisor Civil Engineer (Mech, Elec, St) $0335 A$ 1.0 $55,931$ 1.0 $61,059$ Architect, Building Commission0335 A3.0 $178,621$ 3.0 $187,107$ Principal Sanitary Engineer $0333 A$ 1.0 $60,896$ 1.0 $63,596$ Principal Property Management Officer $0832 A$ 1.0 $58,630$ 1.0 $61,121$ Chief Distribution Officer $0132 A$ 1.0 $60,658$ 1.0 $63,190$ State Buildings & Grounds Coordinator $0132 A$ 1.0 $60,658$ 1.0 $62,828$ Chief Distribution Officer $0331 A$ 1.0 $56,635$ 1.0 $60,019$ Principal St Bldg. Code Officer (Buildings) $0331 A$ 1.0 $56,635$ 1.0 $59,047$ Principal St Bldg. Code Officer (Plumbing) $0331 A$ 1.0 $56,635$ 1.0 $59,047$ Principal St Bldg. Code Officer (Buildings) $0321 A$ 1.0 $56,593$ 1.0 $58,939$ <td< td=""><td>Chief, Property Management</td><td>0141 A</td><td>2.0</td><td>168,744</td><td>2.0</td><td>179,380</td></td<>	Chief, Property Management	0141 A	2.0	168,744	2.0	179,380
$\begin{array}{llllllllllllllllllllllllllllllllllll$	Assistant Director for Special Projects	0141 A	1.0	81,207	1.0	84,772
Risk Manager - Insurance $0137$ A $1.0$ $65,875$ $1.0$ $68,769$ Deputy Chief Division of Public Buildings $0137$ A $1.0$ $72,478$ $1.0$ $75,620$ Executive Secretary, Bldg. Contr Reg Bd. $0835$ A $1.0$ $66,215$ $1.0$ $69,078$ Supervisor Civil Engineer Mech $0335$ A $1.0$ $57,327$ $1.0$ $59,849$ Supervisor Civil Engineer (Mech, Elec, St) $0335$ A $1.0$ $57,327$ $1.0$ $61,059$ Architect, Building Commission $0335$ A $3.0$ $178,621$ $3.0$ $187,107$ Principal Sanitary Engineer $0333$ A $1.0$ $60,896$ $1.0$ $63,596$ Principal Property Management Officer $0132$ A $1.0$ $60,658$ $1.0$ $63,190$ State Buildings & Grounds Coordinator $0132$ A $1.0$ $60,618$ $1.0$ $62,828$ Chief Distribution Officer $0631$ A $1.0$ $55,498$ $117,848$ Principal State Building Code Officer (Access) $0331$ A $1.0$ $56,635$ $1.0$ $60,019$ Principal St Bldg. Code Officer (Plumbing) $0331$ A $1.0$ $56,635$ $1.0$ $59,047$ Principal St Bldg. Code Officer (Electrical) $0331$ A $1.0$ $56,635$ $1.0$ $58,685$ Principal St Bldg. Code Officer (Electrical) $0331$ A $1.0$ $56,635$ $1.0$ $58,685$ Principal St Bldg. Code Officer (Buildings) $0324$ A $1.0$ $54,742$ $1.0$ $57,650$ Senior St Bldg. Code Officer (Bu	GS Special Projects Coordinator	0140 A	1.0	81,418	1.0	84,856
$\begin{array}{c ccccccccccccccccccccccccccccccccccc$	Deputy Building Code Commissioner	0338 A	1.0	78,311	1.0	81,674
Executive Secretary, Bldg. Contr Reg Bd. $0835$ A $1.0$ $66,215$ $1.0$ $69,078$ Supervisor Civil Engineer Mech $0335$ A $1.0$ $57,327$ $1.0$ $59,849$ Supervisor Civil Engineer (Mech, Elec, St) $0335$ A $1.0$ $55,931$ $1.0$ $61,059$ Architect, Building Commission $0335$ A $3.0$ $178,621$ $3.0$ $187,107$ Principal Sanitary Engineer $0333$ A $1.0$ $60,896$ $1.0$ $63,596$ Principal Property Management Officer $0832$ A $1.0$ $58,630$ $1.0$ $61,121$ Chief, Capitol Police $0132$ A $1.0$ $60,658$ $1.0$ $63,190$ State Buildings & Grounds Coordinator $0132$ A $1.0$ $60,218$ $1.0$ $62,828$ Chief Distribution Officer $0631$ A $1.0$ $53,206$ $1.0$ $62,828$ Principal State Building Code Officer (Access) $0331$ A $1.0$ $56,365$ $1.0$ $60,019$ Principal St Bldg. Code Officer (Plumbing) $0331$ A $1.0$ $56,635$ $1.0$ $59,047$ Principal St Bldg. Code Officer (Buildings) $0331$ A $1.0$ $56,635$ $1.0$ $58,939$ Exec. Director, Energy Coordinator $0131$ A $1.0$ $56,635$ $1.0$ $58,939$ Exec. Director, Energy Coordinator $0131$ A $1.0$ $56,635$ $1.0$ $58,939$ Exec. Director, Energy Coordinator $0131$ A $1.0$ $56,593$ $1.0$ $58,650$ Senior St Bldg. Code Officer (Buildings)	Risk Manager - Insurance	0137 A	1.0	65,875	1.0	68,769
Supervisor Civil Engineer Mech $0335$ A $1.0$ $57,327$ $1.0$ $59,849$ Supervisor Civil Engineer (Mech, Elec, St) $0335$ A $1.0$ $55,931$ $1.0$ $61,059$ Architect, Building Commission $0335$ A $3.0$ $178,621$ $3.0$ $187,107$ Principal Sanitary Engineer $0333$ A $1.0$ $60,896$ $1.0$ $63,596$ Principal Property Management Officer $0832$ A $1.0$ $58,630$ $1.0$ $61,121$ Chief, Capitol Police $0132$ A $1.0$ $60,658$ $1.0$ $63,190$ State Buildings & Grounds Coordinator $0132$ A $1.0$ $60,218$ $1.0$ $62,828$ Chief Distribution Officer $0631$ A $1.0$ $53,206$ $1.0$ $55,498$ Principal State Building Code Officer (Access) $0331$ A $1.0$ $56,365$ $1.0$ $60,019$ Principal St Bldg. Code Officer (Buildings) $0331$ A $1.0$ $56,635$ $1.0$ $59,047$ Principal St Bldg. Code Officer (Plumbing) $0331$ A $1.0$ $56,635$ $1.0$ $58,685$ Principal St Bldg. Code Officer (Electrical) $0331$ A $1.0$ $56,593$ $1.0$ $58,685$ Principal St Bldg. Code Officer (Buildings) $0328$ A $3.0$ $139,681$ $3.0$ $146,685$ Senior St Bldg. Code Officer (Buildings) $0328$ A $3.0$ $139,681$ $3.0$ $146,685$ Senior St Bldg. Code Officer (Access) $0326$ A $1.0$ $51,942$ $1.0$ $54,135$ Program Planner <td< td=""><td>Deputy Chief Division of Public Buildings</td><td>0137 A</td><td>1.0</td><td>72,478</td><td>1.0</td><td>75,620</td></td<>	Deputy Chief Division of Public Buildings	0137 A	1.0	72,478	1.0	75,620
Supervisor Civil Engineer (Mech, Elec, St) $0335$ A $1.0$ $55,931$ $1.0$ $61,059$ Architect, Building Commission $0335$ A $3.0$ $178,621$ $3.0$ $187,107$ Principal Sanitary Engineer $0333$ A $1.0$ $60,896$ $1.0$ $63,596$ Principal Property Management Officer $0832$ A $1.0$ $58,630$ $1.0$ $61,121$ Chief, Capitol Police $0132$ A $1.0$ $60,658$ $1.0$ $63,190$ State Buildings & Grounds Coordinator $0132$ A $1.0$ $60,218$ $1.0$ $62,828$ Chief Distribution Officer $0631$ A $1.0$ $53,206$ $1.0$ $55,498$ Principal State Building Code Officer (Access) $0331$ A $1.0$ $56,365$ $1.0$ $60,019$ Principal St Bldg. Code Officer (Buildings) $0331$ A $1.0$ $56,635$ $1.0$ $59,047$ Principal St Bldg. Code Officer (Plumbing) $0331$ A $1.0$ $56,635$ $1.0$ $58,939$ Exec. Director, Energy Coordinator $0131$ A $1.0$ $56,653$ $1.0$ $58,939$ Exec. Director, Energy Coordinator $0131$ A $1.0$ $58,168$ $1.0$ $60,756$ Assistant State Building & Grounds Coord $0830$ A $1.0$ $54,742$ $1.0$ $57,650$ Senior St Bldg. Code Officer (Buildings) $0328$ A $3.0$ $139,681$ $3.0$ $146,685$ Senior St Bldg. Code Officer (Access) $0326$ A $1.0$ $51,942$ $1.0$ $54,135$ Program Planner $0325$ A </td <td>Executive Secretary, Bldg. Contr Reg Bd.</td> <td>0835 A</td> <td>1.0</td> <td>66,215</td> <td>1.0</td> <td>69,078</td>	Executive Secretary, Bldg. Contr Reg Bd.	0835 A	1.0	66,215	1.0	69,078
Architect, Building Commission $0335$ A $3.0$ $178,621$ $3.0$ $187,107$ Principal Sanitary Engineer $0333$ A $1.0$ $60,896$ $1.0$ $63,596$ Principal Property Management Officer $0832$ A $1.0$ $58,630$ $1.0$ $61,121$ Chief, Capitol Police $0132$ A $1.0$ $60,658$ $1.0$ $63,190$ State Buildings & Grounds Coordinator $0132$ A $1.0$ $60,218$ $1.0$ $62,828$ Chief Distribution Officer $0631$ A $1.0$ $53,206$ $1.0$ $55,498$ Principal State Building Code Officer (Access) $0331$ A $1.0$ $56,365$ $1.0$ $60,019$ Principal St Bldg. Code Officer (Buildings) $0331$ A $2.0$ $112,948$ $2.0$ $117,848$ Principal St Bldg. Code Officer (Plumbing) $0331$ A $1.0$ $56,635$ $1.0$ $59,047$ Principal St Bldg. Code Officer (Electrical) $0331$ A $1.0$ $56,593$ $1.0$ $58,939$ Exec. Director, Energy Coordinator $0131$ A $1.0$ $56,593$ $1.0$ $57,650$ Senior St Bldg. Code Officer (Buildings) $0328$ A $3.0$ $139,681$ $3.0$ $146,685$ Senior St Bldg. Code Officer (Access) $0326$ A $1.0$ $51,942$ $1.0$ $54,135$ Program Planner $0325$ A $1.0$ $42,844$ $1.0$ $44,632$ Assistant Buildings & Grounds Officer $0824$ A $6.0$ $247,198$ $6.0$ $258,075$ Administrative Officer $0124$ A $1$	Supervisor Civil Engineer Mech	0335 A	1.0	57,327	1.0	59,849
Principal Sanitary Engineer0333 A1.060,8961.063,596Principal Property Management Officer0832 A1.058,6301.061,121Chief, Capitol Police0132 A1.060,6581.063,190State Buildings & Grounds Coordinator0132 A1.060,2181.062,828Chief Distribution Officer0631 A1.053,2061.055,498Principal State Building Code Officer (Access)0331 A1.056,3651.060,019Principal St Bldg. Code Officer (Buildings)0331 A2.0112,9482.0117,848Principal St Bldg. Code Officer (Plumbing)0331 A1.056,6351.059,047Principal St Bldg. Code Officer (Electrical)0331 A1.056,6351.058,839Exec. Director, Energy Coordinator0131 A1.058,1681.060,756Assistant State Building & Grounds Coord0830 A1.054,7421.057,650Senior St Bldg. Code Officer (Access)0328 A3.0139,6813.0146,685Senior St Bldg. Code Officer (Access)0326 A1.051,9421.054,135Program Planner0325 A1.042,8441.044,632Assistant Buildings & Grounds Officer0824 A6.0247,1986.0258,075Administrative Officer0124 A1.044,1581.046,624Planner0322 A1.040,6711.042,434<	Supervisor Civil Engineer (Mech, Elec, St)	0335 A	1.0	55,931	1.0	61,059
Principal Property Management Officer $0832$ A $1.0$ $58,630$ $1.0$ $61,121$ Chief, Capitol Police $0132$ A $1.0$ $60,658$ $1.0$ $63,190$ State Buildings & Grounds Coordinator $0132$ A $1.0$ $60,218$ $1.0$ $62,828$ Chief Distribution Officer $0631$ A $1.0$ $53,206$ $1.0$ $55,498$ Principal State Building Code Officer (Access) $0331$ A $1.0$ $56,365$ $1.0$ $60,019$ Principal St Bldg. Code Officer (Buildings) $0331$ A $2.0$ $112,948$ $2.0$ $117,848$ Principal St Bldg. Code Officer (Plumbing) $0331$ A $1.0$ $56,635$ $1.0$ $59,047$ Principal St Bldg. Code Officer (Electrical) $0331$ A $1.0$ $56,593$ $1.0$ $58,685$ Principal St Bldg. Code Officer (Electrical) $0331$ A $1.0$ $56,593$ $1.0$ $58,939$ Exec. Director, Energy Coordinator $0131$ A $1.0$ $54,742$ $1.0$ $57,650$ Senior St Bldg. Code Officer (Buildings) $0328$ A $3.0$ $139,681$ $3.0$ $146,685$ Senior St Bldg. Code Officer (Access) $0326$ A $1.0$ $51,942$ $1.0$ $54,135$ Program Planner $0325$ A $1.0$ $42,844$ $1.0$ $44,632$ Assistant Buildings & Grounds Officer $0824$ A $6.0$ $247,198$ $6.0$ $258,075$ Administrative Officer $0124$ A $1.0$ $40,671$ $1.0$ $42,434$	Architect, Building Commission	0335 A	3.0	178,621	3.0	187,107
Chief, Capitol Police $0132$ A $1.0$ $60,658$ $1.0$ $63,190$ State Buildings & Grounds Coordinator $0132$ A $1.0$ $60,218$ $1.0$ $62,828$ Chief Distribution Officer $0631$ A $1.0$ $53,206$ $1.0$ $55,498$ Principal State Building Code Officer (Access) $0331$ A $1.0$ $56,365$ $1.0$ $60,019$ Principal St Bldg. Code Officer (Buildings) $0331$ A $2.0$ $112,948$ $2.0$ $117,848$ Principal St Bldg. Code Officer (Plumbing) $0331$ A $1.0$ $56,635$ $1.0$ $59,047$ Principal St Bldg. Code Officer (Electrical) $0331$ A $1.0$ $56,635$ $1.0$ $58,685$ Principal St Bldg. Code Officer (Electrical) $0331$ A $1.0$ $56,653$ $1.0$ $58,939$ Exec. Director, Energy Coordinator $0131$ A $1.0$ $58,168$ $1.0$ $60,756$ Assistant State Building & Grounds Coord $0830$ A $1.0$ $54,742$ $1.0$ $57,650$ Senior St Bldg. Code Officer (Buildings) $0328$ A $3.0$ $139,681$ $3.0$ $146,685$ Senior St Bldg. Code Officer (Access) $0326$ A $1.0$ $51,942$ $1.0$ $54,135$ Program Planner $0325$ A $1.0$ $42,844$ $1.0$ $44,632$ Assistant Buildings & Grounds Officer $0824$ A $6.0$ $247,198$ $6.0$ $258,075$ Administrative Officer $0124$ A $1.0$ $40,671$ $1.0$ $42,434$	Principal Sanitary Engineer	0333 A	1.0	60,896	1.0	63,596
State Buildings & Grounds Coordinator $0132$ A $1.0$ $60,218$ $1.0$ $62,828$ Chief Distribution Officer $0631$ A $1.0$ $53,206$ $1.0$ $55,498$ Principal State Building Code Officer (Access) $0331$ A $1.0$ $56,365$ $1.0$ $60,019$ Principal St Bldg. Code Officer (Buildings) $0331$ A $2.0$ $112,948$ $2.0$ $117,848$ Principal St Bldg. Code Officer (Plumbing) $0331$ A $1.0$ $56,635$ $1.0$ $59,047$ Principal St Bldg. Code Officer (Electrical) $0331$ A $1.0$ $56,635$ $1.0$ $58,685$ Principal St Bldg. Code Off (Hearing Officer) $0331$ A $1.0$ $56,593$ $1.0$ $58,939$ Exec. Director, Energy Coordinator $0131$ A $1.0$ $58,168$ $1.0$ $60,756$ Assistant State Building & Grounds Coord $0830$ A $1.0$ $54,742$ $1.0$ $57,650$ Senior St Bldg. Code Officer (Buildings) $0328$ A $3.0$ $139,681$ $3.0$ $146,685$ Senior St Bldg. Code Officer (Access) $0326$ A $1.0$ $51,942$ $1.0$ $54,135$ Program Planner $0325$ A $1.0$ $42,844$ $1.0$ $44,632$ Assistant Buildings & Grounds Officer $0824$ A $6.0$ $247,198$ $6.0$ $258,075$ Administrative Officer $0124$ A $1.0$ $40,671$ $1.0$ $42,434$	Principal Property Management Officer	0832 A	1.0	58,630	1.0	61,121
Chief Distribution Officer0631 A1.053,2061.055,498Principal State Building Code Officer (Access)0331 A1.056,3651.060,019Principal St Bldg. Code Officer (Buildings)0331 A2.0112,9482.0117,848Principal St Bldg. Code Officer (Plumbing)0331 A1.056,6351.059,047Principal St Bldg. Code Officer (Electrical)0331 A1.055,6231.058,685Principal St Bldg. Code Off (Hearing Officer)0331 A1.056,5931.058,939Exec. Director, Energy Coordinator0131 A1.058,1681.060,756Assistant State Building & Grounds Coord0830 A1.054,7421.057,650Senior St Bldg. Code Officer (Buildings)0328 A3.0139,6813.0146,685Senior St Bldg. Code Officer (Access)0326 A1.051,9421.054,135Program Planner0325 A1.042,8441.044,632Assistant Buildings & Grounds Officer0824 A6.0247,1986.0258,075Administrative Officer0124 A1.044,1581.046,624Planner0322 A1.040,6711.042,434	Chief, Capitol Police	0132 A	1.0	60,658	1.0	63,190
Principal State Building Code Officer (Access)0331 A1.056,3651.060,019Principal St Bldg. Code Officer (Buildings)0331 A2.0112,9482.0117,848Principal St Bldg. Code Officer (Plumbing)0331 A1.056,6351.059,047Principal St Bldg. Code Officer (Electrical)0331 A1.055,6231.058,685Principal St Bldg. Code Off (Hearing Officer)0331 A1.056,5931.058,939Exec. Director, Energy Coordinator0131 A1.058,1681.060,756Assistant State Building & Grounds Coord0830 A1.054,7421.057,650Senior St Bldg. Code Officer (Buildings)0328 A3.0139,6813.0146,685Senior St Bldg. Code Officer (Access)0326 A1.051,9421.054,135Program Planner0325 A1.042,8441.044,632Assistant Buildings & Grounds Officer0824 A6.0247,1986.0258,075Administrative Officer0124 A1.044,1581.046,624Planner0322 A1.040,6711.042,434	State Buildings & Grounds Coordinator	0132 A	1.0	60,218	1.0	62,828
Principal St Bldg. Code Officer (Buildings)0331 A2.0112,9482.0117,848Principal St Bldg. Code Officer (Plumbing)0331 A1.056,6351.059,047Principal St Bldg. Code Officer (Electrical)0331 A1.055,6231.058,685Principal St Bldg. Code Off (Hearing Officer)0331 A1.056,5931.058,939Exec. Director, Energy Coordinator0131 A1.058,1681.060,756Assistant State Building & Grounds Coord0830 A1.054,7421.057,650Senior St Bldg. Code Officer (Buildings)0328 A3.0139,6813.0146,685Senior St Bldg. Code Officer (Access)0326 A1.051,9421.054,135Program Planner0325 A1.042,8441.044,632Assistant Buildings & Grounds Officer0824 A6.0247,1986.0258,075Administrative Officer0124 A1.040,6711.042,434	Chief Distribution Officer	0631 A	1.0	53,206	1.0	55,498
Principal St Bldg. Code Officer (Plumbing) $0331$ A $1.0$ $56,635$ $1.0$ $59,047$ Principal St Bldg. Code Officer (Electrical) $0331$ A $1.0$ $55,623$ $1.0$ $58,685$ Principal St Bldg. Code Off (Hearing Officer) $0331$ A $1.0$ $56,593$ $1.0$ $58,939$ Exec. Director, Energy Coordinator $0131$ A $1.0$ $58,168$ $1.0$ $60,756$ Assistant State Building & Grounds Coord $0830$ A $1.0$ $54,742$ $1.0$ $57,650$ Senior St Bldg. Code Officer (Buildings) $0328$ A $3.0$ $139,681$ $3.0$ $146,685$ Senior St Bldg. Code Officer (Access) $0326$ A $1.0$ $51,942$ $1.0$ $54,135$ Program Planner $0325$ A $1.0$ $42,844$ $1.0$ $44,632$ Assistant Buildings & Grounds Officer $0824$ A $6.0$ $247,198$ $6.0$ $258,075$ Administrative Officer $0124$ A $1.0$ $40,671$ $1.0$ $42,434$	Principal State Building Code Officer (Access)	0331 A	1.0	56,365	1.0	60,019
Principal St Bldg. Code Officer (Electrical)0331 A1.055,6231.058,685Principal St Bldg. Code Off (Hearing Officer)0331 A1.056,5931.058,939Exec. Director, Energy Coordinator0131 A1.058,1681.060,756Assistant State Building & Grounds Coord0830 A1.054,7421.057,650Senior St Bldg. Code Officer (Buildings)0328 A3.0139,6813.0146,685Senior St Bldg. Code Officer (Access)0326 A1.051,9421.054,135Program Planner0325 A1.042,8441.044,632Assistant Buildings & Grounds Officer0824 A6.0247,1986.0258,075Administrative Officer0124 A1.044,1581.046,624Planner0322 A1.040,6711.042,434	Principal St Bldg. Code Officer (Buildings)	0331 A	2.0	112,948	2.0	117,848
Principal St Bldg. Code Off (Hearing Officer)0331 A1.056,5931.058,939Exec. Director, Energy Coordinator0131 A1.058,1681.060,756Assistant State Building & Grounds Coord0830 A1.054,7421.057,650Senior St Bldg. Code Officer (Buildings)0328 A3.0139,6813.0146,685Senior St Bldg. Code Officer (Access)0326 A1.051,9421.054,135Program Planner0325 A1.042,8441.044,632Assistant Buildings & Grounds Officer0824 A6.0247,1986.0258,075Administrative Officer0124 A1.044,1581.046,624Planner0322 A1.040,6711.042,434	Principal St Bldg. Code Officer (Plumbing)	0331 A	1.0	56,635	1.0	59,047
Exec. Director, Energy Coordinator0131 A1.058,1681.060,756Assistant State Building & Grounds Coord0830 A1.054,7421.057,650Senior St Bldg. Code Officer (Buildings)0328 A3.0139,6813.0146,685Senior St Bldg. Code Officer (Access)0326 A1.051,9421.054,135Program Planner0325 A1.042,8441.044,632Assistant Buildings & Grounds Officer0824 A6.0247,1986.0258,075Administrative Officer0124 A1.044,1581.046,624Planner0322 A1.040,6711.042,434	Principal St Bldg. Code Officer (Electrical)	0331 A	1.0	55,623	1.0	58,685
Assistant State Building & Grounds Coord0830 A1.054,7421.057,650Senior St Bldg. Code Officer (Buildings)0328 A3.0139,6813.0146,685Senior St Bldg. Code Officer (Access)0326 A1.051,9421.054,135Program Planner0325 A1.042,8441.044,632Assistant Buildings & Grounds Officer0824 A6.0247,1986.0258,075Administrative Officer0124 A1.044,1581.046,624Planner0322 A1.040,6711.042,434	Principal St Bldg. Code Off (Hearing Officer)	0331 A	1.0	56,593	1.0	58,939
Senior St Bldg. Code Officer (Buildings)0328 A3.0139,6813.0146,685Senior St Bldg. Code Officer (Access)0326 A1.051,9421.054,135Program Planner0325 A1.042,8441.044,632Assistant Buildings & Grounds Officer0824 A6.0247,1986.0258,075Administrative Officer0124 A1.044,1581.046,624Planner0322 A1.040,6711.042,434	Exec. Director, Energy Coordinator	0131 A	1.0	58,168	1.0	60,756
Senior St Bldg. Code Officer (Access)0326 A1.051,9421.054,135Program Planner0325 A1.042,8441.044,632Assistant Buildings & Grounds Officer0824 A6.0247,1986.0258,075Administrative Officer0124 A1.044,1581.046,624Planner0322 A1.040,6711.042,434	Assistant State Building & Grounds Coord	0830 A	1.0	54,742	1.0	57,650
Program Planner0325 A1.042,8441.044,632Assistant Buildings & Grounds Officer0824 A6.0247,1986.0258,075Administrative Officer0124 A1.044,1581.046,624Planner0322 A1.040,6711.042,434	Senior St Bldg. Code Officer (Buildings)	0328 A	3.0	139,681	3.0	146,685
Assistant Buildings & Grounds Officer0824 A6.0247,1986.0258,075Administrative Officer0124 A1.044,1581.046,624Planner0322 A1.040,6711.042,434	Senior St Bldg. Code Officer (Access)	0326 A	1.0	51,942	1.0	54,135
Administrative Officer0124 A1.044,1581.046,624Planner0322 A1.040,6711.042,434	Program Planner	0325 A	1.0	42,844	1.0	44,632
Planner0322 A1.040,6711.042,434	Assistant Buildings & Grounds Officer	0824 A	6.0	247,198	6.0	258,075
	Administrative Officer	0124 A	1.0	44,158	1.0	46,624
Assistant Administrative Officer 0221 A 10 20 452 10 40 112	Planner	0322 A	1.0	40,671	1.0	42,434
Assistant Auministrative Officer $0.321$ A $1.0$ $38,452$ $1.0$ $40,113$	Assistant Administrative Officer	0321 A	1.0	38,452	1.0	40,113
Supervising Preaudit Clerk 0321 A 1.0 35,937 1.0 38,672	Supervising Preaudit Clerk	0321 A	1.0	35,937	1.0	38,672
Energy Conservation Technician 0302 A 1.0 36,387 1.0 38,573	Energy Conservation Technician	0302 A	1.0	36,387	1.0	38,573
Building Construction Inspector 0820 A 1.0 35,876 1.0 37,451	Building Construction Inspector	0820 A	1.0	35,876	1.0	37,451
Capitol Police Officer 0319 A 44.0 1,465,808 44.0 1,544,844	Capitol Police Officer	0319 A	44.0	1,465,808	44.0	1,544,844
Enforcement Aide0319 A2.062,2892.068,013	Enforcement Aide	0319 A	2.0	62,289	2.0	68,013

## **Department of Administration Central Services**

		F	Y 2001	F	Y 2002
	<u>Grade</u>	FTE	Cost	FTE	Cost
Building Superintendent	0818 A	1.0	32,194	1.0	33,608
Asst. Property Manager	0317 A	1.0	35,074	1.0	36,867
Sr. Fireperson (H.P.)	0316 A	3.0	100,520	3.0	104,871
Landscape Technician	0316 A	2.0	60,399	2.0	63,946
Principal Janitor	0315 A	2.0	59,014	2.0	62,083
Painter	0314 G	1.0	30,978	1.0	32,711
Senior Janitor	0312 A	3.0	88,688	3.0	92,684
Fireperson	0311 A	2.0	53,429	2.0	56,234
Word Processing Typist	0310 A	3.0	81,724	3.0	85,431
Janitor	0309 A	8.5	231,225	8.5	241,866
Laborer	0308 G	4.0	104,250	4.0	109,139
Watchperson	0307 A	3.0	84,947	3.0	90,004
Cleaner (Public Buildings)	0307 A	1.0	15,599	1.0	16,246
Subtotal		126.5	\$5,158,660	126.5	\$5,420,306
Unclassified					
Project Manager	0830 A	1.0	59,166	1.0	61,790
Supervisor of Management Services	0329 A	1.0	56,818	1.0	59,227
Principal Planning and Program Specialist	0G28 A	1.0	56,439	1.0	59,126
Principal Planning and Program Specialist	0128 A	1.0	54,948	1.0	57,307
Special Projects Coordinator	0127 A	1.0	57,547	1.0	59,996
Associate Executive Assistant	0126 A	1.0	48,932	1.0	51,225
Monitor & Evaluation Specialist	0123 A	2.0	84,560	2.0	88,177
Special Project Manager	0122 A	1.0	39,928	1.0	41,683
Executive Secretary (State Prop Comm)	0821 A	1.0	41,826	1.0	43,617
Executive Secretary	0119 A	1.0	38,639	1.0	40,296
Assistant Electronic Computer Programmer	0118 A	1.0	37,685	1.0	39,655
Administrative Assistant	0113 A	1.0	31,881	1.0	33,242
Principal Clerk Typist	0110 A	1.0	26,664	1.0	27,838
Subtotal		14.0	\$635,033	14.0	\$663,179
Overtime			147,176		116,150
Turnover			(45,465)		(77,391)
Cost Allocation to Internal Service Funds			(55,296) (16)		(79,763)
<b>Total Salaries</b>		140.5	\$5,840,108	140.5	\$6,042,481

#### Department of Administration Central Services

		F	Y 2001	F	Y 2002
	<b>Grade</b>	FTE	Cost	FTE	Cost
Benefits					
Retirement			503,833		464,032
Medical			932,415		1,034,146
Medical Benefits Salary Disbursement			13,624		12,869
FICA			450,256		459,538
Holiday Pay			34,003		26,000
Payroll Accrual			-		28,226
Contract Stipends			10,206		8,500
<b>Total Salaries and Benefits</b>		140.5	7,784,445	140.5	8,075,792
Cost Per FTE Position			55,405		57,479
Statewide Benefit Assessment			178,757		186,086
Payroll Costs		140.5	\$7,963,202	140.5	\$8,261,878
Purchased Services					
Architect/Engineering Services			20,676		-
Buildings and Grounds Maintenance			1,091,560		1,131,000
Security Services			260		-
Management/Audit Services			100,000	(17)	-
Miscellaneous Special Services			24,000	(18)	-
Total			\$1,236,496		\$1,131,000
<b>Total Personnel</b>		140.5	\$9,199,698	140.5	\$9,392,878
Distribution by Source of Funds					
General Revenue		124.8	8,205,288	124.4	8,464,479
Federal Funds		14.8	940,108	15.1	871,445
Restricted Receipts		1.0	54,302	1.0	56,954
<b>Total: All Funds</b>		140.5	\$9,199,698	140.5	\$9,392,878

# Department of Administration Office of Library and Information Services

		FY 2001		F	Y 2002
	Grade	FTE	Cost	FTE	Cost
Library Program Manager II	0141 A	1.0	69,546	1.0	63,501 <sup>(19)</sup>
Chief, Office of Systems Planning	0138 A	1.0	69,662	1.0	76,029
Library Program Manager I	0137 A	2.0	126,318	2.0	133,946
Assistant Chief of Strategic Planning	0137 A	2.0	143,562	2.0	153,068
Chief of Research & Analysis	0134 A	1.0	61,519	1.0	64,247
Manager, Geographic Information Systems	0132 A	1.0	52,238	1.0	54,535
Library Program Specialist III	0032 A	4.0	229,256	4.0	239,523
Supervising Planner	0831 A	4.0	224,157	4.0	237,032
Principal Environmental Planner	0829 A	1.0	39,154	1.0	40,890
Principal Systems Analyst	0829 A	1.0	54,080	1.0	56,396
Principal Planner	0829 A	4.0	184,003	4.0	195,681
Prinicpal Planner	0029 A	1.0	48,716	1.0	50,856
Technical Support Specialist I (Unix)	0328 A	1.0	51,176	1.0	53,382
Chief Implementation Aide	0128 A	1.0	50,503	1.0	52,689
Principal Research Technician	0827 A	1.0	37,751	1.0	40,947
Supervising Draftsperson	0827 A	1.0	49,643	1.0	51,785
Senior Planner	0326 A	4.0	183,392	4.0	191,135
Senior Housing Specialist	0326 A	1.0	46,734	1.0	48,783
Geographic Info Systems Specialists	0326 A	1.0	35,497	1.0	38,218
Library Program Specialist I	0024 A	2.0	74,322	2.0	79,113
Supervisor of Inst Library Svs (SLS)	0024 A	1.0	42,161	1.0	43,883
Supervisor of Media Services	0024 A	1.0	46,500	1.0	48,367
Supervisor, Reference & Info. Services	0124 A	1.0	46,812	1.0	48,674
Senior Draftsperson	0323 A	1.0	39,287	1.0	42,545
Implementation Aide	0322 A	1.0	39,916	1.0	41,641
Senior Computer Operator (OIP)	0322 A	1.0	36,553	1.0	39,548
Information Services Technician II	0320 A	6.0	208,309	6.0	221,247
Information Services Technician II	0316 A	2.0	59,384	2.0	61,972
Supervisor, Central Mail Services	0816 A	1.0	32,322	1.0	34,319
Customer Service Specialist	0315 A	1.0	32,044	1.0	33,667
Tab Equipment Operator (REM RAND)	0313 A	1.0	30,490	1.0	31,853
Junior Computer Operator (OIP)	0313 A	3.0	78,180	3.0	82,147
Senior Word Processing Typist	0312 A	1.0	29,842	1.0	31,150
Subtotal		56.0	\$2,553,029	56.0	\$2,682,769

### Department of Administration Office of Library and Information Services

		FY 2001		FY 2002		
	Grade	FTE	Cost	FTE	Cost	
Unclassified						
Chief Information Officer	0848 A	1.0	104,999	1.0	109,617	
Policy Analyst	0833 A	1.0	58,531	1.0	61,106	
Subtotal		2.0	\$163,530	2.0	\$170,723	
Overtime			9,744		-	
Turnover			(63,605)		(55,096)	
Cost Allocation to Internal Service Fund			(51,296) (20)		(61,996) (20)	
<b>Total Salaries</b>		58.0	\$2,611,402	58.0	\$2,736,400	
Benefits						
Retirement			230,249		214,259	
Medical			310,164		354,870	
Medical Benefits Salary Disbursement			5,356		5,039	
FICA			198,306		208,599	
Payroll Accrual			-		13,056	
<b>Total Salaries and Benefits</b>		58.0	3,355,477	58.0	3,532,223	
Cost Per FTE Position			57,853		60,900	
Statewide Benefit Assessment			81,692		85,922	
Payroll Costs		58.0	\$3,437,169	58.0	\$3,618,145	
Purchased Services						
Educational/Professional/Art Services			34,586		34,586	
Management/Audit Services			5,715		-	
Miscellaneous Special Services			388,221 (21)		387,162 (21)	
Total			\$428,522		\$421,748	
<b>Total Personnel</b>		58.0	\$3,865,691	58.0	\$4,039,893	

### Department of Administration Office of Library and Information Services

		F	Y 2001	FY 2002		
	<u>Grade</u>	FTE	Cost	FTE	Cost	
<b>Distribution by Source of Funds</b>						
General Revenue	35.5	40.3	2,459,107	38.2	2,499,205	
Federal Funds	12.0	8.9	770,377	9.9	816,691	
Restricted Receipts	-	-	5,830	-	5,830	
Other Funds	10.5	8.8	630,377	9.9	718,167	
Total: All Funds		58.0	\$3,865,691	58.0	\$4,039,893	

# Department of Administration General

		FY	2001		FY	Z <b>2002</b>
	<b>Grade</b>	FTE	Cost		FTE	Cost
Classified						
Housing Commission Coordinator	0126 A	4.0	139,871		4.0	150,604
Subtotal	012071	<b>4.0</b>	<b>\$139,871</b>		<b>4.0</b>	\$150,604
			1 ) -			1 )
<b>Total Salaries</b>		4.0	\$139,871		4.0	\$150,604
Benefits						
Retirement			12,379			11,792
Medical			32,296			35,844
FICA			23,791			11,521
Payroll Accrual			-			722
<b>Total Salaries and Benefits</b>		4.0	\$208,337		4.0	\$210,483
Cost Per FTE Position			52,084			52,621
Statewide Benefit Assessment			4,393			4,729
Payroll Costs		4.0	\$212,730		4.0	\$215,212
Purchased Services						
Architect/Engineering Services			20,000			20,000
Educational/Professional/Art Services			12,500			-
Legal Services			18,000			3,000
Management/Audit Services			828,976	(22)		458,189
Special Clerical Services			49,232			-
Total			\$928,708			\$481,189
<b>Total Personnel</b>		4.0	\$1,141,438		4.0	\$696,401

# Department of Administration General

		FY 2001		FY 2002	
	<u>Grade</u>	FTE	Cost	FTE	Cost
<b>Distribution by Source of Funds</b>					
General Revenue		4.0	1,121,438	4.0	676,401
Restricted Receipts		-	20,000	-	20,000
Total: All Funds		4.0	\$1,141,438	4.0	\$696,401

## **Department of Administration Internal Service Programs**

#### Information Processing Internal Service Fund

		FY 2001		FY	2002
	<b>Grade</b>	FTE	Cost	FTE	Cost
Classified					
AD, Central Information Management	0143 A	1.0	84,856	1.0	88,584
Information Processing Officer	0142 A	3.0	256,484	3.0	268,091
Assistant Director-for-Special Projects	0141 A	1.0	70,604	2.0	138,886 (24)
Deputy Information Processing Officer	0139 A	1.0	77,667	1.0	81,027
Technical Support Manager (DOA)	0138 A	5.0	359,310	6.0	432,548 (24)
Technical Support Manager (UNIX)	0138 A	2.0	128,009	2.0	127,891
Information Systems Group Coordinator	0138 A	1.0	75,102	1.0	78,350
Programmer/Analyst Manager	0138 A	7.0	519,546	7.0	545,940
Programmer/Analyst III (COBAL/CI)	0835 A	4.0	248,944	4.0	270,461
Programmer/Analyst III (SQL/UNX)	0835 A	3.0	184,706	3.0	202,218
Programmer/Analyst III (Oracle)	0835 A	1.0	63,961	1.0	69,145
Tech Support Spec III (UNIX/NTWK)	0135 A	3.0	178,645	4.0	245,108 (24)
Programmer Analyst II (COBOL)	0332 A	1.0	53,796	1.0	56,019
Technical Support Specialist II (UNIX/NT)	0332 A	4.0	204,674	4.0	219,292
Programmer/Analyst II (SQL/UNIX)	0332 A	4.0	209,074	4.0	225,972
Programmer/Analyst I (ADBS/NATL)	0332 A	2.0	100,415	2.0	110,486
Program/Analyst II (COBOL/CIC)	0332 A	7.0	381,172	7.0	408,047
Principal Programmer/Analyst (OIP)	0331 A	1.0	55,409	1.0	57,839
Chief Implementation Aide	0828 A	1.0	48,706	1.0	51,889
Technical Support Specialist I (UNIX/NT)	0328 A	5.0	221,130	6.0	275,498 (24)
Programmer/Analyst I (SQL/UNIX)	0328 A	5.0	226,186	5.0	239,427
Programmer/Analyst I (COBOL/CICS)	0328 A	5.0	229,243	5.0	242,955
Assistant Supervising Computer Operator	0827 A	4.0	199,747	4.0	208,242
Senior Mgmt & Methods Analyst	0325 A	1.0	43,097	1.0	47,551
Principal Computer Operator (OIP)	0324 A	2.0	79,972	3.0	121,239 (24)
Senior Computer Operator (OIP)	0322 A	4.0	140,169	4.0	153,943
Data Entry Unit Operator	0822 A	1.0	40,649	1.0	42,411
Computer Operator (OIP)	0316 A	3.0	91,850	3.0	97,945
Information Services Technician I	0316 A	2.0	59,962	2.0	63,273
Customer Service Specialist I	0315 A	3.0	93,329	3.0	99,620
Data Control Clerk	0315 A	1.0	32,611	1.0	34,040
Senior Data Entry Operator (OIP)	0314 A	1.0	30,517	1.0	31,856
Asst Administrator Officer	0314 A	1.0	24,425	1.0	25,508
Senior Reconciliation Clerk	0314 A	1.0	30,249	1.0	31,856
Junior Computer Operator (OIP)	0313 A	3.0	74,614	3.0	78,801

## **Department of Administration Internal Service Programs**

#### Information Processing Internal Service Fund

<u> </u>		FY 2001		F	Y 2002
	Grade	FTE	Cost	FTE	Cost
Sr. Word Processing Typist	0312 A	3.0	87,301	3.0	91,077
Motor Equipment Operator	0311 G	1.0	23,983	1.0	25,047
Data Entry Operator	0310 A	2.0	46,154	2.0	48,539
Clerk Typist	0307 A	1.0	25,433	1.0	26,550
Subtotal		101.0	5,101,701	106.0	5,663,172
Overtime			186,396		314,700
Turnover			(67,115)		(158,539)
Cost Allocation from Central Mailroom			51,296 (20)		61,996 (20)
Cost Allocation from Central Management			42,936 <sup>(2)</sup>		45,559 <sup>(2)</sup>
<b>Total Salaries</b>		101.0	\$5,315,214	106.0	\$5,926,888
Benefits					
Retirement			453,898		439,433
Medical			685,077		752,950
Medical Benefits Salary Disbursement			6,877		6,622
FICA			406,749		451,694
Holiday Pay			17,610		17,300
Payroll Accrual			-		26,626
<b>Total Salaries and Benefits</b>		101.0	\$6,885,425	106.0	\$7,621,513
Cost Per FTE Position			68,173		71,901
Statewide Benefit Assessment			161,042		176,222
Payroll Costs		101.0	\$7,046,467	106.0	\$7,797,735

## **Department of Administration Internal Service Programs**

#### Information Processing Internal Service Fund

		FY 2001		F	Y 2002
	<b>Grade</b>	FTE	Cost	FTE	Cost
Purchased Services					
Educational/Professional/Art Services			18,873		30,000
Buildings and Ground Maintenance			9,920		8,900
Management/Audit Services			112,150		100,000
Miscellaneous Special Services			541,078		557,300
Total			\$682,021		\$696,200
<b>Total Personnel</b>		101.0	\$7,728,488	106.0	\$8,493,935
Distribution by Source of Funds					
Internal Service Funds		101.0	7,728,488	106.0	8,493,935
Total: All Funds		101.0	\$7,728,488	106.0	\$8,493,935

# Department of Business Regulation Agency Summary

	FY 2001		FY 2002		
	FTE	Cost	FTE	Cost	
Distribution by Category					
Classified	99.0	4,883,257	99.0	5,264,867	
Unclassified	12.0	680,465	12.0	660,834	
Turnover	-	(176,922)	-	(249,009)	
Total Salaries	111.0	5,386,800	111.0	5,676,692	
Benefits					
Retirement		463,503		442,901	
Medical		674,665		743,120	
Medical Benefits Salary Disbursement		10,790		9,490	
FICA		409,500		431,154	
Payroll Accrual		-		25,951	
<b>Total Salaries and Benefits</b>	111.0	\$6,945,258	111.0	\$7,329,308	
Cost Per FTE Position		62,570		66,030	
Statewide Benefit Assessment		169,569		178,245	
Payroll Costs	111.0	\$7,114,827	111.0	\$7,507,553	
Purchased Services					
Security Services		2,400		2,400	
Legal Services		50,000		50,000	
Management/Audit Services		275,000		275,000	
Special Clerical Services		5,200		5,200	
Miscellaneous Special Services		6,980		6,980	
Total		\$339,580		\$339,580	
Total Personnel	111.0	\$7,454,407	111.0	\$7,847,133	
Distribution by Source of Funds					
General Revenue	109.5	7,104,689	109.5	7,493,193	
Restricted Receipts	1.5	349,718	1.5	353,940	

# Department of Business Regulation Agency Summary

		FY 2001	FY 2002		
	FTE	Cost	FTE	Cost	
Total: All Funds	111.0	\$7,454,407	111.0	\$7,847,133	

# Department of Business Regulation Central Management

		F	Y 2001		F	Y 2002
	Grade	FTE	Cost	-	FTE	Cost
Classified						
Deputy Director	0144 A	1.0	97,225	(1)	1.0	102,664
Chief of Legal Services	0139 A	1.0	56,214	(2)	1.0	62,299
Deputy Chief of Legal Services	0137 A	3.0	141,297	(2,3)	3.0	178,315
Budget Administrator	0134 A	1.0	49,290		1.0	53,478
Chief, Data Operations	0133 A	1.0	48,749		1.0	53,552
Supervisor, Computer Operations	0128 A	1.0	39,238		1.0	42,594
Supervising Employee Relations Officer	0128 A	1.0	45,106	(4)	1.0	48,736
Technical Staff Assistant	0120 A	1.0	35,305		1.0	37,780
Licensing Aide - Bus. Reg.	0015 A	1.0	29,187		1.0	31,004
Paralegal Aide	0014 A	1.0	24,805		1.0	26,406
Subtotal		12.0	\$566,416		12.0	\$636,828
Unclassified						
Director, Dpt of Business Regulation	0945 K	1.0	96,728		1.0	101,102
Executive Counsel	0145 A	1.0	61,937		1.0	68,155
Principal Planning & Program Specialist	0828 A	1.0	44,132		1.0	48,096
Administrative Officer	0822 A	1.0	37,558		1.0	41,206
Executive Secretary	0819 A	1.0	32,340		1.0	33,802
Subtotal		5.0	272,695		5.0	292,361
Turnover			(40,088)			(44,380)
<b>Total Salaries</b>		17.0	\$799,023		17.0	\$884,809
Benefits						
Retirement			70,719			69,280
Medical			95,448			95,655
Medical Benefits Salary Disbursement			3,900			3,900
FICA			59,193			65,494
Payroll Accrual			-			4,048
<b>Total Salaries and Benefits</b>		17.0	\$1,028,283		17.0	\$1,123,186

# Department of Business Regulation Central Management

		FY 2001		F	Y 2002
	Grade	FTE	Cost	FTE	Cost
Cost Per FTE Position			60,487		66,070
Statewide Benefit Assessment			25,094		27,782
Payroll Costs		17.0	\$1,053,377	17.0	\$1,150,968
Purchased Services					
Security Services			2,400		2,400
Special Clerical Services			100		100
Miscellaneous Special Services			1,915		1,915
Total			\$4,415		\$4,415
<b>Total Personnel</b>		17.0	\$1,057,792	17.0	\$1,155,383
<b>Distribution by Source of Funds</b> General Revenue		17.0	1,057,792	17.0	1,155,383
		17.0	1,001,172	17.0	1,100,000
<b>Total: All Funds</b>		17.0	\$1,057,792	17.0	\$1,155,383

### Department of Business Regulation Banking Regulation

		F	Y 2001		F	Y 2002
	<u>Grade</u>	FTE	Cost	F	ГЕ	Cost
Classified						
Assoc Dir. & Superintendent of Banking	0141 A	1.0	83,766		1.0	88,073
State Chief Bank Examiner	0139 A	1.0	76,151		1.0	79,544
Supervisor of Examinations	0037 A	1.0	67,648		1.0	70,420
Assistant Supervisor of Examinations	0035 A	4.0	256,271	4	4.0	270,534
Principal License Exam-Banking	0031 A	1.0	59,442		1.0	61,868
Senior Bank Examiner	0028 A	4.0	189,350	2	4.0	199,688
Bank Examiner	0024 A	3.0	100,041	(5)	3.0	111,242
Systems Analyst	0024 A	1.0	39,008		1.0	42,020
Licensing Aide-Business Regulation	0015 A	1.0	28,034		1.0	29,982
Subtotal		17.0	\$899,711	17	7.0	\$953,371
Unclassified						
Administrative Officer	0822 A	1.0	41,384	-	1.0	45,024
Turnover			(56,583)			-
<b>Total Salaries</b>		18.0	\$884,512	18	8.0	\$998,395
Benefits						
Retirement			78,280			78,174
Medical			88,072			112,137
Medical Benefits Salary Disbursement			2,600			2,600
FICA			67,519			76,136
Payroll Accrual			-			4,576
<b>Total Salaries and Benefits</b>		18.0	\$1,120,983	18	8.0	\$1,272,018
Cost Per FTE Position			62,277			70,668
Statewide Benefit Assessment			27,774			31,349
Payroll Costs		18.0	\$1,148,757	18	8.0	\$1,303,367

### Department of Business Regulation Banking Regulation

		F	Y 2001	FY 2002			
	<b>Grade</b>	FTE	Cost	FTE	Cost		
Purchased Services							
Special Clerical Services			900		900		
Miscellaneous Special Services			700		700		
Total			\$1,600		\$1,600		
<b>Total Personnel</b>		18.0	\$1,150,357	18.0	\$1,304,967		
<b>Distribution by Source of Funds</b> General Revenue		18.0	1,150,357	18.0	1,304,967		
<b>Total: All Funds</b>		18.0	\$1,150,357	18.0	\$1,304,967		

### **Department of Business Regulation Securities Regulation**

		FY 2001			FY	2002
	<u>Grade</u>	FTE	Cost	_	FTE	Cost
Classified						
Assoc. Dir. & Superintendent of Securities	0141 A	1.0	75,764		1.0	81,177
Chief Securities Examiner	0137 A	1.0	50,030		1.0	57,662
Securities Examiner	0024 A	5.0	181,196	(6)	5.0	192,500
Assistant Administrative Officer	0021 A	1.0	39,030		1.0	40,781
Licensing Aide-Business Regulation	0015 A	2.0	61,572		2.0	64,863
Subtotal		10.0	\$407,592		10.0	\$436,983
Turnover			(3,312)			(38,423)
<b>Total Salaries</b>		10.0	\$404,280		10.0	\$398,560
Benefits						
Retirement			35,779			31,208
Medical			74,388			74,658
FICA			30,926			30,490
Payroll Accrual			-			1,827
<b>Total Salaries and Benefits</b>		10.0	545,373		10.0	536,743
Cost Per FTE Position			54,537			53,674
Statewide Benefit Assessment			12,697			12,516
Payroll Costs		10.0	\$558,070		10.0	\$549,259
Purchased Services						
Miscellaneous Special Services			500			500
<b>Total Personnel</b>		10.0	\$558,570		10.0	\$549,759
<b>Distribution by Source of Funds</b> General Revenue		10.0	558,570		10.0	549,759
Total: All Funds		10.0	\$558,570		10.0	\$549,759

## Department of Business Regulation Commercial Licensing and Regulation

		FY 2001			FY	Z <b>2002</b>	
	<b>Grade</b>	FTE	Cost	-	FTE	Cost	
Classified							
Associate Dir., Comm. Lic & Regulation	0141 A	1.0	81,195		1.0	84,867	
Administrator - Real Estate	0135 A	1.0	67,238		1.0	70,256	
Chief Auto Body, Wrecking & Salvage Yds.	0033 A	1.0	57,130		1.0	60,310	
Chief Licensing Exam-Div. Lic. & Cons. Pro	0033 A	1.0	62,096		1.0	64,904	
Chief Public Protection Inspector	0132 A	1.0	59,012		1.0	62,354	
Chief of Liquor Inspections	0030 A	1.0	54,409	(7)	1.0	56,849	
Administrative Officer	0124 A	1.0	33,998		1.0	36,556	
Licensing Aide-Business Regulation	0015 A	6.0	164,339	(8)	6.0	176,588	
Subtotal		13.0	\$579,417		13.0	\$612,684	
Unclassified							
Administrator	0822 A	1.0	31,998	(9)	_	_	(10)
Secretary	0814 A	1.0	25,796		_	_	(10)
Subtotal	001-11	<b>2.0</b>	57,794				
Turnover			(14,957)			(71,351)	
<b>Total Salaries</b>		15.0	\$622,254		13.0	\$541,333	
Benefits							
Retirement			55,072			42,385	
Medical			96,258			84,770	
FICA			47,601			41,371	
Payroll Accrual			-			2,451	
<b>Total Salaries and Benefits</b>		15.0	\$821,185		13.0	\$712,310	
Cost Per FTE Position			54,746			54,793	
Statewide Benefit Assessment			19,544			16,997	
Payroll Costs		15.0	\$840,729		13.0	\$729,307	

## Department of Business Regulation Commercial Licensing and Regulation

	FY 2001			FY	Z 2002
	<u>Grade</u>	FTE	Cost	FTE	Cost
Purchased Services					
Purchased Services					
Legal Services			50,000		-
Special Clerical Services			4,000		-
Miscellaneous Special Services			220		220
Total			\$54,220		\$220
<b>Total Personnel</b>		15.0	\$894,949	13.0	\$729,527
Distribution by Source of Funds					
General Revenue		15.0	894,949	13.0	729,527
		13.0	074,747	13.0	129,321
<b>Total: All Funds</b>		15.0	\$894,949	13.0	\$729,527

### Department of Business Regulation Racing and Athletics

		FY 2001		FY	¥ 2002
	<u>Grade</u>	FTE	Cost	FTE	Cost
Classified					
Associate Director, Racing & Athletics	0141 A	1.0	85,073	1.0	88,900
Pari-Mutual Operations Specialist	0326 A	4.0	184,091	4.0	192,234
Racing & Athletics Division Judge	0123 A	1.0	33,203	1.0	36,290
Subtotal		6.0	\$302,367	6.0	\$317,424
Unclassified					
Chief Auditor of Jai Alai			13,859		14,486
Assistant Auditor (Jai Alai)			10,915		11,409
Mutual Monitor (Jai Alai)			30,194		31,560
State Inspector-Racing & Athletics			120,849		126,314
Subtotal			\$175,817		\$183,769
Turnover			(10,124) (11	1)	(27,398)
<b>Total Salaries</b>		6.0	\$468,060	6.0	\$473,795
Benefits					
Retirement			28,184		35,518
Medical			34,087		38,360
Medical Benefits Salary Disbursement			2,600		1,300
FICA			35,579		35,952
Payroll Accrual			-		2,171
<b>Total Salaries and Benefits</b>		6.0	\$568,510	6.0	\$587,096
Cost Per FTE Position			62,646		65,743
Statewide Benefit Assessment			14,696		14,877
Payroll Costs		6.0	\$583,206	6.0	\$601,973
Purchased Services					
Special Clerical			200		200
Miscellaneous Special Services			45		45
Total			\$245		\$245
<b>Total Personnel</b>		6.0	\$583,451	6.0	\$602,218

### Department of Business Regulation Racing and Athletics

	FY 2001		Z <b>2001</b>	FY	Y 2002	
	Grade	<u>FTE</u>	Cost	<u>FTE</u>	Cost	
Distribution by Source of Funds						
General Revenue		6.0	583,451	6.0	602,218	
Total: All Funds		6.0	\$583,451	6.0	\$602,218	

### Department of Business Regulation Insurance Regulation

		F	Y 2001		F	Y 2002
	<u>Grade</u>	FTE	Cost	_	FTE	Cost
Classified						
Associate Director & Superintendent of Ins.	0141 A	1.0	85,932		1.0	89,746
Chief Insurance Examiner	0139 A	1.0	75,300		1.0	79,147
Deputy Chief Insurance Examiner	0038 A	1.0	74,261		1.0	78,599
Chief, Life, Accident & Health Ins. Analyst	0137 A	1.0	73,072		1.0	76,219
Chief Property & Casualty Insurance Analyst	0137 A	1.0	70,352		1.0	73,363
Insurance Examiner-In-Charge	0036 A	7.0	455,975		7.0	483,985
Principal Market Conduct Examiner	0031 A	1.0	52,403		1.0	54,586
Principal Insurance Examiner	0031 A	4.0	214,955		4.0	227,939
Prin. Ins. Examiner-EDP & Auto Systems	0031 A	1.0	48,449		1.0	53,862
Principal Licensing Examiner	0031 A	1.0	52,403		1.0	54,586
Senior Insurance Rate Analyst	0031 A	4.0	223,590		4.0	232,961
Senior Licensing Insurance Examiner	0028 A	1.0	50,551		1.0	52,683
Senior Market Conduct Examiner	0028 A	2.0	91,490		2.0	95,394
Senior Insurance Examiner	0028 A	3.0	139,737		3.0	146,105
Insurance Rate Analyst (Health)	0028 A	2.0	84,510		2.0	88,472
Licensing Coordinator (Ind. Prod, Appaisers & A	0128 A	1.0	39,565		1.0	44,287
Market Conduct Examiner	0024 A	1.0	37,800		1.0	40,124
Insurance Examiner	0024 A	1.0	33,060	(12)	1.0	38,185
Administrative Officer	0024 A	1.0	43,554		1.0	45,472
Assistant Administrative Officer	0021 A	1.0	39,157		1.0	40,861
Licensing Aide-Business Regulation	0015 A	4.0	116,124		4.0	122,353
Telephone Operator	0010 A	1.0	25,514		1.0	26,638
Subtotal		41.0	\$2,127,754		41.0	\$2,245,567
Unclassified						
Senior Field Auditor	0822 A	1.0	38,109		1.0	39,788
Accountant	0818 A	1.0	28,438	(13)	1.0	30,413
Administrative Secretary	0816 A	1.0	35,630		1.0	37,142
Confidential Stenographer Secretary	0814 A	1.0	30,598		1.0	32,337
Subtotal		4.0	\$132,775		4.0	\$139,680
Turnover			(51,858)			(65,597)
<b>Total Salaries</b>		45.0	\$2,208,671		45.0	\$2,319,650
Benefits						
Retirement			195,469			181,627
Medical			286,412			320,146

### Department of Business Regulation Insurance Regulation

		FY 2001		F	Y 2002
	<u>Grade</u>	FTE	Cost	FTE	Cost
Medical Benefits Salary Disbursement FICA			1,690 168,682		1,690 177,109
Payroll Accrual			-		10,602
<b>Total Salaries and Benefits</b>		45.0	\$2,860,924	45.0	\$3,010,824
Cost Per FTE Position			63,576		66,907
Statewide Benefit Assessment			69,764		72,835
Payroll Costs		45.0	\$2,930,688	45.0	\$3,083,659
Purchased Services					
Management/Audit Services			275,000		275,000
Miscellaneous Special Services			3,600		3,600
Total			\$278,600		\$278,600
<b>Total Personnel</b>		45.0	\$3,209,288	45.0	\$3,362,259
Distribution by Source of Funds					
General Revenue		43.5	2,859,570	43.5	3,008,319
Restricted Receipts		1.5	349,718	1.5	353,940
Total: All Funds		45.0	\$3,209,288	45.0	\$3,362,259

#### Department of Business Regulation Board of Accountancy

			FY 2001		FY 2002		
		<b>Grade</b>	FTE	Cost	FTE	Cost	
	Classified						
Administrator			-	-	1.0	34,519	
Secretary					1.0	27,491	
	Subtotal		-	-	2.0	\$62,010	
Turnover				-		(1,860)	
r	Total Salaries		-	-	2.0	\$60,150	
Benefits							
Retirement				-		4,709	
Medical				-		17,394	
FICA				-		4,602	
Payroll Accrua	1			-		276	
Total S	alaries and Benefits		-	-	2.0	\$87,131	
Cost Per FTE F	Position					43,566	
Statewide Bene	efit Assessment			-		1,889	
]	Payroll Costs		-	-	2.0	\$89,020	
Purchased Ser	vices						
Legal Service	es			-		50,000	
Special Cleric	cal Services			-		4,000	
	Total					\$54,000	
Т	otal Personnel		-	-	2.0	\$143,020	
Distribution b	y Source of Funds						
General Reve	enue		-	-	2.0	143,020	
T	otal: All Funds		-	-	2.0	\$143,020	

# Department of Labor and Training Agency Summary

	FY 2001		FY 2002		
	FTE	Cost	FTE	Cost	
Distribution by Category					
Classified	530.0	21,695,655	527.5	22,740,736	
Unclassified	31.0	1,613,469	30.5	1,672,194	
Overtime		263,900		225,000	
Turnover		(49,958)		(117,538)	
Cost Allocation to Other Program	(52.6)	(2,117,783)	(32.0)	(1,359,169)	
Cost Allocation from Other Program	52.6	2,117,783	32.0	1,359,169	
<b>Total Salaries</b>	561.0	\$23,523,066	558.0	\$24,520,392	
Benefits					
Retirement		2,051,295		1,900,866	
Medical		3,674,697		4,054,454	
Medical Benefits Salary Disbursement		24,449		24,558	
FICA		1,779,982		1,860,462	
Payroll Accrual		-		109,454	
<b>Total Salaries and Benefits</b>	561.0	\$31,053,489	558.0	\$32,470,186	
Cost Per FTE Position		55,354		58,190	
Statewide Benefit Assessment		726,062		757,558	
Payroll Costs	561.0	\$31,779,551	558.0	\$33,227,744	
Purchased Services					
Medical Services		1,564,523		1,377,086	
Educational/Professional/Art Services		41,487		35,977	
Buildings and Grounds Maintenance		80,889		69,659	
Security Services		126,919		128,623	
Legal Services		270,061		260,992	
Management/Audit Services		3,286,065		2,279,800	
Special Clerical Services		1,053,376		174,490	
Miscellaneous Special Services		644,729		728,212	
Total		\$7,068,049		\$5,054,839	

# Department of Labor and Training Agency Summary

	FY 2001		1	FY 2002
	<u>FTE</u>	Cost	FTE	Cost
Total Personnel	561.0	\$38,847,600	558.0	\$38,282,583
Distribution by Source of Funds				
General Revenue	60.4	3,743,267	57.8	3,769,199
Federal Funds	305.1	20,616,051	274.9	18,207,244
Restricted Receipts	119.0	9,506,473	144.9	11,127,336
Other Funds	76.5	4,981,809	80.4	5,178,804
Total: All Funds	561.0	\$38,847,600	558.0	\$38,282,583

## Department of Labor and Training Central Management

		FY 2001		FY 2002		
	<b>Grade</b>	FTE	Cost	FTE	Cost	
Classified						
Assoc. Director (Labor Unit)	0142A	0.1	10,291	0.1	10,734	
Assist. Director Workers Comp & Self Ins	0138A	0.1	9,523	0.1	9,482	
Employment & Training Administrator	0135A	0.2	13,265	0.2	13,839	
Technical Support Spec III (UNIX/NTW)	0135A	1.3	85,142	1.3	90,655	
Supervising DET Business Officer	0132A	0.1	4,426	0.1	4,619	
Chief Data Operations	0333A	0.4	25,150	0.4	26,692	
Chief of Administrative Services	0330A	1.0	54,906	1.0	57,287	
Technical Support Spec I (UNIX/NTWRK)	0328A	0.9	42,176	0.9	44,016	
Programmer/Analyst I (SQL/UNIX)	0328A	0.2	10,924	0.2	11,398	
Systems Analyst	0324A	0.2	7,290	0.2	7,595	
DET Business Officer	0321A	0.8	28,637	-	-	
Payroll Office Supervisor	0317A	0.7	22,965	-	-	
Data Entry Operator	0310A	0.1	3,549	0.1	3,787	
Word Processing Typist	0310A	0.2	3,974	0.2	4,148	
Telephone Operator	0310A	0.4	12,048	0.4	12,561	
Fiscal Management Officer	0B26A	1.0	45,826	1.0	47,794	
Subtotal		7.7	\$380,092	6.2	\$344,607	
Unclassified						
Administrative Assistant	0320 A	0.1	5,735	-	-	
Administrative Aide	0316 A	0.4	14,391	-	-	
Legal Counsel - ES	0889 F	0.1	2,167	0.1	2,200	
Chief of Legal Services	0837 A	0.5	31,034	0.5	33,389	
Confidential Secretary	0817 A	1.0	32,750	1.0	34,139	
Director, Dept. of Employment & Training	0948 KF	0.4	45,935	0.4	47,904	
Subtotal		2.5	\$132,012	2.0	\$117,632	
<b>Total Salaries</b>		10.2	\$512,104	8.2	\$462,239	
Benefits						
Retirement			45,360		36,195	
Medical			64,890		55,004	
Medical Benefits Salary Disbursement			967		967	
FICA			38,199		34,739	

## Department of Labor and Training Central Management

		FY	Z 2001	FY 2002		
	<b>Grade</b>	FTE	Cost	FTE	Cost	
Payroll Accrual			-		2,228	
<b>Total Salaries and Benefits</b>		10.2	\$661,520	8.2	\$591,372	
Cost Per FTE Position			64,855		72,119	
Statewide Benefit Assessment			16,079		14,514	
Payroll Costs		10.2	\$677,599	8.2	\$605,886	
Purchased Services						
Buildings & Grounds Maintenance			53		54	
Security Services			3,177		1,206	
Legal Services			41,098		39,073	
Special Clerical Services			23		23	
Miscellaneous Special Services			2,589		2,995	
Total			\$46,940		\$43,351	
<b>Total Personnel</b>		10.2	\$724,539	8.2	\$649,237	
Distribution by Source of Funds						
General Revenue		5.1	360,344	3.4	266,472	
Restricted Receipts		5.1	364,195	4.8	382,765	
Total: All Funds		10.2	\$724,539	8.2	\$649,237	

## Department of Labor and Training Workforce Development Services

		FY 2001		FY	2002
	<b>Grade</b>	FTE	Cost	FTE	Cost
Classified					
Sr. Comm. Development Training Spec.	0026A	1.8	84,977	1.8	88,601
Deputy Director (DET)	0144A	0.1	9,963	0.1	10,397
Associate Director Fin & Data Processing	0142A	0.1	7,662	0.1	7,993
Assoc Director Program Operator (DET)	0142A	0.6	52,349	0.6	54,622
Asst Dir. Employee & Train Serv (DET)	0139A	0.8	59,814	0.8	62,399
Chief of Legal Services	0139A	0.1	4,705	0.1	4,910
Assistant Director Info Processing DET	0139A	0.2	12,082	0.2	12,608
Assistant Director Labor Mkt Info & Mgmt	0139A	0.1	7,185	0.1	7,500
Chief of Human Resources	0138A	0.1	8,882	0.1	9,253
Employment and Training Administrator	0135A	1.1	68,070	1.1	71,550
Chief of Labor and Training Operations	0134A	7.1	452,407	7.1	473,180
Chief Business Management Officer	0134A	0.6	39,613	0.6	41,338
Technical Support Specialist	0132A	1.0	51,177	1.0	58,160
Supervising DET Business Officer	0132A	1.0	58,770	1.0	61,284
Coordinator, Employee & Training Program	0131A	8.0	446,488	8.0	471,197
Supervisor Office Services (DET)	0131A	0.1	6,939	0.1	7,224
Principal Employemnt & Training Manager	0130A	0.4	24,228	0.4	25,290
Asst Coord Employ & Training Programs	0129A	5.2	267,144	5.2	280,078
Asst Coord Unemployment Insurance Prog	0129A	1.1	50,763	1.1	54,929
Supervisor, Employee Relations Officer	0128A	0.1	6,162	0.1	6,430
Senior Employment & Training Manager	0128A	2.3	115,559	2.3	120,808
Principal Research Technician	0127A	2.3	110,394	2.3	116,475
Assistant Supervisor Computer Operations	0127A	0.4	18,982	0.4	19,790
Principal DET Business Officer	0127A	1.0	48,118	1.0	50,177
Sr. Employment & Trng Mntrng Eval Spec	0126A	3.5	151,039	3.5	160,884
Employment & Training Manager	0126A	1.2	54,742	1.2	57,108
Manager of Printing & other Services	0125A	0.2	9,946	0.2	10,463
Office Manager	0123A	0.1	4,916	0.1	5,115
Programmer/Analyst I COBOL/CICS	0328A	2.0	93,774	2.0	101,161
Tech Support Spec I (DOS/MVS)	0328A	0.7	30,611	0.7	32,560
Programmer/Analyst I SQL/UNIX	0328A	0.7	37,135	0.7	39,046
Senior DET Business Officer	0324A	1.2	47,653	1.2	50,149
Employment & Training Mntrng Eval Spec	0324A	3.7	151,274	3.7	161,094
Sr. Research Technician	0323A	2.6	102,651	2.6	110,591
Principal Employemnt & Training Manager	0323A	20.7	852,604	20.7	889,983
Management & Methods Analyst	0322A	0.2	7,606	0.2	7,941

## Department of Labor and Training Workforce Development Services

<u>st</u> 92
-
37
09
54
09
67
98
62
03
99
32
04
97
85
07
29
16
71
72
93
38
46
00
80
86
74
21
02
62
83
34
39
35
4) 5 5 3 0 0 0 5 4 L 7 L 5 3 3 9 5 9 3 4 3 L 9 5 2 4 2 2 0

## Department of Labor and Training Workforce Development Services

		FY 2001		FY 2002		
	<b>Grade</b>	FTE	Cost	FTE	Cost	
Administrative Assistant	0820A	1.0	39,481	1.0	41,214	
Director, Dept. of Employment & Training	0948KF	0.1	8,896	0.1	9,278	
Subtotal		5.7	\$267,384	5.7	\$280,568	
Turnover			(\$29,609)		(\$91,883)	
Cost Allocation to Other Program		(10.0)	(417,176)	(0.9)	(40,196)	
Cost Allocation from Other Program		37.9	1,533,986	16.3	693,338	
<b>Total Salaries</b>		162.7	\$6,807,238	150.2	\$6,586,801	
Benefits						
Retirement			600,572		515,358	
Medical			1,055,917		1,076,223	
Medical Benefits Salary Disbursement			4,867		4,336	
FICA			514,072		496,431	
Payroll Accrual			-		25,090	
<b>Total Salaries and Benefits</b>		162.7	\$8,982,666	150.2	\$8,704,239	
Cost Per FTE Position			55,210		57,951	
Statewide Benefit Assessment			212,872		205,419	
Payroll Costs		162.7	\$9,195,538	150.2	\$8,909,658	
Purchased Services						
Educational/Professional Art Services			3,126		3,157	
Building and Ground Maintenance			30,886		25,105	
Security Services			59,129		50,203	
Legal Services			14,344		11,918	
Management/Audit Services			1,757,392		1,269,361	
Special Clerical Services			367,546		137	
Miscellaneous Special Services			39,742		37,140	
Total			\$2,272,165		\$1,397,021	
<b>Total Personnel</b>		162.7	\$11,467,703	150.2	\$10,306,679	

## Department of Labor and Training Workforce Development Services

		FY 2001		FY 2002	
	<b>Grade</b>	FTE	Cost	FTE	Cost
Distribution by Source of Funds					
Federal Funds		133.5	9,410,402	113.2	7,765,523
Restricted Receipts		29.2	2,057,301	37.0	2,541,156
<b>Total: All Funds</b>		162.7	\$11,467,703	150.2	\$10,306,679

## Department of Labor and Training Workforce Regulation and Safety

		FY 2001		FY 2002		
	<b>Grade</b>	FTE	Cost	FTE	Cost	
Classified						
Associate Director (Labor Unit)	0142A	0.9	79,585	0.9	83,011	
Chief of Legal Services	0139A	0.2	18,489	0.2	19,300	
Labor & Training Administrator	0138A	2.0	147,211	2.0	155,737	
Technical Support Specialist III(Unix/Ntwrk)	0135A	0.2	13,354	0.2	14,003	
Chief of Labor & Training Operations	0134A	1.0	65,193	1.0	68,012	
Hearing Officer	0133A	0.6	35,921	0.6	38,497	
Chief Plumbing Investigator	0130A	1.0	40,328	1.0	42,116	
Chief Prevailing Wage Investigator	0130A	1.0	48,935	1.0	52,695	
Chief Telecommunications Investigator	0130A	1.0	46,015	1.0	49,892	
Supervisor Apprenticeship Training Prog	0127A	1.0	44,841	1.0	46,700	
Assistant Adm Division of Occ Safety (Lab)	0332A	1.0	58,363	1.0	60,950	
Chief Inspector Pipe & Refrigeration Tech	0331A	1.0	53,553	1.0	56,179	
Chief Elevator Inspector	0330A	1.0	54,425	1.0	57,915	
Chier Electrical Inspector	0330A	1.0	40,328	1.0	42,116	
Chief Compliance Inspector	0330A	1.0	52,783	1.0	55,065	
Chief Labor Standard Examiner	0330A	1.0	54,634	1.0	56,954	
Chief Environmental Scientist	0330A	1.0	54,208	1.0	56,534	
Chief Boiler & Pres Vessel Inspection	0330A	1.0	53,390	1.0	56,268	
Supervising Metrologist	0330A	1.0	56,345	1.0	58,704	
Tech Support Specialist I (UNIX/NTWK	0328A	0.7	31,554	0.7	32,908	
Programmer/Analyst I (SQL/UNIX)	0328A	0.8	40,386	0.8	42,140	
Systems Analyst	0324A	0.7	30,655	0.7	31,940	
Industrial Safety Spec Occupational Safety	0322A	1.0	38,381	1.0	39,985	
Industrail Safety Tech (Elevator Inspection)	0322A	4.0	155,687	4.0	163,958	
Labor Standards Examiner	0322A	4.0	140,629	4.0	149,503	
Meteorologist Inspector	0322A	2.0	75,849	2.0	79,117	
Resource Specialist	0322A	2.0	81,089	2.0	84,617	
Industrial Safety Tech (Boiler Inspection)	0322A	4.0	160,014	4.0	168,014	
Personnel Aide	0319A	1.0	35,863	1.0	37,381	
Management & Methods AnalystTrainee	0316A	0.3	8,746	0.3	9,410	
Data Control Clerk	0315A	1.0	32,272	1.0	33,667	
Fiscal Clerk	0314A	1.0	31,921	-	-	
Sr. Reconcilitation Clerk	0314A	2.0	61,043	2.0	64,093	
Principal Clerk Typist	0312A	1.0	30,790	1.0	32,104	
Sr. Word Processing Typist	0312A	4.0	115,910	4.0	120,925	
Word Processing Typist	0310A	1.0	27,264	1.0	28,430	
Subtotal		48.4	\$2,115,954	47.4	\$2,188,840	

## Department of Labor and Training Workforce Regulation and Safety

		FY 2001		FY 2002		
	<b>Grade</b>	FTE	Cost	FTE	Cost	
Unclassified						
Chief Hoisting Engineer Investigator	0338A	1.0	47,585	1.0	50,124	
Administrative Assistant	0320A	0.9	32,792	0.9	34,155	
Principal Clerk Typist	0310A	1.0	29,793	1.0	31,150	
Legal Counsel - ES	0889A	0.1	7,512	0.1	7,841	
Subtotal		3.0	\$117,682	3.0	\$123,270	
Turnover			(20,349)		(25,655)	
<b>Total Salaries</b>		51.4	\$2,213,287	50.4	\$2,286,455	
Benefits						
Retirement			199,197		178,889	
Medical			353,412		388,632	
Medical Benefits Salary Disbursement			1,939		1,939	
FICA			171,880		176,134	
Payroll Accrual			-		10,988	
<b>Total Salaries and Benefits</b>		51.4	\$2,939,715	50.4	\$3,043,037	
Cost Per FTE Position			57,193		60,378	
Statewide Benefit Assessment			69,483		71,280	
Payroll Costs		51.4	\$3,009,198	50.4	\$3,114,317	
Purchased Services						
Building and Ground Maintenance			19		19	
Security Services			3,993		4,210	
Legal Services			265		265	
Special Clerical Services			4,152		4,194	
Miscellaneous Special Services			880		888	
Total			\$9,309		\$9,576	
<b>Total Personnel</b>		51.4	\$3,018,507	50.4	\$3,123,893	

## Department of Labor and Training Workforce Regulation and Safety

			FY 2001		FY 2002	
	<u>Grade</u>	FTE	Cost	FTE	Cost	
<b>Distribution by Source of Funds</b> General Revenue		51.4	3,018,507	50.4	3,123,893	
Total: All Funds		51.4	\$3,018,507	50.4	\$3,123,893	

		FY 2001		FY 2002	
	<u>Grade</u>	FTE	Cost	FTE	Cost
Classified					
Senior Community Devel. Trng. Specialist	0026A	0.2	11,111	0.2	11,586
Deputy Director (DET)	0144A	0.9	86,978	0.9	90,769
Associate Director Fin & Data Procs (DET)	0142A	0.9	81,963	0.9	85,505
Asst. Director Local Office Operator (DET)	0142A	1.0	88,081	1.0	92,848
Associate Director Program Operator (DET)	0142A	0.4	36,945	0.4	38,549
Assistant Director Empl & Trng Serv (DET)	0139A	0.2	17,917	0.2	18,691
Assistant Director Temp Dis Insur (DET)	0139A	1.0	75,834	1.0	80,559
Assistant Director Labor Mkt Info & Mgmt	0139A	0.9	69,147	0.9	72,185
Assistant Director Field Operator (DET)	0139A	1.0	75,738	1.0	81,090
Assistant Director Info Process (DET)	0139A	0.8	65,269	0.8	68,107
Chief of Legal Services	0139A	0.4	33,827	0.4	35,310
Assistant Director Tax (DET)	0139A	1.0	76,019	1.0	79,377
Chief Referee, Board of Review	0138A	1.0	75,301	1.0	78,457
Chief of Human Resources	0138A	0.9	65,106	0.9	67,821
Referee-Board of Review	0137A	6.0	402,625	6.0	426,713
Employment & Training Administrator	0135A	2.7	174,472	2.7	182,621
Chief of Labor and Training Operations	0134A	3.9	249,719	3.9	260,503
Chief Business Management Officer	0134A	0.4	25,247	0.4	26,345
Supervising DET Business Officer	0132A	2.0	118,709	2.0	123,814
Tech Support Spec II (DOS/MVS)	0132A	1.0	58,296	1.0	60,791
Programmer/Analyst II (COBOL/CIC)	0132A	1.0	56,217	1.0	58,599
Supervisor Office Services (DET)	0131A	0.9	50,861	0.9	52,952
Tax Coordinator (DET)	0131A	1.0	57,587	1.0	60,795
Coordinator, Employment & Trng Programs	0131A	6.0	341,196	6.0	359,182
Coordinator, Unemployment Insur Programs	0131A	6.0	348,542	6.0	363,466
Principal Employment & Training Manager	0130A	2.6	142,874	2.6	148,989
Asst Coord Unemployment Insurance Prog	0129A	0.9	39,539	0.9	43,150
Assist. Coord. Employment & Training Prog	0129A	1.8	92,166	1.8	97,659
Principal Systems Analyst	0129A	1.0	54,049	1.0	56,365
Internal Security Officer (DET)	0128A	1.0	52,201	1.0	54,423
Supervisor, Employee Relations Officer	0128A	0.9	45,163	0.9	47,131
Senior Employment & Training Manager	0128A	10.7	551,693	10.7	575,719
Assistant Supervisor Computer Operations	0127A	0.6	29,106	0.6	30,346
Principal Research Technician	0127A	0.7	33,821	0.7	35,740
Principal DET business Officer	0127A	1.0	47,287	1.0	49,336
Sr. Employment & Training Mntrng Evl Sp	0126A	2.5	112,664	2.5	120,099
Employment & Training Manager	0126A	8.8	417,674	8.8	436,833

		FY 2001		FY 2002		
	<b>Grade</b>	FTE	Cost	FTE	Cost	
Manager of Printing & Other Services	0125A	1.8	80,684	1.8	84,812	
Office Manager	0123A	0.9	33,084	0.9	34,433	
Paralegal Aide	0114A	0.7	20,607	0.7	21,512	
Tech Support Spec I (UNIX/NTWRK)	0328A	1.0	41,161	1.0	43,948	
Tech Support Specialist I (OS 400 NET)	0328A	1.0	49,470	1.0	52,485	
Programmer/Analyst I (COBOL/CICS)	0328A	6.0	286,203	6.0	301,747	
Tech Support Spec I (DOS/MVS)	0328A	1.3	51,868	1.3	55,336	
Programmer/Analyst I (SQL/UNIX)	0328A	1.3	59,791	1.3	63,930	
Coord, Police and Fire Funds	0324A	1.0	43,762	1.0	45,660	
Employment & Trng. Mntrng Eval Specialist	0324A	0.3	14,606	0.3	15,527	
Senior DET Business Officer	0324A	1.8	72,232	1.8	77,079	
Senior Research Technician	0323A	0.4	17,434	0.4	18,645	
Principal Employment & Training Interviewer	0323A	4.3	178,119	4.3	186,013	
Comm. Development Training Specialist	0322A	2.7	98,506	2.7	103,784	
Management & Methods Analyst	0322A	0.8	31,875	0.8	33,273	
DET Business Officer	0321A	3.7	127,598	3.7	138,421	
Fraud & Overpayment Investigator	0321A	4.0	150,516	4.0	156,973	
Disabled Veterans Job Assistant	0320A	0.3	9,504	0.3	10,085	
Local Veterans Employee Representative	0320A	0.5	16,144	0.5	17,240	
Emp & Trng Intvr & Intrprt (Cambodian)	0320A	2.4	85,520	2.4	89,844	
Emp & Trng Intvr & Intrprt (Spanish)	0320A	7.2	227,820	7.2	244,286	
Senior Emp & Trng Interviewer	0320A	35.5	1,288,851	35.6	1,359,967	
Emp & Trng Intvr & Intrprt (Lao)	0320A	2.0	72,136	2.0	75,518	
Emp & Trng Intvr & Intrprt (Port)	0320A	3.0	99,186	3.0	104,958	
Emp & Trng Intvr & Intrprt (Hmong)	0320A	2.0	65,786	2.0	68,680	
Personnel Aide	0319A	1.8	58,270	1.8	63,265	
Legal Assistant	0319A	2.0	72,529	2.0	76,350	
Research Technician	0319A	1.4	43,880	1.4	46,272	
Systems Analyst Trainee	0319A	1.0	33,842	1.0	36,155	
Senior Computer Operator	0318A	0.6	19,118	0.6	20,682	
Systems Support Technician I	0318A	2.8	85,485	2.8	91,157	
Claims Adjuster (DET)	0318A	1.0	32,453	1.0	34,056	
Employment & Training Interviewer	0317A	83.1	2,563,832	83.0	2,702,657	
Supervising Offset Pressperson	0316A	0.9	30,005	0.9	31,321	
Management & Methods Analyst Trainee	0316A	0.4	12,118	0.4	13,038	
Employment & Training Assistant	0316A	16.7	509,932	16.7	538,682	
Painter	0314G	3.5	100,902	3.5	105,337	
Principal Clerk-Typist	0312A	1.0	27,935	1.0	29,162	

		FY 2001		FY 2002		
	<b>Grade</b>	FTE	Cost	FTE	Cost	
Sr. Word Processing Typist	0312A	2.6	75,020	2.6	78,353	
Offset Pressperson	0312A	0.9	28,588	0.9	29,841	
Word Processing Typist	0310A	5.6	142,799	5.6	150,868	
Data Entry Operator	0310A	1.0	29,165	1.0	30,443	
Telephone Operator	0310A	0.2	5,860	0.2	6,109	
Senior Clerk-Typist	0309A	1.0	27,726	1.0	28,921	
Clerk-Typist	0307A	3.1	74,266	3.1	78,543	
Subtotal		290.5	\$11,557,132	290.5	\$12,167,793	
Unclassified						
Chief Legal Counsel Board of Review	0898F	0.5	21,396	0.5	22,092	
Legal Counsel - ES	0889F	2.2	105,247	2.2	108,430	
Legal Counsel (Board of Review)	0889F	0.5	17,832	0.5	18,271	
Chief of Legal Services	0837A	0.0	3,165	0.0	3,405	
Chairperson Member Board of Review (ES)	0837A	1.0	59,623	1.0	65,062	
Member, Board of Review (ES)	0835A	2.0	116,909	2.0	128,191	
Administrator Dislocated Worker	0831A	0.2	14,325	0.2	14,943	
Coordinating, Special Projects	0827A	0.1	5,824	0.1	6,196	
Senior Monitoring & Eval Specialist	0825A	0.1	7,017	0.1	7,313	
Administrative Secretary	0825A	0.8	33,130	0.8	34,587	
Special Project Manager	0822A	0.1	4,298	0.1	4,486	
Senior Administrative Aide	0820A	0.2	6,095	0.2	6,494	
Confidential Secretary	0818A	1.0	37,618	1.0	39,850	
Director Dept of Employment & Training	0948KF	0.5	65,209	0.5	68,004	
Subtotal		9.2	\$497,688	9.2	\$527,324	
Overtime			263,900		225,000	
Cost Allocation to Other Program		(42.6)	(1,700,607)	(31.1)	(1,318,973)	
Cost Allocation from Other Program		4.8	189,686	4.8	202,709	
<b>Total Salaries</b>		261.9	\$10,807,799	273.4	\$11,803,853	
Benefits						
Retirement			929,596		906,195	
Medical			1,744,760		2,022,247	
Medical Benefits Salary Disbursement			11,563		12,125	
FICA			811,832		894,527	

		FY 2001		FY 2002		
	<b>Grade</b>	FTE	Cost	FTE	Cost	
Payroll Accrual			-		55,258	
<b>Total Salaries and Benefits</b>		261.9	\$14,305,550	273.4	\$15,694,205	
Cost Per FTE Position			54,622		57,404	
Statewide Benefit Assessment			329,588		362,034	
Payroll Costs		261.9	\$14,635,138	273.4	\$16,056,239	
Purchased Services						
Medical Services			91,081		91,983	
Educational/Professional Art Services			2,682		2,708	
Buildings and Grounds Maintenance			24,552		24,796	
Security Services			52,594		53,116	
Legal Services			169,248		169,438	
Management/Audit Services			896,508		408,461	
Special Clerical Services			658,420		157,889	
Miscellaneous Special Services			559,335		670,261	
Total			\$2,454,420		\$1,578,652	
<b>Total Personnel</b>		261.9	\$17,089,558	273.4	\$17,634,891	
Distribution by Source of Funds						
General Revenue		0.9	60,436	1.0	63,346	
Federal Funds		171.6	11,205,649	161.7	10,441,721	
Restricted Receipts		12.9	841,664	30.3	1,951,020	
Other Funds		76.5	4,981,809	80.4	5,178,804	
<b>Total: All Funds</b>		261.9	\$17,089,558	273.4	\$17,634,891	

## Department of Labor and Training Injured Workers Services

		FY 2001		FY 2002	
	<b>Grade</b>	FTE	Cost	FTE	Cost
Classified					
Asst Dir Div of Rehab & Ed (Labor)	0142A	1.0	83,503	1.0	87,344
Dir of Gen. Nursing Services	0140A	1.0	79,142	1.0	82,613
Chief of Legal Services	0139A	0.2	18,283	0.2	19,085
Asst. Dir Workers' Compensation & Self Ins	0138A	0.9	57,262	0.9	57,020
Hearing Officer	0133A	0.4	24,603	0.4	26,368
Assistant Admin of Voc Rehab (Rehab)	0132A	1.0	48,677	1.0	51,939
Paralegal Aide	0114A	0.3	8,582	0.3	8,959
Chief Data Operations	0333A	0.6	35,162	0.6	37,318
Programmer/Analyst I (SQL/UNIX)	0328A	1.1	44,264	1.1	48,070
Tech Support Spec I (UNIX/NTWK)	0328A	0.7	31,844	0.7	33,218
Supervising Trainer (Self Insur/WC)	0326A	1.0	46,861	1.0	48,851
Unit Claims Manager	0326A	1.0	47,083	1.0	49,126
Education Unit Representative	0326A	4.0	186,565	4.0	195,862
Claims Exam II Workers' Compensation Adm	0325A	2.0	87,851	2.0	92,116
Senior Claims Examiner (Workers' Comp)	0325A	1.0	44,734	1.0	46,602
Systems Analyst	0324A	0.1	3,259	0.1	3,396
Compensation Claims Analyst	0322A	5.0	201,774	5.0	210,451
Investigator (Donley Rehab Center)	0320A	1.0	38,722	1.0	40,353
Physical Therapy Assistant	0320A	4.9	156,928	4.9	165,160
Jr. Electronic Computer Programmer	0320A	1.0	35,593	1.0	37,090
Interpreting Interviewer (Portuguese)	0319A	1.0	35,159	1.0	37,249
Aquatic Therapy Specialist	0318A	1.0	28,097	1.0	30,088
Building Superintendent	0318A	1.0	31,432	1.0	33,878
Payroll Office Supervisor	0317A	0.3	7,789	0.3	8,453
Employee & Training Assistant	0316A	1.0	28,165	1.0	29,878
Management & Methods Analyst Trainee	0316A	0.2	5,940	0.2	6,390
Assistant Supervising Data Entry Operator	0314A	1.0	30,941	1.0	32,274
Supervising Word Processing Typist	0313A	1.0	31,030	1.0	32,385
Principal Clerk-Typist	0312A	0.8	23,995	0.8	25,019
Sr. word Processing Typist	0312A	2.2	61,583	2.2	64,523
Data Entry Operator	0310A	2.9	76,648	2.9	80,988
Word Processing Typist	0310A	1.8	47,058	1.8	49,128
Telephone Operator	0310A	0.4	10,651	0.4	11,105
Automobile Driver	0307A	1.0	27,258	1.0	28,963
Cleaner (Public Buildings)	0301W	1.0	15,189	1.0	15,900
Workers' Comp Patient Care Coordinator	0520A	4.0	231,130	4.0	236,725
Sr. Rehab Counselor (Rehab)	0B26A	0.5	21,197	0.5	22,881

## Department of Labor and Training Injured Workers Services

		F	Y 2001	F	Y 2002
	<b>Grade</b>	FTE	Cost	FTE	Cost
Data Entry Unit Supervisor	0B21A	1.0	38,412	1.0	40,098
Clerk Secretary	0B16A	1.0	30,976	1.0	32,338
Subtotal		51.3	\$2,063,342	51.3	\$2,159,204
Unclassified					
Chief, Fraud Investigator	0136A	1.0	68,143	1.0	70,958
Investigator Attorney, Workers' Comp	0130A	0.9	44,207	0.9	45,788
Fraud Investigator Workers' Comp	0128A	6.0	326,430	6.0	342,415
Clerical	0113A	1.0	30,586	1.0	31,888
Administrative Aide	0316A	1.6	52,421	1.6	55,843
Legal Counsel - ES	0889F	0.1	7,590	0.1	7,922
Subtotal		10.6	\$529,377	10.6	\$554,814
Cost Allocation from Other Program		9.9	394,111	10.9	463,122
<b>Total Salaries</b>		71.8	\$2,986,830	72.8	\$3,177,140
Benefits					
Retirement			265,369		248,852
Medical			432,742		486,844
Medical Benefits Salary Disbursement			5,113		5,191
FICA			229,020		243,032
Payroll Accrual			-		15,273
<b>Total Salaries and Benefits</b>		71.8	\$3,919,074	72.8	\$4,176,332
Cost Per FTE Position			54,583		57,367
Statewide Benefit Assessment			94,068		100,062
Payroll Costs		71.8	\$4,013,142	72.8	\$4,276,394

### Department of Labor and Training Labor Relations Board

		FY 2001		FY 2002		
	<b>Grade</b>	FTE	Cost	FTE	Cost	
Classified						
Labor Board Case Agent	0128 A	1.0	37,689	1.0	39,360	
Principal Clerk Stenographer	0313 A	1.0	27,243	1.0	28,441	
Administrator Labor Relations Board	0833A	1.0	61,550	1.0	67,517	
Subtotal		3.0	\$126,482	3.0	\$135,318	
Unclassified						
Chairperson Labor Relations Board Member	0953F	-	10,028	-	9,880	
Labor Relations Board Member	0952F	-	59,298	-	58,706	
Subtotal		0.0	\$69,326	0.0	\$68,586	
<b>Total Salaries</b>		3.0	\$195,808	3.0	\$203,904	
Benefits						
Retirement			11,201		15,377	
Medical			22,976		25,504	
FICA			14,979		15,599	
Payroll Accrual			-		617	
<b>Total Salaries and Benefits</b>		3.0	\$244,964	3.0	\$261,001	
Cost Per FTE Position			81,655		87,000	
Statewide Benefit Assessment			3,972		4,249	
Payroll Costs		3.0	\$248,936	3.0	\$265,250	
Purchased Services						
Security Services			569		574	
Legal Services			44,875		40,064	
Special Clerical Services			9,600		9,600	
Total			\$55,044		\$50,238	
<b>Total Personnel</b>		3.0	\$303,980	3.0	\$315,488	

### Department of Labor and Training Labor Relations Board

		FY	Z <b>2001</b>	FY	Y 2002
	<u>Grade</u>	FTE	Cost	FTE	Cost
Distribution by Source of Funds					
General Revenue		3.0	303,980	3.0	315,488
<b>Total: All Funds</b>		3.0	\$303,980	3.0	\$315,488

# Legislature Agency Summary

	]	FY 2001	FY 2002		
	FTE	Cost	FTE	Cost	
Distribution by Category					
Unclassified	280.0	13,007,067	280.0	13,563,687	
Total Salaries	280.0	13,007,067	280.0	13,563,687	
Benefits					
Retirement		1,044,226		890,616	
Medical		2,819,719		3,130,541	
Medical Benefits Salary Disbursement		32,474		27,274	
FICA		991,159		1,037,623	
Payroll Accrual		-		45,492	
<b>Total Salaries and Benefits</b>	280.0	\$17,894,645	280.0	\$18,695,233	
Cost Per FTE Position		63,909		66,769	
Statewide Benefit Assessment		388,584		425,898	
Payroll Costs	280.0	18,283,229	280.0	19,121,131	
Purchased Services					
Educational/Professional/Art Services		1,995		1,995	
Building and Grounds Maintenance		9,527		9,527	
Security Services		600		600	
Legal Services		495,000		325,000	
Management/Audit Services		1,132,878		132,878	
Miscellaneous Special Services		782,163		359,913	
Total		\$2,422,163		\$829,913	
<b>Total Personnel</b>	280.0	\$20,705,392	280.0	\$19,951,044	
Distribution by Source of Funds					
General Revenue	269.4	20,060,587	269.4	19,277,261	
Restricted Receipts	10.6	644,805	10.6	673,783	
Total: All Funds	280.0	\$20,705,392	280.0	\$19,951,044	

## Legislature General Assembly

	FY 2001	FY 2002		
	FTE Cost	FTE Cost		
Unclassified				
Senator	576,750	594,053		
Representative	1,165,035	1,199,986		
Comp of Clerks, Pages & Doorkeepers	332,996	342,986		
<b>Total Salaries</b>	- \$2,074,781	- \$2,137,024		
Benefits				
Retirement	376	376		
Medical	1,110,101	1,233,737		
Medical Benefits Salary Disbursement	20,280	20,280		
FICA	158,721	163,482		
<b>Total Salaries and Benefits</b>	- \$3,364,259	- \$3,554,899		
Statewide Benefit Assessment	65,148	67,103		
Payroll Costs	- \$3,429,407	- \$3,622,002		
Purchased Services				
Legal Services	370,000	200,000		
Management/Audit Services	1,000,000			
Miscellaneous Special Services	50,000	25,000		
Total	\$1,420,000	\$225,000		
<b>Total Personnel</b>	- \$4,849,407	- \$3,847,002		
Distribution by Source of Funds				
General Revenue	- 4,849,407	3,847,002		
Total: All Funds	- \$4,849,407	- \$3,847,002		

# Legislature Fiscal Advisory Staff to House Finance Committee

	FY	2001	FY 2002		
	FTE	Cost	FTE	Cost	
Unclassified					
House Fiscal Advisor	1.0	104,993	1.0	109,741	
Legal Counsel, House Fiscal Staff	1.0	67,220	1.0	70,260	
Principal Legislative Budget Analyst	3.0	217,220	3.0	227,043	
Senior Legislative Budget Analyst	1.0	68,782	1.0	71,893	
Legislative Budget Analyst	2.0	87,909	2.0	91,885	
Secretary	2.0	76,773	2.0	80,244	
Subtotal	10.0	\$622,897	10.0	\$651,066	
Total Salaries	10.0	\$622,897	10.0	\$651,066	
Benefits					
Retirement		55,127		50,978	
Medical		54,610		60,669	
FICA		47,651		49,807	
Payroll Accrual		-		2,604	
<b>Total Salaries and Benefits</b>	10.0	\$780,285	10.0	\$815,124	
Cost Per FTE Position		78,029		81,512	
Statewide Benefit Assessment		19,559		20,443	
Payroll Costs	10.0	799,844	10.0	835,567	
Purchased Services					
Miscellaneous Special Services Total		50,000 <b>\$50,000</b>		50,000 <b>\$50,000</b>	
<b>Total Personnel</b>	10.0	\$849,844	10.0	\$885,567	
<b>Distribution by Source of Funds</b> General Revenue	10.0	849,844	10.0	885,567	
<b>Total: All Funds</b>	10.0	\$849,844	10.0	\$885,567	

## Legislature Legislative Council

	F	Y 2001	FY 2002		
	FTE	Cost	FTE	Cost	
Unclassified					
Director	1.0	67,019	1.0	70,050	
Research Analyst	1.0	56,457	1.0	59,010	
Legal Counsel	13.0	381,569	13.0	398,824	
Legislative Staff Assistant	1.0	22,064	1.0	23,062	
Legislative Researcher	1.0	29,452	1.0	30,784	
Legislative Aide	1.0	44,655	1.0	46,674	
Paralegal	1.0	50,626	1.0	52,916	
Researcher	1.0	29,452	1.0	30,784	
Secretary	5.0	184,318	5.0	192,653	
Clerical	44.0	787,440	44.0	823,048	
Proofer	1.0	19,674	1.0	20,563	
Constituent Aide	1.0	25,276	1.0	26,419	
Sup. Tech. Assistance	1.0	26,329	1.0	27,520	
Subtotal	72.0	\$1,724,331	72.0	\$1,802,308	
<b>Total Salaries</b>	72.0	\$1,724,331	72.0	\$1,802,308	
Benefits					
Retirement		152,603		141,121	
Medical		392,004		435,290	
Medical Benefits Salary Disbursement		5,200			
FICA		131,911		137,877	
Payroll Accrual		-		7,209	
<b>Total Salaries and Benefits</b>	72.0	\$2,406,049	72.0	\$2,523,805	
Cost Per FTE Position		33,417		35,053	
Statewide Benefit Assessment		54,144		56,592	
Payroll Costs	72.0	\$2,460,193	72.0	\$2,580,397	
Purchased Services					
Legal Services		125,000		125,000	
Miscellaneous Special Services		50,000			
Total		\$175,000		\$125,000	

## Legislature Legislative Council

	F	Y 2001	F	Y 2002
	FTE	Cost	FTE	Cost
Total Personnel	72.0	\$2,635,193	72.0	\$2,705,397
Distribution by Source of Funds				
General Revenue	72.0	2,635,193	72.0	2,705,397
Total: All Funds	72.0	\$2,635,193	72.0	\$2,705,397

	FY	FY 2001		FY 2002	
	FTE	Cost	FTE	Cost	
Unclassified					
Chief of Staff	2.0	156,519	2.0	163,597	
Admin. Aide	1.0	45,228	1.0	47,274	
Admin. Asst.	3.0	247,469	3.0	258,660	
Admin. Coordinator	1.0	58,365	1.0	61,004	
Asst. Law Rev. Offir	1.0	45,611	1.0	47,674	
Assistant to the Speaker	1.0	100,072	1.0	104,597	
Associate Policy Advisor	1.0	28,776	1.0	30,078	
Clerical	4.0	133,164	4.0	139,186	
Clerk	1.0	27,277	1.0	28,511	
Computer Operator	1.0	38,705	1.0	40,455	
Constituent Services Specialist	1.0	29,117	1.0	30,434	
Director, Legis Press	1.0	61,112	1.0	63,876	
Economist	1.0	97,457	1.0	101,864	
Executive Assistant	1.0	45,609	1.0	47,672	
Executive Director	1.0	52,848	1.0	55,238	
Executive Director - LTC	1.0	51,531	1.0	53,861	
Executive Director of Policy	1.0	109,425	1.0	114,374	
House Parliamentarian	2.0	160,955	2.0	168,234	
House Reading Clerk	1.0	56,428	1.0	58,980	
House Recording Clerk	1.0	23,417	1.0	24,476	
Law Revision Officer	1.0	42,278	1.0	44,190	
Legal Counsel	5.0	368,304	5.0	384,959	
Legal Counsel/Director of JCLS	1.0	92,503	1.0	96,686	
Legislative Aide	34.0	961,310	34.0	1,004,781	
Legislative Assistant	3.9	102,383	3.9	107,013	
Legislative Coordinator	2.0	163,832	2.0	171,241	
Legis. Personnel Adm	1.0	54,071	1.0	56,516	
Legislative Project Coordinator	1.0	39,222	1.0	40,995	
Office Manager/Conf. Secretary	1.0	44,506	1.0	46,518	
Policy Aide	1.0	31,331	1.0	32,748	
Policy Analyst	0.6	23,182	0.6	24,230	
Press Operator	3.0	105,863	3.0	110,651	
Press Room Foreman	1.0	34,348	1.0	35,901	
Principal Legislative Budget Analyst	1.0	64,527	1.0	67,445	
Project Coordinator	1.0	31,331	1.0	32,748	
Publicist	2.0	95,858	2.0	100,192	
Research/Policy Advs	1.0	31,449	1.0	32,871	
Roving Secretary	1.0	29,299	1.0	30,624	
Secretary	25.0	986,111	25.0	1,030,705	

	FY 2001		FY 2002		
	FTE	Cost	FTE	Cost	
Senate Communications Director	1.0	36,378	1.0	38,023	
Senate Constituent Services Specialist	1.0	25,517	1.0	26,671	
Senate Deputy Policy Advisor	1.0	46,573	1.0	48,679	
Senate Financial Advisor	1.0	87,702	1.0	91,668	
Sen. Reading Clerk	1.0	23,488	1.0	24,550	
Sen. Recording Clerk	1.0	52,672	1.0	55,054	
Senate Fiscal Analyst	2.0	68,447	2.0	71,542	
Senate Parliamentarian/Aide	1.0	36,812	1.0	38,477	
Senate Policy Advisor	1.0	70,582	1.0	73,774	
Senate Policy Analyst	1.0	38,006	1.0	39,724	
Senior Senate Clerk	1.0	22,226	1.0	23,232	
Sr. Press Operator	1.0	31,742	1.0	33,178	
Training Coordinator/Admin. Aide	0.7	19,312	0.7	20,186	
Total Salaries	126.5	\$5,430,250	126.5	\$5,675,815	
<b>Total Salaries and Benefits</b>	126.5	\$5,430,250	126.5	\$5,675,815	
Benefits					
Retirement		565,685		444,416	
Medical		811,264		898,668	
Medical Benefits Salary Disbursement		6,994		6,994	
FICA		415,414		434,200	
Payroll Accrual		-		22,703	
<b>Total Salaries and Benefits</b>	126.5	\$7,229,607	126.5	\$7,482,796	
Cost Per FTE Position		57,151		59,153	
Statewide Benefit Assessment		152,265		178,221	
Payroll Costs	126.5	7,381,872	126.5	7,661,017	
Purchased Services					
Miscellaneous Special Services		310,000		150,000	
Total		\$310,000		\$150,000	
Total Joint Committee	126.5	\$7,691,872	126.5	\$7,811,017	

	F	Y 2001	FY	2002
	FTE	Cost	FTE	Cost
Legislative Data Services				
Unclassified				
Internet Administrator	1.0	57,450	1.0	60,048
Confidential Secrety	1.0	32,874	1.0	34,360
Secretary	2.0	61,245	2.0	64,015
Director	1.0	82,058	1.0	85,768
Data Analyst	2.0	80,537	2.0	84,179
Computer Technician	3.0	167,478	3.0	175,053
Clerical	1.0	20,001	1.0	20,905
Legislative Aide	1.0	19,120	1.0	19,984
<b>Total Salaries</b>	12.0	12.0 \$520,763		\$544,313
Benefits				
Retirement		46,087		42,620
Medical		96,392		107,120
FICA		39,839		41,640
Payroll Accrual		-		2,177
<b>Total Salaries and Benefits</b>	12.0	\$703,081	12.0	\$737,870
Cost Per FTE Position		58,590		61,489
Statewide Benefit Assessment		16,352		17,091
Payroll Costs	12.0	\$719,433	12.0	\$754,961
Purchased Services				
Management/Audit Services		125,000		125,000
Miscellaneous Special Services		240,000		130,000
Total		\$365,000		\$255,000
Total Legislative Data Services	12.0	\$1,084,433	12.0	\$1,009,961

	FY 2001		FY 2002		
	FTE	Cost	FTE	Cost	
Telecommunications - Cable TV Unclassified					
Television Engineer	1.0	53,303	1.0	55,713	
Engineering Tech	1.0	31,775	1.0	33,211	
TV Director	1.0	41,750	1.0	43,638	
TV Technician	6.0	192,841	6.0	201,563	
TV Maintenance Engr	1.0	51,082	1.0	53,392	
Secretary	1.0	34,876	1.0	36,454	
Producer Director	1.0	56,501	1.0	59,056	
General Manager	1.0	78,550	1.0	82,102	
Work Study Interns	2.0	60,900	2.0	63,654	
Total Salaries	15.0	\$601,578	15.0	\$628,783	
Benefits Retirement Medical FICA		48,748 82,172 42,139		49,233 91,116 48,102	
Payroll Accrual		-		2,515	
<b>Total Salaries and Benefits</b>	15.0	\$774,637	15.0	\$819,749	
Cost Per FTE Position		51,642		54,650	
Statewide Benefit Assessment		17,296		19,743	
Payroll Costs	15.0	\$791,933	15.0	\$839,492	
Purchased Services Miscellaneous Special Services Total		77,250 <b>\$77,250</b>		-	
<b>Total-Telecommunications - Cable TV</b>	15.0	\$869,183	15.0	\$839,492	
<b>Distribution by Source of Funds:</b> General Revenue	153.5	9,645,488	153.5	9,660,470	
Total All Funds	153.5	\$9,645,488	153.5	\$9,660,470	

# Legislature Office of the Auditor General

	F	Y 2001	FY 2002		
	FTE	Cost	FTE	Cost	
Unclassified					
Auditor General	1.0	109,443	1.0	114,393	
Assistant Auditor General	1.0	89,788	1.0	93,848	
Senior Audit Manager	3.0	214,278	3.0	223,968	
Information Systems Audit Manager	1.0	71,646	1.0	74,886	
Audit Manager	5.0	295,129	5.0	308,474	
Legal Counsel	0.5	38,316	0.5	40,049	
Supervising Auditor	3.0	134,500	3.0	140,582	
Supervising EDP Auditor	1.0	43,774	1.0	45,753	
Principal Auditor	7.0	273,380	7.0	285,743	
Senior Auditor	6.0	226,919	6.0	237,181	
Auditor	8.0	254,883	8.0	266,409	
Data Systems Coordinator	1.0	34,107	1.0	35,649	
Assistant Data Systems Coordinator	1.0	29,640	1.0	30,980	
Office Manager	1.0	40,089	1.0	41,902	
Executive Secretary	1.0	37,382	1.0	39,073	
Senior Clerk Receptionist	1.0	29,853	1.0	31,203	
Senior Word Process/Typist	1.0	34,896	1.0	36,474	
Administrative Aide	1.0	23,488	1.0	24,550	
Total Salaries	43.5	\$1,981,511	43.5	\$2,071,118	
Benefits					
Retirement		171,091		157,702	
Medical		266,916		296,994	
FICA		151,585		158,441	
Payroll Accrual		-		8,284	
<b>Total Salaries and Benefits</b>	43.5	\$2,571,103	43.5	\$2,692,539	
Cost Per FTE Position		59,106		61,897	
Statewide Benefit Assessment		62,220		65,033	
Payroll Costs	43.5	\$2,633,323	43.5	\$2,757,572	

## Legislature Office of the Auditor General

	FY 2001			FY 2002	
	FTE	Cost	FTE	Cost	
Purchased Services					
Educational/Professional/Art Services		1,995		1,995	
Building and Grounds Maintenance		9,527		9,527	
Security Services			600		
Management/Audit Services			7,878		
Total		\$20,000		\$20,000	
Total Personnel	43.5	\$2,653,323	43.5	\$2,777,572	
Distribution by Source of Funds					
General Revenue	32.9	2,008,518	32.9	2,103,789	
Restricted Receipts	10.6	644,805	10.6	673,783	
Total: All Funds	43.5	\$2,653,323	43.5	\$2,777,572	

### **Office of the Lieutenant Governor**

		FY	Z 2001	FY	Z 2002
	<u>Grade</u>	FTE	Cost	FTE	Cost
Unclassified					
Lieutenant Governor	531F	1.0	81,200	1.0	80,000
Chief of Staff	841A	1.0	70,354	1.0	76,946
Assistant Administrator/Management & Finance	834A	1.0	64,404	1.0	71,005
Deputy Chief of Staff	830A	1.0	54,299	1.0	59,796
Director of Communications	830A	1.0	47,217	1.0	54,596
Director of Legislation	A829	1.0	45,419	1.0	52,545
Executive Aide to Lieutenant Governor	823A	1.0	32,520	1.0	36,350
Executive Assistant to Lieutenant Governor	820A	1.0	31,325	1.0	34,173
Executive Secretary	819A	1.0	29,765	1.0	31,909
Legislative Assistant	819A	1.0	27,780	1.0	31,893
Subtotal		10.0	\$484,283	10.0	\$529,213
Turnover			-		(3,385)
Total Salaries		10.0	\$484,283	10.0	\$525,828
Benefits					
Retirement			42,860		41,172
Medical			57,745		63,661
Medical Benefits Salary Disbursement			1,300		1,300
FICA			37,048		40,226
Payroll Accrual			-		2,411
<b>Total Salaries and Benefits</b>		10.0	\$623,236	10.0	\$674,598
Cost Per FTE Position			62,324		67,460
Statewide Benefit Assessment			15,294		16,608
<b>Total Personnel</b>		10.0	\$638,530	10.0	\$691,206

### **Office of the Lieutenant Governor**

		FY 2001		FY 2002	
	<u>Grade</u>	FTE	Cost	FTE	Cost
Distribution by Source of Funds					
General Revenue		10.0	638,530	10.0	691,206
Total: All Funds		10.0	\$638,530	10.0	\$691,206

# Secretary of State Agency Summary

	FY 2001		FY 2002		
	FTE	Cost	FTE	Cost	
Distribution by Category					
Unclassified	57.2	2,366,709	57.2	2,488,773	
Turnover		(111,268)		(131,566)	
Total Salaries	57.2	\$2,255,441	57.2	\$2,357,207	
Benefits					
Retirement		195,350		184,742	
Medical		357,110		400,289	
Medical Benefits Salary Disbursement		156		156	
FICA		172,238		180,186	
Payroll Accrual		-		10,806	
Total Salaries and Benefits	57.2	\$2,980,295	57.2	\$3,133,386	
Cost Per FTE Position		52,103		54,779	
Statewide Benefit Assessment		71,989		73,958	
Payroll Costs	57.2	\$3,052,284	57.2	\$3,207,344	
Purchased Services					
Educational/Professional/Art Services		4,800		2,800	
Building and Grounds Maintenance		500		500	
Security Services		2,868		2,868	
Legal Services		106,500		83,500	
Management/Audit Services		25,000		120,000	
Special Clerical Services		34,800		15,000	
Miscellaneous Special Services		119,000		119,000	
Total		\$293,468		\$343,668	
Total Personnel	57.2	\$3,345,752	57.2	\$3,551,012	

# Secretary of State Agency Summary

	FY 2001		FY 2002	
	FTE	Cost	FTE	Cost
Distribution by Source of Funds				
General Revenue	51.9	3,011,416	51.9	3,192,230
Federal Funds	0.5	27,475	0.5	13,231
Restricted Receipts	1.7	127,577	1.7	137,287
Internal Service Funds	3.1	179,284	3.1	208,264
Total: All Funds	57.2	\$3,345,752	57.2	\$3,551,012

### Secretary of State Administration

			FY 2001	FY	Z <b>2002</b>
	<u>Grade</u>	FTE	Cost	FTE	Cost
Unclassified					
Secretary of State	0531 F	1.0	80,000	1.0	80,000
Deputy Secretary of State/Chief of Staff	0838 A	1.0	77,442	1.0	80,945
Assistant Administrator/Policy & Programs	0837 A	1.0	67,279	1.0	70,322
Director of Programming	0832 A	1.0	51,057	1.0	58,162
Staff Attorney	0829 A	0.6	31,488	0.6	32,912
Principal Planning & Program Specialist	0828 A	1.0	48,469	1.0	53,239
Fiscal Manager	0825 A	1.0	48,544	1.0	51,777
Administrative Assistant	0825 A	3.0	121,580	3.0	134,177
Monitoring & Eval Specialist	0823 A	1.0	33,115	1.0	35,452
Administrative Assistant	0822 A	1.0	33,981	1.0	37,936
Senior Administrative Aide	0821 A	1.0	36,447	1.0	38,376
Administrative Assistant	0813 A	1.0	26,217	1.0	28,398
Interns (5)	0814 H		15,469		16,170
Subtotal		13.6	\$671,088	13.6	\$717,866
Turnover			(44,690)		(47,481)
<b>Total Salaries</b>		13.6	\$626,398	13.6	\$670,385
Benefits					
Retirement			54,068		52,492
Medical			80,076		91,521
FICA			47,448		51,285
Payroll Accrual			-		3,073
<b>Total Salaries and Benefits</b>		13.6	\$807,990	13.6	\$868,756
Cost Per FTE Position			59,411		63,879
Statewide Benefit Assessment			19,669		21,050
Payroll Costs		13.6	\$827,659	13.6	\$889,806
<b>Purchased Services</b> Educational/Professional Services Buildings and Grounds Maintenance			800 500		800 500

### Secretary of State Administration

		FY 2001		FY 2002	
	<u>Grade</u>	FTE	Cost	FTE	Cost
Legal Services			98,500		83,500
Special Clerical Services			5,000		5,000
Miscellaneous Special Services			40,000		40,000
Total			\$144,800		\$129,800
<b>Total Personnel</b>		13.6	\$972,459	13.6	\$1,019,606
Distribution by Source of Funds					
General Revenue		13.6	972,459	13.6	1,019,606
<b>Total: All Funds</b>		13.6	\$972,459	13.6	\$1,019,606

# Secretary of State Corporations

			FY 2001		FY 2002
	Grade	FTE	Cost	FTE	Cost
Supervisor of Fiscal Services	0834 A	1.0	60,039	1.0	63,451
Program Manager	0830 A	1.0	52,235	1.0	54,597
Administrative Assistant/Confidential Sec.	0824 A	1.0	39,477	1.0	43,047
Monitoring & Evaluation Specialist	0823 A	1.0	38,197	1.0	43,098
Administrative Assistant	0822 A	1.0	33,981	1.0	36,908
Administrative Officer	0822 A	1.0	39,924	1.0	41,729
Senior Administrative Aide	0821 A	2.0	70,999	2.0	75,955
Senior Administrative Aide	0820 A	1.0	35,275	1.0	36,871
Technical Staff Assistant - Operations	0820 A	1.0	32,665	1.0	35,056
Supervising Clerk	0818 A	0.6	19,735	0.6	20,627
Senior Administrative Aide	0817 A	1.0	31,882	1.0	33,324
Administrative Assistant	0816 A	7.0	214,956	7.0	226,086
Administrative Aide	0815 A	1.0	28,507	1.0	30,360
General Operations Assistant	0814 A	1.0	25,522	1.0	27,250
Clerk Secretary	0814 A	1.0	31,072	1.0	33,399
Administrative Assistant	0813 A	1.0	25,629	1.0	27,273
Researcher	0803 H		35,673	-	-
Subtotal		22.6	\$815,768	22.6	\$829,031
Turnover			(51,578)		(52,610)
			(31,370)		(32,010)
<b>Total Salaries</b>		22.6	\$764,190	22.6	\$776,421
Benefits					
Retirement			67,938		60,794
Medical			150,294		164,934
Medical Benefits Salary Disbursement			156		156
FICA			58,459		59,396
Payroll Accrual			-		3,560
<b>Total Salaries and Benefits</b>		22.6	\$1,041,037	22.6	\$1,065,261
Cost Per FTE Position			46,064		47,135
Statewide Benefit Assessment			25,116		24,379
Payroll Costs		22.6	\$1,066,153	22.6	\$1,089,640

# Secretary of State Corporations

		FY 2001		]	FY 2002
	Grade	FTE	Cost	FTE	Cost
Purchased Services					
			1 400		1 400
Security Services			1,600		1,600
Management/Audit Services			25,000		120,000
Special Clerical Services			7,000		7,000
Miscellaneous Special Services			6,000		6,000
Total			\$39,600		\$134,600
<b>Total Personnel</b>		22.6	\$1,105,753	22.6	\$1,224,240
Distribution by Source of Funds					
General Revenue		22.6	1,105,753	22.6	1,224,240
<b>Total: All Funds</b>		22.6	\$1,105,753	22.6	\$1,224,240

## Secretary of State State Archives

		FY 2001		FY 2002		
	Grade	FTE	Cost	FTE	Cost	
Unclassified						
Program Manager	0830 A	0.7	33,953	0.7	35,488	
Special Projects Coordinator	0827 A	0.5	20,843	0.5	11,117	
Sr Monitoring & Evaluation Specialist	0825 A	1.0	39,906	1.0	43,477	
Sr Info & Public Relations Specialist	0823 A 0824 A	1.0	37,174	1.0	40,130	
Administratvie Assistant	0820 A	0.7	22,397	0.7	24,018	
Interns (2)	0814 H	0.0	6,186	0.0	6,468	
Subtotal		3.9	\$160,459	3.9	\$160,698	
Sustem		017	<b><i>\</i>\\\\\\\\\\\\\</b>	0.17	φ100,070	
Turnover			-		(1,438)	
otal Salaries		3.9	\$160,459	3.9	\$159,260	
Benefits						
Retirement			11,825		12,643	
Medical			22,713		25,339	
FICA			12,275		12,042	
			,			
Payroll Accrual			-		723	
Total Salaries and Benefits		3.9	\$207,272	3.9	\$210,007	
Cost Per FTE Position			53,147		53,848	
Statewide Benefit Assessment			5,038		4,943	
Payroll Costs		3.9	\$212,310	3.9	\$214,950	
Purchased Services						
Security Services			563		563	
Miscellaneous Special Services			37,000		37,000	
Total			\$37,563		\$37,563	
tal Personnel		3.9	\$249,873	3.9	\$252,513	
Distribution by Source of Funds						
General Revenue		1.7	94,821	1.7	101,995	
Federal Funds		0.5	27,475	0.5	13,231	
Restricted Receipts		1.7	127,577	1.7	137,287	
Total: All Funds		3.9	\$249,873	3.9	\$252,513	

### Secretary of State Elections

		FY 2001		FY 2002	
	<u>Grade</u>	FTE	Cost	FTE	Cost
Unclassified					
Deputy Director	0832 A	1.0	63,939	1.0	69,177
Administrative Assistant	0822 A	1.0	42,646	1.0	44,575
Administrative Assistant	0820 A	1.0	35,275	1.0	36,871
Subtotal		3.0	\$141,860	3.0	\$150,623
Turnover			-		(1,322)
<b>Total Salaries</b>		3.0	\$141,860	3.0	\$149,301
Benefits					
Retirement			12,555		11,690
Medical			24,221		26,936
FICA			11,022		11,422
Payroll Accrual			-		685
<b>Total Salaries and Benefits</b>		3.0	\$189,658	3.0	\$200,034
Cost Per FTE Position			63,219		66,678
Statewide Benefit Assessment			4,501		4,688
Payroll Costs		3.0	\$194,159	3.0	\$204,722
Purchased Services					
Educational/Professional/Art Services			4,000		2,000
Security Services			600		600
Legal Services			8,000		-
Special Clerical Services			19,800		-
Miscellaneous Special Services			26,000		26,000
Total			\$58,400		\$28,600
<b>Total Personnel</b>		3.0	\$252,559	3.0	\$233,322
Distribution by Source of Funds					
General Revenue		3.0	252,559	3.0	233,322
<b>Total: All Funds</b>		3.0	\$252,559	3.0	\$233,322

# Secretary of State State Library

		ł	FY 2001		FY 2002	
	<b>Grade</b>	FTE	Cost	FTE	Cost	
Unclassified						
Librarian	0832 A	1.0	46,807	1.0	48,923	
Administrative Assistant	0825 A	2.0	71,345	2.0	79,770	
Administrative Secretary	0816 A	1.0	32,109	1.0	33,916	
Intern	0814 H		3,094		3,234	
Subtotal		4.0	\$153,355	4.0	\$165,843	
Turnover			(5,584)		(11,521)	
<b>Total Salaries</b>		4.0	\$147,771	4.0	\$154,322	
Benefits						
Retirement			12,804		12,083	
Medical			17,506		19,469	
FICA			11,304		11,806	
Payroll Accrual			-		708	
<b>Total Salaries and Benefits</b>		4.0	\$189,385	4.0	\$198,388	
Cost Per FTE Position			47,346		49,597	
Statewide Benefit Assessment			4,640		4,846	
Payroll Costs		4.0	\$194,025	4.0	\$203,234	
<b>Total Personnel</b>		4.0	\$194,025	4.0	\$203,234	
<b>Distribution by Source of Funds</b> General Revenue		4.0	194,025	4.0	203,234	
Total: All Funds		4.0	\$194,025	4.0	\$203,234	

### Secretary of State Office of Public Information

		I	FY 2001		FY 2002		
	Grade	FTE	Cost	FTE	Cost		
Unclassified							
Deputy Director	0832 A	1.0	48,564	1.0	51,375		
Sr Policy Analyst/Public Information	0831 A	1.0	51,645	1.0	56,791		
Administrative Assistant	0825 A	3.0	124,964	3.0	134,049		
Administrative Assistant	0820 A	1.0	35,275	1.0	36,871		
Administrative Assistant	0816 A	1.0	30,747	1.0	32,374		
Interns (2)	0814 H		6,187		6,468		
Subtotal		7.0	\$297,382	7.0	\$317,928		
Turnover			(9,416)		(17,194)		
<b>Total Salaries</b>		7.0	\$287,966	7.0	\$300,734		
Benefits							
Retirement			24,938		23,547		
Medical			34,823		38,724		
FICA			22,030		23,006		
Payroll Accrual					1,379		
<b>Total Salaries and Benefits</b>		7.0	\$369,757	7.0	\$387,390		
Cost Per FTE Position			53,352		55,341		
Statewide Benefit Assessment			9,042		9,443		
Payroll Costs		7.0	\$378,799	7.0	\$396,833		
Purchased Services							
Special Clerical Services			3,000		3,000		
Miscellaneous Special Services			10,000		10,000		
Total			\$13,000		\$13,000		
<b>Total Personnel</b>		7.0	\$391,799	7.0	\$409,833		

### Secretary of State Office of Public Information

	FY		FY 2001		FY 2002	
	<b>Grade</b>	FTE	Cost	FTE	Cost	
Distribution by Source of Funds						
General Revenue		7.0	391,799	7.0	409,833	
Total: All Funds		7.0	\$391,799	7.0	\$409,833	

# Secretary of State Internal Service Programs

		FY 2000		FY 2001	
	Grade	FTE	Cost	FTE	Cost
Unclassified					
Program Manager	0830 A	0.3	18,282	0.3	19,109
Special Projects Coordinator	0827 A	1.5	60,697	1.5	77,366
Administrative Assistant	0820 A	0.3	12,060	0.3	12,933
Assistant Records Analyst	0319 A	1.0	35,758	1.0	37,376
Subtotal		3.1	\$126,797	3.1	\$146,784
<b>Total Salaries</b>		3.1	\$126,797	3.1	\$146,784
Benefits					
Retirement			11,222		11,493
Medical			27,477		33,366
FICA			9,700		11,229
Payroll Accrual			-		678
<b>Total Salaries and Benefits</b>		3.1	\$175,196	3.1	\$203,550
Cost Per FTE Position			56,515		65,661
Statewide Benefit Assessment			3,983		4,609
Payroll Costs		3.1	\$179,179	3.1	\$208,159
Purchased Services					
Security Services			\$105		\$105
Total			\$105		\$105
<b>Total Personnel</b>		3.1	\$179,284	3.1	\$208,264
Distribution by Source of Funds					
Internal Service Funds		3.1	179,284	3.1	208,264
Total: All Funds		3.1	\$179,284	3.1	\$208,264

#### **Office of the General Treasurer Agency Summary**

		FY 2001		FY 2002		
	FTE	Cost	FTE	Cost		
Distribution by Category						
Unclassified	87.5	3,709,526	87.5	3,913,933		
Overtime		41,108		35,500		
Turnover		(50,399)		(66,116)		
Total Salaries	87.5	\$3,700,235	87.5	\$3,883,317		
Benefits						
Retirement		323,830		301,285		
Medical		515,843		573,826		
Medical Benefits Salary Disbursements		11,116		11,181		
FICA		280,293		294,654		
Payroll Accrual		-		18,452		
<b>Total Salaries and Benefits</b>	87.5	\$4,831,317	87.5	\$5,082,715		
Cost Per FTE Position		55,196		58,068		
Statewide Benefit Assessment		116,827		122,089		
Payroll Costs	87.5	\$4,948,144	87.5	\$5,204,804		
Purchased Services						
Medical Services		78,600		75,600		
Educational/Professional/Art Services		7,775		10,200		
Buildings and Grounds Maintenance		550		550		
Legal Services		408,900		378,200		
Management/Audit Services		8,072,500		8,073,500		
Special Clerical Services		8,580		8,800		
Miscellaneous Special Services		226,019		247,481		
Total		\$8,802,924		\$8,794,331		
<b>Total Personnel</b>	87.5	\$13,751,068	87.5	\$13,999,135		

### **Office of the General Treasurer Agency Summary**

		FY 2001	FY 2002	
	FTE	Cost	FTE	Cost
Distribution by Source of Funds				
General Revenue	35.5	2,342,070	35.5	2,399,275
Federal Funds	5.6	269,316	5.6	284,653
Restricted Receipts	10.0	854,467	10.0	898,446
Other Funds	36.4	10,285,215	36.4	10,416,761
Total: All Funds	87.5	\$13,751,068	87.5	\$13,999,135

#### **Office of the General Treasurer General Treasury**

		FY 2001		FY 2002		
	<b>Grade</b>	<u>FTE</u>	Cost	FTE	Cost	
Unclassified						
Director	0845 A	0.9	73,977	0.9	77,122	
Deputy General Treasurer for Administration	0843 A	0.3	25,147	0.3	27,411	
Deputy General Treasurer for Finance	0843 A	0.5	41,882	0.5	43,726	
Assistant Director Planning, Policy & Reg.	0843 A	0.2	12,565	0.2	13,118	
Cash Manager	0841 A	0.9	65,639	0.9	68,528	
Senior Policy Associate	0838 A	0.7	44,025	0.7	48,352	
Public Information Officer	0835 A	1.0	56,811	1.0	62,462	
Chief Business Office Manager	0835 A	1.0	54,145	1.0	57,702	
Information Systems Coordinator	0831 A	0.5	22,813	0.5	25,095	
Senior Financial Officer	0830 A	0.4	22,485	0.5	26,882	
Fiscal Management Supervisor	0829 A	1.0	45,164	1.0	49,549	
Manager Unclaimed Property	0829 A	0.1	5,512	0.1	5,755	
Reconciliation Supervisor	0829 A	1.0	45,164	1.0	49,549	
Program Manager	0828A	1.0	41,809	1.0	45,290	
Admin Clerk of Office Services	0827 A	0.5	21,037	0.5	23,097	
Administrative Asst./Confidential Secretary	0824 A	0.6	23,142	0.6	24,732	
Confidential Secretary	0824 A	0.5	19,885	0.5	21,460	
Constituent Service Representative	0820 A	1.0	36,998	1.0	38,627	
Policy Secretary	0818 A	1.0	30,538	1.0	32,220	
General Treasurer	0531 F	1.0	80,000	1.0	80,000	
Fiscal Management/Debt Analysis	0330 A	0.9	54,092	0.9	56,339	
Reconciliation Accountant	0326 A	3.0	137,695	3.0	145,194	
Senior Management Analyst	0325 A	0.8	31,985	0.7	32,457	
Senior Investment Officer	0324 A	0.8	38,166	0.8	39,758	
Investment Assistant	0322 A	0.9	37,288	0.9	40,479	
Intermediate Accountant	0320 A	1.0	34,145	1.0	37,452	
Administrative Assistant/Purchasing Agent	0320 A	0.5	21,938	0.5	23,695	
Ledger Coordinator	0319 A	1.0	34,375	1.0	37,183	
Special Field Investment	0318 A	0.5	19,226	0.5	20,037	
Receipts Coordinator	0318 A	1.0	34,156	1.0	35,587	
Principal Acct. Clerk	0318 A	1.0	31,984	1.0	34,379	
Senior Administrative Aide	0317 A	1.0	37,048	1.0	38,645	
Administrative Aide	0316 A	1.0	33,963	1.0	35,458	
Administrative Assistant	0316 A	0.5	17,250	0.5	17,993	
Accountant Clerk	0316 A	1.0	27,500	1.0	29,761	
Clerical III	0315 A	1.0	32,840	1.0	34,234	
Administrative Assistant	0315 A	1.0	32,358	1.0	34,379	

#### **Office of the General Treasurer General Treasury**

		FY 2001		FY 2002		
	Grade	<u>FTE</u>	Cost	FTE	Cost	
Archives & Records Management Aide	0315 A	1.0	33,600	1.0	35,564	
Fiscal Clerk	0314 A	1.0	33,894	1.0	35,358	
Courier	0314 A	1.0	35,720	1.0	37,292	
General Operations Assistant	0314A	2.7	67,969	2.7	54,676	
Clerical Telephone Operator	0313A	1.0	28,224	1.0	30,421	
Data Entry Operator	0312 A	1.0	25,511	1.0	27,218	
Subtotal		38.5	\$1,649,665	<b>38</b> .5	\$1,734,236	
Turnover			(6,666)		(32,146)	
Total Salaries		38.5	\$1,642,999	38.5	\$ 1,702,090	
Benefits						
Retirement			145,406		133,274	
Medical			240,089		265,047	
Medical Benefits Salary Disbursements			1,496		1,171	
FICA			125,299		129,734	
Payroll Accrual			-		8,160	
<b>Total Salaries and Benefits</b>		38.5	\$2,155,2 <b>8</b> 9	38.5	\$2,239,476	
Cost Per FTE Position			55,938		58,123	
Statewide Benefit Assessment			52,079		53,445	
Payroll Costs		38.5	\$2,207,368	38.5	\$2,292,921	
Purchased Services						
Educational/Professional/Art Services			775		1,200	
Buildings and Grounds Maintenance			450		450	
Legal Services			54,500		18,750	
Management/Audit Services			20,000		20,000	
Miscellaneous Special Services			206,171		227,336	
Total			\$281,896		\$267,736	
<b>Total Personnel</b>		<b>38</b> .5	\$2,489,264	<b>38</b> .5	\$2,560,657	

#### **Office of the General Treasurer General Treasury**

		FY 2001		FY 2002	
	<u>Grade</u>	FTE	Cost	FTE	Cost
Distribution by Source of Funds					
General Revenue		30.9	2,099,916	30.9	2,148,080
Federal Funds		4.6	230,653	4.6	244,371
Other Funds		3.1	158,695	3.1	168,206
<b>Total: All Funds</b>		38.5	\$2,489,264	38.5	\$2,560,657

#### Office of the General Treasurer State Retirement System

		FY 2001		FY 2002	
	<u>Grade</u>	<b>FTE</b>	Cost	FTE	Cost
Unclassified					
Executive Director	0842 A	1.0	73,869	1.0	80,621
Assistant Director	0836 A	1.0	62,010	1.0	64,740
Assistant Director Member Services	0833 A	1.0	58,593	1.0	61,175
Assistant Director Finance	0833 A	1.0	56,281	1.0	61,175
Administrative Assistant/Secretary	0821 A	1.0	38,507	1.0	40,975
Accounting Manager	0828 A	1.0	44,685	1.0	46,221
Retirement/Retiree Health Manager	0828 A	1.0	46,066	1.0	48,096
Principal Projects Manager	0328 A	1.0	53,602	1.0	58,028
Retirement Analyst	0323 A	3.0	126,500	3.0	135,255
Senior Retirement Counselor	0323 A	2.0	78,693	2.0	86,426
Field Investigator	0322 A	0.3	13,408	0.3	14,602
Retirement Counselor	0318 A	1.0	32,930	1.0	34,379
Imaging Technician	0318 A	1.0	37,777	1.0	39,377
Administrative Aide	0316 A	3.0	93,522	3.0	100,731
Retirement Central Clerk	0314 A	1.0	31,020	1.0	32,363
Clerical II (Data Support Assistant)	0314 A	1.0	26,332	1.0	28,793
Retirement Customer Support Clerk	0312 A	3.0	84,638	3.0	88,955
Director	0845 A	0.1	8,704	0.1	9,073
Assistant Director, Planning, Policy & Reg.	0841 A	0.5	37,694	0.5	39,353
Senior Policy Associate	0838 A	0.3	18,868	0.3	20,722
Admin. Clerk of Office Services	0827 A	0.5	21,037	0.5	23,097
Administrative Asst./Confidential Secretary	0824 A	1.1	43,569	1.1	43,905
Graphic Designer	0823 A	1.0	37,733	1.0	39,393
Policy Secretary	0818 A	0.1	1,608	0.1	1,696
Deputy General Treasurer for Administration	0843 A	0.5	33,283	0.5	36,279
Information Systems Coordinator	0831 A	0.4	16,989	0.4	18,688
Senior Financial Officer	0829 A	0.2	8,566	0.2	9,151
Administrative Assistant/Purchasing	0322 A	0.1	2,850	0.1	3,078
General Operations Assistant	0314 A	1.4	34,626	1.4	27,854
Deputy General Treasurer for Finance	0843 A	0.4	33,506	0.4	34,981
Cash Manager	0841 A	0.2	11,583	0.2	12,093
Fiscal Management/Administrative Officer	0331 A	1.0	58,184	1.0	63,092
Accountant/Investment Analyst	0327 A	1.0	50,350	1.0	53,096
Senior Investment Officer	0324 A	0.2	9,541	0.2	9,939
Senior Management Analyst	0325 A	0.2	8,201	0.3	11,116

#### **Office of the General Treasurer State Retirement System**

			FY 2001	FY 2002		
	<u>Grade</u>	<u>FTE</u>	Cost	FTE	Cost	
Investment Assistant	0322 A	0.1	4,143	0.1	4,498	
Manager	0829 A	1.0	45,112	1.0	47,152	
Subtotal		33.3	1,444,580	33.3	1,530,168	
Turnover			(31,963)		(21,864)	
Overtime			35,525		30,000	
<b>Total Salaries</b>		33.3	\$1,448,142	33.3	\$1,538,304	
Benefits						
Retirement			125,016		118,100	
Medical			172,084		193,026	
Medical Benefits Salary Disbursements			8,372		8,372	
FICA			107,906		115,173	
Payroll Accrual			-		7,232	
<b>Total Salaries and Benefits</b>		33.3	\$1,861,520	33.3	\$1,980,207	
Cost Per FTE Position			55,986		59,466	
Statewide Benefit Assessment			45,472		48,303	
Payroll Costs		33.3	\$1,906,992	33.3	\$2,028,510	
Purchased Services						
Medical Services			78,600		75,600	
Educational/Professional/Art Services			7,000		9,000	
Legal Services			315,000		316,000	
Management/Audit Services			7,800,000		7,800,000	
Special Clerical Services			7,580		7,800	
Miscellaneous Special Services			11,348		11,645	
Total			\$8,219,528		\$8,220,045	
<b>Total Personnel</b>		33.3	\$10,126,520	33.3	\$10,248,555	

#### Office of the General Treasurer State Retirement System

		FY 2001		FY 2002	
	<u>Grade</u>	<u>FTE</u>	Cost	FTE	Cost
<b>Distribution by Source of Funds</b> Other Funds		33.3	10,126,520	33.3	10,248,555
Total: All Funds		33.3	\$10,126,520	33.3	\$10,248,555

# Office of the General Treasurer Unclaimed Property

		F	FY 2001		2 <b>002</b>
	<u>Grade</u>	FTE	Cost	FTE	Cost
Unclassified					
Manager Unclaimed Property	0829 A	0.9	49,610	0.9	51,794
Administrative Assistant	0321 A	1.0	40,129	1.0	41,968
Field Auditor	0319 A	1.0	28,003	1.0	32,741
Special Field Investment	0318 A	0.5	19,226	0.5	20,037
Administrative Assistant	0316 A	0.5	17,250	0.5	17,993
Administrative Assistant/Clerk	0316 A	1.0	33,568	1.0	33,881
Chief Clerk Reconciliation	0314 A	1.0	25,522	1.0	31,982
General Operations Assistant	0314 A	1.7	45,324	1.7	43,379
Deputy General Treasurer for Administration	0843 A	0.2	14,793	0.2	16,124
Information Systems Coordinator	0831 A	0.1	6,310	0.1	6,941
Senior Financial Officer	0829 A	0.2	11,778	0.2	12,011
Administrative Asst./Confidential Secretary	0824 A	0.1	5,023	0.1	5,450
Administrative Asst/Purchasing	0322 A	0.2	9,771	0.3	11,873
Assistant Director, Planning & Reg.	0843 A	0.2	12,565	0.2	13,118
Director	0845 A	0.1	4,351	0.1	4,537
Field Investigator	0322 A	0.3	13,014	0.3	14,173
Subtotal		9.0	\$336,237	9.0	\$358,002
Turnover			(7,297)		(7,532)
Overtime			5,583		5,500
Total Salaries		9.0	\$334,523	9.0	\$355,970
Benefits					
Retirement			29,110		27,442
Medical			53,921		59,874
Medical Benefits Salary Disbursements			429		819
FICA			25,124		26,761
Payroll Accrual			-		1,680
<b>Total Salaries and Benefits</b>		9.0	\$443,107	9.0	\$472,546
Cost Per FTE Position			49,179		52,331
Statewide Benefit Assessment			10,582		11,257

### Office of the General Treasurer Unclaimed Property

		FY 2001		FY 2002	
	<u>Grade</u>	FTE	Cost	FTE	Cost
Payroll Costs		9.0	\$453,689	9.0	\$483,803
Purchased Services					
Buildings and Grounds Maintenance			100		100
Management/Audit Services			250,000		250,000
Special Clerical Services			1,000		1,000
Total			\$251,100		\$251,100
<b>Total Personnel</b>		9.0	\$704, 7 <b>8</b> 9	9.0	\$734,903
Distribution by Source of Funds					
Restricted Receipts		9.0	704,789	9.0	734,903
Total: All Funds		9.0	\$704,7 <b>8</b> 9	9.0	\$734,903

#### Office of the General Treasurer Rhode Island Refunding Bond Authority

		FY 2001		FY 2002		
	<u>Grade</u>	FTE	<b>Cost</b>	FTE	Cost	
Unclassified						
Deputy General Treasurer for Finance	0843 A	0.1	8,377	0.1	8,745	
Fiscal Management/Debt Analyst	0330 A	0.1	6,010	0.1	6,260	
Senior Financial Officer	0830 A	0.1	5,354	0.1	5,720	
Senior Management Analyst	0325 A	0.0	820	0.0	889	
Administrative Asst./Purchasing Agent	0322 A	0.1	2,035	0.1	2,199	
Subtotal		0.4	\$22,596	0.4	\$23,813	
<b>Total Salaries</b>		0.4	\$22,596	0.4	\$23,813	
Benefits						
Retirement			2,000		1,865	
Medical			2,210		2,452	
FICA			1,729		1,822	
Payroll Accrual			-		114	
Total Salaries and Benefits		0.4	\$28,535	0.4	\$30,066	
Cost Per FTE Position			71,338		75,165	
Statewide Benefit Assessment			709		748	
Payroll Costs		0.4	\$29,244	0.4	\$30,814	
Purchased Services						
Legal Services			6,000		6,000	
Management/Audit Services			2,500		3,500	
Miscellaneous Special Services			8,500		8,500	
Total			\$17,000		\$18,000	
<b>Total Personnel</b>		0.4	\$46,244	0.4	\$ <b>48,8</b> 14	
Distribution by Source of Funds						
General Revenue		0.4	46,244	0.4	48,814	
Total: All Funds		0.4	\$46,244	0.4	\$48,814	

### Office of the General Treasurer Crime Victim Compensation

		FY 2001		FY 2002		
	Grade	FTE	Cost	FTE	Cost	
Unclassified						
Principal Project Manager	0831 A	1.0	50,031	1.0	54,087	
PT Legal Counsel (20 hrs)	0826 A	1.0	60,437	1.0	64,661	
Administrative Aide	0315 A	3.0	85,073	3.0	89,884	
General Operations Assistant	0314 A	0.4	8,977	0.4	7,221	
Deputy General Treasurer for Administration	0843 A	0.0	740	0.0	806	
Information System Coordinator	0831 A	0.1	2,427	0.1	2,670	
Senior Financial Officer	0830 A	0.1	5,354	0.1	3,432	
Administrative Asst./Confidential Secretary	0824 A	0.2	5,383	0.2	5,839	
Administrative Assistant/Purchasing	0322 A	0.1	4,071	0.1	3,078	
Asst. Director Planning, Policy & Reg.	0843 A	0.3	20,941	0.3	21,863	
Field Investigator	0322 A	0.3	13,014	0.3	14,173	
Subtotal		6.3	\$256,448	6.3	\$267,714	
Turnover			(4,473)		(4,574)	
<b>Total Salaries</b>		6.3	\$251,975	6.3	\$263,140	
Benefits						
Retirement			22,298		20,604	
Medical			47,539		53,427	
Medical Benefits Salary Disbursements			819		819	
FICA			20,235		21,164	
Payroll Accrual			-		1,266	
Total Salaries and Benefits		6.3	\$342,866	6.3	\$360,420	
Cost Per FTE Position			54,080		57,483	
Statewide Benefit Assessment			7,985		8,336	
Payroll Costs		6.3	\$350,851	6.3	\$368,756	

### Office of the General Treasurer Crime Victim Compensation

		F	Y 2001	FY 2002	
	Grade	FTE	Cost	FTE	Cost
Purchased Services					
Legal Services			33,400		37,450
Total			\$33,400		\$37,450
<b>Total Personnel</b>		6.3	\$384,251	6.3	\$406,206
Distribution by Source of Funds					
General Revenue		4.3	195,910	4.3	202,381
Federal Funds		1.0	38,663	1.0	40,282
Restricted Receipts		1.0	149,678	1.0	163,543
<b>Total: All Funds</b>		6.3	\$384,251	6.3	\$406,206

# **Boards for Design Professionals**

		FY 2001		FY 2002		
	<b>Grade</b>	FTE	Cost	FTE	Cost	
Unclassified						
Administrative Aide	312A	2.0	58,691	2.0	63,553	
Administrative Assistant	312A	1.0	27,208	1.0	29,086	
Administrative Assistant	821A	1.0	34,124	1.0	38,531	
Subtotal		4.0	\$120,024	4.0	\$131,170	
Overtime			4,262		4,528	
<b>Total Salaries</b>		4.0	\$124,286	4.0	\$135,698	
Benefits						
Retirement			10,622		10,271	
Medical			32,294		35,844	
FICA			9,182		10,035	
Payroll Accrual			-		525	
<b>Total Salaries and Benefits</b>		4.0	\$176,384	4.0	\$192,373	
Cost Per FTE Position			44,096		48,093	
Statewide Benefit Assessment			3,769		4,119	
Payroll Costs		4.0	\$180,153	4.0	\$196,492	
Purchased Services						
Legal Services			40,000		25,000	
Total			\$40,000		\$25,000	
<b>Total Personnel</b>		4.0	\$220,153	4.0	\$221,492	
Distribution by Source of Funds						
General Revenue		4.0	220,153	4.0	221,492	
Total: All Funds		4.0	\$220,153	4.0	\$221,492	

## **Board of Elections**

		FY 2001		FY	Z <b>2002</b>
	<b>Grade</b>	FTE	Cost	FTE	Cost
Unclassified					
Commission Chairman	0510 F	1.0	7,000	1.0	7,000
Commissioners	0510 F	6.0	42,000	6.0	42,000
Chief of Staff	0839 A	1.0	79,564	1.0	83,048
Chief Auditor	0288 F	1.0	55,518	1.0	60,666
General Foreman	0327 A	1.0	50,841	1.0	53,712
Legal Counsel	0826 F	1.0	46,449	1.0	50,758
Coordinator, Special Projects	0827 A	2.0	94,783	2.0	101,142
Administrative Assistant	0383 F	1.0	43,220	1.0	45,077
Special Projects Manager	0322 A	1.0	41,596	1.0	43,477
Planning & Program Dev. Spec.	0320 A	1.3	41,913	1.3	45,206
Confidential Secretary	0817 A	1.0	27,926	1.0	29,854
Senior Invest/Vendor Analyst	0317 A	1.0	36,436	1.0	38,084
Senior Administrative Aide	0317 A	1.0	32,080	1.0	34,722
Senior Clerk	0308 A	1.0	26,729	1.0	27,938
Secretary/Receptionist	0308A	1.0	20,164	1.0	20,769
Subtotal		21.3	\$646,219	21.3	\$683,453
Turnover			(2,956)		-
<b>Total Salaries</b>		21.3	\$643,263	21.3	\$683,453
Benefits					
Retirement			57,110		53,515
Medical			104,007		119,203
Medical Benefits Salary Disbursements			390		390
FICA			49,208		52,283
Other			135		151
Holiday Pay			2,976		-
Payroll Accrual			-		2,948
<b>Total Salaries and Benefits</b>		21.3	\$857,089	21.3	\$911,943
Cost Per FTE Position			40,239		42,814

## **Board of Elections**

		F	Y 2001	FY 2002		
	<u>Grade</u>	FTE	Cost	FTE	Cost	
Statewide Benefit Assessment			22,050		21,460	
Temporary and Seasonal			58,961		-	
Payroll Costs		21.3	\$938,100	21.3	\$933,403	
Purchased Services						
Buildings and Grounds Maintenance			4,360		4,380	
Security Services			360		360	
Management/Audit Services			50,000		327,500	
Special Clerical Services			1,800		800	
Miscellaneous Special Services			25,191		213	
Total			\$81,711		\$333,253	
<b>Total Personnel</b>		21.3	\$1,019,811	21.3	\$1,266,656	
Distribution by Source of Funds						
General Revenue		21.3	1,019,811	21.3	1,266,656	
<b>Total: All Funds</b>		21.3	\$1,019,811	21.3	\$1,266,656	

## **Rhode Island Ethics Commission**

		I	FY 2001	FY 2002		
	<b>Grade</b>	FTE	Cost	FTE	Cost	
Unclassified						
Executive Director/Chief Prosecutor	0845 A	1.0	94,813	1.0	98,875	
Staff Attorney VI	0836 A	1.0	55,610	1.0	59,118	
Senior Confidential Investigator	0832 A	1.0	54,125	1.0	58,923	
Special Assistant to the Director	0832 A	1.0	49,432	1.0	51,331	
Deputy Chief Investigator	0824 A	1.0	34,340	1.0	36,517	
Special Projects Coordinator	0829A	1.0	43,052	1.0	45,762	
Legal Assistant	0820 A	1.0	32,428	1.0	35,075	
Administrative Assistant	0816 A	1.0	32,999	1.0	35,418	
Legal Secretary II	0813 A	1.0	26,703	1.0	28,366	
Research Aide	0810 A	1.0	26,692	1.0	27,836	
Subtotal		10.0	\$450,194	10.0	\$477,221	
Turnover			(74,570)		-	
<b>Total Salaries</b>		10.0	\$375,624	10.0	\$477,221	
Benefits						
Retirement			33,244		37,367	
Medical			67,179		66,058	
Medical Benefits Salary Disbursement			390		390	
FICA			28,736		36,507	
Payroll Accrual			-		2,188	
<b>Total Salaries and Benefits</b>		10.0	\$505,173	10.0	\$619,731	
Cost Per FTE Position			50,517		61,973	
Statewide Benefit Assessment			11,794		14,985	
Payroll Costs		10.0	\$516,967	10.0	\$634,716	

# **Rhode Island Ethics Commission**

		FY 2001		FY	Z 2002
	<u>Grade</u>	FTE	Cost	FTE	Cost
Purchased Services					
			75 072		20.000
Legal Services			75,873		20,000
Management/Audit Services			55,000		2,081
Special Clerical Services			5,000		5,556
Miscellaneous Special Services			10,000		9,444
Total			\$145,873		\$37,081
<b>Total Personnel</b>		10.0	\$662,840	10.0	\$671,797
Distribution by Source of Funds					
General Revenue		10.0	662,840	10.0	671,797
Total: All Funds		10.0	\$662,840	10.0	\$671,797

# **Office of the Governor**

		FY 2001			FY 2002		
	<b>Grade</b>	FTE	Cost	FTF	<u>Cost</u>	_	
Unclassified						_	
Governor	527F	1.0	95,000	1.0	95,000		
Chief of Staff	850	1.0	111,456	1.0	116,933		
Executive Director	847	1.0	101,566	1.0	106,159		
Director	845	3.0	307,274	3.0	305,458		
Deputy Chief of Staff	845	1.0	90,194	1.0	97,174		
Assistant Director of Plng., Policy, Reg.	843	1.0	23,653	-	· _		
Executive Assistant Policy & Prog. Rev.	843	1.0	83,667	1.0	87,451		
Deputy Exec. Assistant/Communications	841	1.0	80,990	1.0	84,652		
Executive Assistant	841	1.0	73,868	1.0	77,209		
Staff Attorney VII	840	1.0	21,130	-	· _		
Director of Public Affairs Wash. DC	840	1.0	77,562	1.0	81,070		
Executive Assistant	836	1.0	63,644	1.0	71,214		
Staff Attorney III	836	1.0	55,610	1.0	62,009		
Staff Attorney III	836	1.0	92,268	(1) 3.0	136,364	(1)	
Supervisor of Fiscal Services	834	2.0	130,650	2.0	124,811		
Policy Analyst	833	3.0	140,802	3.0	170,221		
Chief Business Management Officer	833	1.0	62,859	1.0	65,918		
Project Manager	830	1.0	44,750	1.0	48,149		
Project Manager	829	1.0	56,779	1.0	59,315		
Special Project Coordinator	829	2.0	102,428	2.0	110,094		
Special Project Coordinator	827	1.0	45,413	1.0	50,913		
Administrative Assistant	825	6.0	239,700	6.0	,		
Administrative Secretary	825	1.0	35,453	1.0	39,885		
Public Information Assistant	823	2.0	60,112	2.0	72,939		
Executive Secretary	823	2.0	74,921	2.0	81,755		
Administrative Support Specialist	823	1.0	35,172	1.0	38,183		
Administrative Assistant	822	2.0	68,293	2.0			
Administrative Assistant/Secretary	821	4.0	138,672	4.0	,		
Administrative Secretary	818	1.0	34,457	1.0	,		
Administrative Assistant	816	4.0	112,601	4.0	121,544		
Subtotal		50.0	\$2,660,944	50.0	\$2,815,372		
Turnover			(67,449)		(61,876)	)	
<b>Total Salaries</b>		50.0	\$2,593,495	50.0	\$2,753,496		

# **Office of the Governor**

		F	Y 2001	F	Y 2002
	<u>Grade</u>	FTE	Cost	FTE	Cost
Benefits					
Retirement			229,622		216,646
Medical			300,193		331,371
Medical Benefits Salary Disbursement			2,950		2,600
FICA			193,179		203,649
Payroll Accrual			-		13,177
<b>Total Salaries and Benefits</b>		50.0	\$3,319,439	50.0	\$3,520,939
Cost Per FTE Position			66,389		70,419
Temporary and Seasonal			15,000		15,000
Statewide Benefit Assessment			81,906		86,931
Payroll Costs		50.0	\$3,416,345	50.0	\$3,622,870
Purchased Services					
Miscellaneous Special Services			496		465
Total			\$496		\$465
<b>Total Personnel</b>		50.0	\$3,416,841	50.0	\$3,623,335
Distribution by Source of Funds					
General Revenue		50.0	3,416,841	50.0	3,623,335
<b>Total: All Funds</b>		50.0	\$3,416,841	50.0	\$3,623,335

## **Public Utilities Commission**

		FY 2001		FY 2002		
	<u>Grade</u>	FTE	Cost	FTE	Cost	
Classified						
Chief of Legal Services	0139 A	1.0	75,703	1.0	78,919	
Public Utilities Admin. & Operations Officer	0138 A	1.0	58,280	1.0	64,017	
Chief Financial Analyst	0138 A	1.0	76,583	1.0	79,824	
Chief Public Utilities Accountant	0138 A	1.0	74,186	1.0	77,672	
Associate Administrator, Operations	0136 A	1.0	70,476	1.0	73,515	
Assoc. Public Util. Admin-Counsel Cable TV	0136 A	1.0	53,623	1.0	58,434	
Assistant to Chief Public Utilities Accountant	0034 A	1.0	65,835	1.0	69,377	
Senior Legal Counsel	0134 A	1.0	49,706	1.0	54,094	
Rate Analyst V	0033 A	3.0	158,078	3.0	169,385	
Economist	0033 A	-	-	1.0	48,620	
Public Utilities Policy & Hearing Officer	0131 A	1.0	57,884	1.0	60,388	
Assoc. Public Utilities Adm for Motor Carriers	0130 A	1.0	55,820	1.0	58,243	
Chief of Information and Public Relations	0029 A	1.0	39,854	1.0	43,452	
Senior Reg. Cable TV Analyst-SM	0029 A	1.0	51,192	1.0	55,885	
Public Utilities Engineering Specialist 2	0028 A	2.0	80,092	2.0	87,660	
Supervisor Computer Operations	0028 A	1.0	51,740	1.0	53,978	
Public Utilities Analyst IV	0027 A	2.0	81,050	2.0	85,644	
Commissioin Records Clerk	0025 A	1.0	43,020	1.0	44,823	
Public Utility Engineering Specialist 1	0025 A	2.0	69,390	2.0	73,727	
Chief Consumer Agent	0024 A	1.0	35,663	1.0	38,337	
Public Utilities Analyst II	0022 A	1.0	40,315	1.0	42,774	
Compliance Officer	0020 A	3.0	93,890	3.0	91,879	
Consumer Agent	0018 A	2.0	59,518	2.0	62,717	
System Support Technician	0018 A	1.0	30,062	1.0	32,058	
Clerk Secretary	0016 A	2.0	63,124	2.0	67,069	
Planning Technician	0016 A	1.0	33,696	1.0	35,162	
Senior Word Processing Typist	0012 A	1.0	23,836	1.0	25,308	
Subtotal		35.0	\$1,592,616	36.0	\$1,732,961	
Subtotal		55.0	φ <b>1,</b> 372,010	50.0	φ1,752,701	
Unclassified						
Administrator, Division of Public Util. & Car.	0847 A	1.0	99,886	1.0	104,501	
Chairman (PUC)	0842 A	1.0	75,751	1.0	82,500	
Member (PUC)	0839 A	2.0	147,998	2.0	154,800	
Chief of Legal Services	0837 A	1.0	73,116	1.0	76,181	
Director of Energy, Policy and Planning	0733 A	1.0	68,092	1.0	70,181 74,257	
Administive Assistant/Secretary	0733 A 0821 A	1.0	36,092 36,097	1.0	,	
-	0821 A 0818 A	1.0		1.0	39,253 30,246	
Confidential Secretary and Office Manager	0818 A 0816 A	1.0	37,590 35,507		39,246 37,021	
Administrative Secretary	0010 A		35,507	1.0	37,021	
Subtotal		9.0	\$574,037	9.0	\$607,759	

# **Public Utilities Commission**

		FY 2001		FY 2002		
	<u>Grade</u>	FTE	Cost	FTE	Cost	
Overtime			5,846		5,760	
Turnover			(30,374)		(57,988)	
					(01,200)	
<b>Total Salaries</b>		44.0	\$2,142,125	45.0	\$2,288,492	
Benefits						
Retirement			189,062		179,236	
Medical			278,004		318,045	
Medical Benefits Salary Disbursement			6,890		6,890	
FICA			163,872		175,069	
Payroll Accrual			-		11,140	
<b>Total Salaries and Benefits</b>		44.0	\$2,779,953	45.0	\$2,978,872	
Cost Per FTE Position			63,181		66,197	
Statewide Benefit Assessment			66,953		71,556	
Payroll Costs		44.0	\$2,846,906	45.0	\$3,050,428	
Purchased Services						
Architect/Engineering Services			17,500		_	
Security Services			375		500	
Legal Services			325,540		175,540	
Management/Audit Services			1,221,535		1,014,413	
Special Clerical Services			88,000		88,000	
Miscellaneous Special Services			6,300		6,300	
Total			\$1,659,250		\$1,284,753	
<b>Total Personnel</b>		44.0	\$4,506,156	45.0	\$4,335,181	
Distribution by Source of Funds						
General Revenue		7.2	372,477	7.2	382,950	
Federal Funds		0.9	49,815	0.9	50,930	
Restricted Receipts		35.9	4,083,864	36.9	3,901,301	
<b>Total: All Funds</b>		44.0	\$4,506,156	45.0	\$4,335,181	

## **Rhode Island Commission on Women**

		FY 2001		FY 2002	
	<b>Grade</b>	FTE	Cost	FTE	Cost
Unclassified					
Administrative Assistant	0319A	1.0	38,528	1.0	40,187
Director, Project Management	0830A	1.0	47,318	1.0	51,938
Subtotal		2.0	85,846	2.0	92,125
<b>Total Salaries</b>		2.0	85,846	2.0	92,125
Benefits					
Retirement			7,597		7,213
Medical			3,124		3,445
Medical Benefits Salary Disbursements			1,300		1,300
FICA			6,567		7,048
Payroll Accrual			-		369
<b>Total Salaries and Benefits</b>		2.0	\$104,434	2.0	\$111,500
Cost Per FTE Position			52,217		55,750
Statewide Benefit Assessment			2,713		2,912
Payroll Costs		2.0	\$107,147	2.0	\$114,412
<b>Total Personnel</b>		2.0	\$107,147	2.0	\$114,412
<b>Distribution by Source of Funds</b> General Revenue		2.0	107,147	2.0	114,412
Total: All Funds		2.0	\$107,147	2.0	\$114,412

# Department of Children, Youth and Families Agency Summary

	FY 2001		FY 2002		
	FTE	Cost	FTE	Cost	
Distribution by Category					
Classified	831.3	37,716,308	831.3	39,841,235	
Unclassified	44.6	2,561,800	44.6	2,719,538	
Overtime		4,004,156		4,379,434	
Turnover		(1,378,619)		(1,117,118)	
Caseload Overages/Settlements		656,170		-	
Total Salaries	875.9	\$43,559,815	875.9	\$45,823,089	
Benefits					
Retirement		3,446,148		3,244,471	
Medical		5,361,433		5,998,539	
Medical Benefits Salary Disbursement		43,187		45,693	
FICA		3,338,639		3,510,212	
Holiday Pay		458,409		424,527	
Payroll Accrual		-		196,181	
<b>Total Salaries and Benefits</b>	875.9	\$56,207,631	875.9	\$59,242,712	
Cost Per FTE Position		64,171		67,636	
Statewide Benefit Assessment		1,219,978		1,294,119	
Payroll Costs	875.9	\$57,427,609	875.9	\$60,536,831	
Purchased Services					
Medical Services		534,631		574,166	
Educational/Professional/Art Services		1,520,096		1,161,919	
Buildings and Grounds Maintenance		92,791		96,129	
Security Services		333,959		422,155	
Legal Services		148,587		100,256	
Management/Audit Services		3,261,721		2,678,519	
Special Clerical Services		261,529		256,254	

# Department of Children, Youth and Families Agency Summary

	FY 2001		F	Y 2002
	FTE	Cost	FTE	Cost
Miscellaneous Special Services		719,647		515,294
University/College Services		199,668		200,000
Total		\$7,072,629		\$6,004,692
<b>Total Personnel</b>	875.9	\$64,500,238	875.9	\$66,541,523
Distribution by Source of Funds				
General Revenue	582.2	42,376,455	598.6	44,691,990
Federal Funds	293.7	22,123,783	277.3	21,849,533
Total: All Funds	875.9	\$64,500,238	875.9	\$66,541,523

# Department of Children, Youth and Families Central Management

		FY 2001		FY 2002	
	<b>Grade</b>	FTE	Cost	FTE	Cost
Classified					
Assoc Dir Child Welfare (DCYF)	0844 A	1.0	103,107	1.0	107,838
Assoc. Director, Division of Mgmt. & Budget	0143 A	1.0	93,580	1.0	97,623
Chief, Financial Management (DCYF)	0143 A	1.0	83,617	1.0	86,658
Chief of Staff (DCYF)	0142 A	1.0	89,160	1.0	93,039
Assoc. Director, Legal Services (DCYF)	0141 A	1.0	81,207	1.0	84,772
Chief of MIS Research and Evaluation	0141 A	1.0	78,300	1.0	80,640
Administrator of Juvenile Corrections Services	0139 A	1.0	76,372	1.0	79,659
Chief of Human Resources	0138 A	1.0	75,007	1.0	78,256
Administrator, Financial Management-Federal	0137 A	1.0	82,326	1.0	84,873
Assistant to the Director	0135 A	1.0	59,880	1.0	62,535
Chief of Practice Standards (DCYF)	0135 A	1.0	66,786	1.0	70,129
Chief of Staff Development & Training & Cont.	0135 A	1.0	67,891	1.0	70,729
Community Liason/Relations Coordinator	0135 A	1.0	49,217	1.0	49,945
Technical Support Specialist III (Unix/Ntwks)	0135 A	1.0	63,316	1.0	67,020
Senior Legal Counsel	0134 A	10.0	576,452	10.0	607,941
Chief Human Services Business Officer	0A33 A	1.0	71,962	1.0	75,434
Chief Human Services Policy Systems Specialist	0A32 A	2.0	126,026	2.0	134,561
Programmer/Analyst II (SQL/UNIX)	0A32 A	1.0	57,951	1.0	60,858
Technical Support Specialist III (Unix/Ntwk)	0032 A	1.0	56,393	1.0	58,629
Supervisor, Child Protective Investigations	0A31 A	0.9	58,282	0.9	60,305
Principal Human Srvs. Policy & Systems Spec	0A30 A	1.0	59,438	1.0	61,814
Senior Probation & Parole Counselor	0C30 A	1.0	60,025	1.0	62,638
Senior Quality Control Review Supervisor	0130 A	1.0	43,945	1.0	44,595
Clinical Training Specialist	0A29 A	4.0	222,117	4.0	239,533
Casework Supervisor II	0A28 A	1.0	58,453	1.0	60,827
Principal Human Services Business Officer	0A28 A	2.0	103,221	2.0	107,707
Senior Human Services Policy & Systems Spec.	0A28 A	1.0	54,542	1.0	56,908
Supervising Employee Relations Officer	0128 A	1.0	51,072	1.0	53,311
Technical Support Specialist I (Unix/Ntwks)	0328 A	1.0	50,598	1.0	52,751
Asst. Supervisor, Computer Operations	0A27 A	1.0	53,498	1.0	55,823
Human Services Program Planner	0A27 A	1.0	53,720	1.0	56,041
Social Service Analyst	0A27 A	5.0	258,728	5.0	270,865
Consultant Public Health Nurse	0926 A	1.0	73,692	1.0	76,860
Fiscal Management Officer	0J26 A	1.0	50,401	1.0	53,177
Senior Comm. Development Training Specialist	0326 A	1.0	37,180	1.0	37,729
Senior Electronic Computer Programmer	0A26 A	1.0	48,457	1.0	51,053

# Department of Children, Youth and Families Central Management

		FY 2001		FY 2002	
	<b>Grade</b>	FTE	Cost	FTE	Cost
Senior Systems Analyst	0A26 A	1.0	49,491	1.0	51,578
Senior Human Services Business Officer	0A25 A	3.0	142,159	3.0	149,801
Social Caseworker II	0A24 A	1.0	41,188	1.0	42,999
Human Services Policy & Systems Specialist	0322 A	1.0	39,854	1.0	41,580
Implementation Aide	0322 A	4.0	141,288	4.0	148,283
Data Control Clerk	0321 A	9.0	337,273	9.0	352,224
Eligibility Technician	0315 A	10.0	380,565	10.0	395,034
Supervising Preaudit Clerk	0321 A	1.0	31,660	1.0	35,457
Information Services Technician II	0320 A	1.0	33,770	1.0	35,975
Assistant Records Analyst	0319 A	1.0	35,268	1.0	36,796
Customer Service Specialist II	0319 A	1.0	35,427	1.0	37,666
Personnel Aide	0119 A	3.0	102,498	3.0	107,312
Executive Assistant	0118 A	1.0	28,622	1.0	30,525
Service Support Technician I	0318 A	1.0	68,500	1.0	72,744
Property Control & Supply Officer	0317 A	1.0	32,854	1.0	34,754
Clerk Secretary	0116 A	2.0	58,695	2.0	62,327
Customer Service Specialist I	0315 A	2.0	66,401	2.0	69,155
Fiscal Clerk	0314 A	1.0	27,861	1.0	29,086
Principal Preaudit Clerk	0314 A	7.0	205,606	7.0	215,214
Senior Word Processing Typist	0312 A	3.0	74,404	3.0	79,096
Central Mail Room Clerk	0311 G	2.0	55,294	2.0	58,279
Senior Clerk-Typist	0309 A	2.0	57,115	2.0	59,975
Subtotal		111.9	\$5,341,712	111.9	\$5,598,936
Unclassified					
Director, Dept. of Children, Youth & Families	0953 KF	1.0	120,508	1.0	126,737
Executive Director, Administration (DCYF)	0848 A	1.0	117,513	1.0	122,667
Administrative Assistant	0819 A	1.0	37,635	1.0	39,262
Subtotal		3.0	\$275,656	3.0	\$288,666
Quartima			221 701		211 222
Overtime Turnover			231,781 (382,705)		244,233 (199,432)
					(199,432)
Caseload Overages/Settlements			21,566		-
<b>Total Salaries</b>		114.9	\$5,488,010	114.9	\$5,932,403

# Department of Children, Youth and Families Central Management

		FY 2001		FY 2002		
	<u>Grade</u>	FTE	Cost	FTE	Cost	
Benefits Retirement			466,507		445,330	
Medical			400,507 674,606		443,330 800,472	
Medical Benefits Salary Disbursement			6,574		6,500	
FICA			413,747		443,670	
			113,717		113,070	
Holiday Pay			2,256		2,020	
Payroll Accrual			-		26,604	
<b>Total Salaries and Benefits</b>		114.9	\$7,051,700	114.9	\$7,656,999	
Cost Per FTE Position			61,372		66,641	
Statewide Benefits Assessment			163,847		177,426	
Payroll Costs		114.9	\$7,215,547	114.9	\$7,834,425	
Purchased Services						
Medical Services			350		-	
Educational/Professional/Art Services			28,058		25,158	
Buildings and Grounds Maintenance			13,228		14,550	
Legal Services			114,109		80,000	
Management/Audit Services			1,644,581		1,738,379	
Special Clerical Services			136,182		131,253	
Miscellaneous Special Services			15,060		14,572	
University/College Services			199,668		200,000	
Total			\$2,151,236		\$2,203,912	
<b>Total Personnel</b>		114.9	\$9,366,783	114.9	\$10,038,337	
Distribution by Source of Funds						
General Revenue		64.2	5,233,720	65.9	5,760,864	
Federal Funds		50.7	4,133,063	49.0	4,277,473	
<b>Total: All Funds</b>		114.9	\$9,366,783	114.9	\$10,038,337	

#### Department of Children, Youth and Families Children's Behavioral Health Services

			FY 2001	F	Y 2002
	<b>Grade</b>	FTE	Cost	FTE	Cost
Classified					
Chief of Children's Behavioral Health	0141 A	1.0	85,396	1.0	86,658
Project Coordinator, Project Reach RI	0137 A	1.0	65,875	1.0	68,769
Asst. Admin. Family & Children's Services	0A35 A	1.0	74,915	1.0	78,021
Chief Casework Supervisor	0A34 A	1.0	63,043	1.0	69,581
Community Services Coordinator	0A34 A	5.0	357,647	5.0	379,360
Educational Services Coordinator (DCYF)	0133 A	0.9	48,904	0.9	50,764
Project Coordinator, Family Preservation	0A33 A	1.0	63,554	1.0	66,216
Project Coordinator (CASSP)	0A33 A	1.0	67,807	1.0	70,567
Clinical Psychologist	0A27 A	2.0	112,858	2.0	117,420
Clinical Social Worker	0A27 A	2.0	102,352	2.0	106,688
Clerk Secretary	0B16 A	1.0	34,030	1.0	36,627
Senior Word Processing Typist	0312 A	2.0	56,262	2.0	59,649
Subtotal		18.9	\$1,132,643	18.9	\$1,190,320
Unclassified					
Coordinator of Educational Services	0830 A	0.6	35,076	0.6	35,754
Subtotal		0.6	\$35,076	0.6	\$35,754
Overtime			6,162		6,442
Turnover			(91,696)		(119,308)
<b>Total Salaries</b>		19.5	\$1,082,185	19.5	\$1,113,208
Benefits					
Retirement			95,557		86,622
Medical			120,738		126,496
Medical Benefits Salary Disbursement			1,113		1,113
FICA			82,782		85,159
Payroll Accrual			-		5,277
<b>Total Salaries and Benefits</b>		19.5	\$1,382,375	19.5	\$1,417,875
Cost Per FTE Position			70,891		72,712

#### Department of Children, Youth and Families Children's Behavioral Health Services

		FY 2001		FY 2002	
	<u>Grade</u>	FTE	Cost	FTE	Cost
Statewide Benefit Assessment			33,788		34,749
Payroll Costs		19.5	\$1,416,163	19.5	\$1,452,624
Purchased Services					
Medical Services			83,440		218,536
Educational/Professional/Art Services			304,103		304,103
Miscellaneous Special Services			158,119		158,119
Total			\$545,662		\$680,758
<b>Total Personnel</b>		19.5	\$1,961,825	19.5	\$2,133,382
Distribution by Source of Funds					
General Revenue		9.1	912,262	9.7	1,066,104
Federal Funds		10.4	1,049,563	9.8	1,067,278
Total: All Funds		19.5	\$ 1,961,825	19.5	\$ 2,133,382

#### **Department of Children, Youth and Families Juvenile Correctional Services**

			FY 2001	I	FY 2002
	<u>Grade</u>	FTE	Cost	FTE	Cost
Classified					
Superintendent (RI Training School)	0145 A	1.0	73,869	1.0	77,144
Associate Director (RITS DCYF)	0844 A	1.0	101,387	1.0	105,777
Associate Director, Juvenile Correction Srvs.	0143 A	1.0	93,243	1.0	97,292
Clinical Director, Psychologist	0141 A	1.0	70,604	1.0	73,714
Deputy Superintendent (RI Training School)	0140 A	1.0	73,696	1.0	77,339
Asst Principal, Youth Correctional Ed. Cent.	0835 A	1.0	65,303	1.0	68,033
Probation & Parole Supervisor	0C32 A	6.0	391,681	6.0	410,994
Cottage Manager	0J31 A	8.0	495,625	8.0	515,947
Senior Probation & Parole Counselor	0C30 A	6.0	371,041	6.0	387,353
Internship/Volunteer Coordinator, Corrections	0C29 A	1.0	59,536	1.0	62,025
Probation & Parole Counselor II	0C28 A	36.0	1,853,217	36.0	1,955,221
Clinical Social Worker	0J27 A	8.0	389,949	8.0	410,143
Shift Coordinator, (RI Training School)	0326 A	4.0	174,943	4.0	182,761
Asst, Building & Grounds Officer	0324 A	1.0	43,730	1.0	45,629
Juvenile Program Worker	2322 A	116.5	4,255,388	116.5	4,484,407
Registered Nurse B	0921 A	2.0	99,430	2.0	108,638
Building Maintenance Supervisor	0320 A	1.0	36,814	1.0	38,428
Registered Nurse A	0920 A	2.0	99,186	2.0	110,630
Carpenter Supervisor	0318 G	1.0	32,952	1.0	34,916
Juvenile Probation & Parole Srvcs Tech	0C18 A	3.0	105,066	3.0	112,429
Principal Cook	0318 A	1.0	38,864	1.0	40,365
Treatment Specialist	0317 A	1.0	31,102	1.0	33,593
Clerk Secretary	0316 A	2.0	68,959	2.0	71,931
Senior Maintenance Technician (Corrections)	0316 G	1.0	31,641	1.0	33,029
Senior Cook	0315 A	3.0	104,249	3.0	108,285
Principal Clerk-Stenographer	0313 A	1.0	31,487	1.0	32,847
Senior Laundry Worker	0312 A	1.0	31,181	1.0	32,470
Senior Word Processing Typist	0312 A	7.0	189,359	7.0	198,985
Senior Clerk-Stenographer	2310 A	2.0	57,439	2.0	59,080
Cook's Helper	0309 A	4.0	112,780	4.0	118,562
Senior Clerk-Typist	0309 A	1.0	27,464	1.0	28,837
Subtotal		225.5	\$9,611,185	225.5	\$10,116,804

#### **Department of Children, Youth and Families Juvenile Correctional Services**

		FY 2001		FY 2002	
	<b>Grade</b>	FTE	Cost	FTE	Cost
Unclassified	0040	1.0	70.026	1.0	
Special Education Director/Principal	0840 A	1.0	79,036	1.0	82,368
School Psychologist	0002 A	1.0	40,371	1.0	44,752
School Social Worker	0002 A	1.0	70,760	1.0	71,806
Teacher, Academic/Diagnostic Class Teacher	0001 A	1.0	65,646	1.0	69,190
Teacher (Home Economics)	0001 A	1.0	65,059	1.0	67,748
Teacher, Academic/Industrial Arts	0001 A	1.0	66,338	1.0	69,190
Teacher, Academic/Physical Education	0001 A	1.0	66,445	1.0	69,190
Teacher Academic	0001 A	22.0	1,105,306	22.0	1,187,653
Teacher Academic (Special Ed.)	0001 A	10.0	587,836	10.0	621,964
Teacher Academic-Health Nurse	0001 A	1.0	60,903	1.0	63,424
Teacher Academic-Industrial Arts	0001 A	1.0	43,368	1.0	47,833
Subtotal		41.0	\$2,251,068	41.0	\$2,395,118
Overtime			1,601,093		1,519,681
Turnover			(503,490)		(370,575)
Turnover			(303,490)		(370,373)
<b>Total Salaries</b>		266.5	\$12,959,856	266.5	\$13,661,028
Benefits					
Retirement			1,005,247		950,530
Medical			1,643,822		1,826,238
Medical Benefits Salary Disbursement			6,786		6,870
FICA			1,013,290		1,063,990
Holiday Pay			280,385		265,079
Payroll Accrual			-		57,697
<b>Total Salaries and Benefits</b>		266.5	\$16,909,386	266.5	\$17,831,432
Cost Per FTE Position			63,450		66,910
Statewide Benefit Assessment			356,663		380,260
Payroll Costs		266.5	\$17,266,049	266.5	\$18,211,692

#### **Department of Children, Youth and Families Juvenile Correctional Services**

			FY 2001	FY 2002	
	<u>Grade</u>	FTE	Cost	FTE	Cost
Denska and Coursiana					
Purchased Services			251 011		
Medical Services			351,044		255,285
Educational/Professional/Art Services			526,097		529,130
Buildings and Grounds Maintenance			61,157		61,332
Security Services			18,843		19,625
Legal Services			10,000		2,000
Management/Audit Services			85,140		85,140
Special Clerical Services			27,250		25,875
Miscellaneous Special Services			163,100		159,242
Total			\$1,242,631		\$1,137,629
612i3482.88sonnel		266.5	\$18,508,680	266.5	\$19,349,321
Distribution by Source of Funds					
Gener482Revenue		258.5	17,953,540	258.4	18,764,240
Feder482Funds		8.0	555,140	8.1	585,081
612i348: Al82Funds		266.5	18,508,680	266.5	19,349,321

### **Department of Children, Youth and Families Child Welfare**

			FY 2001	FY 2002	
	<u>Grade</u>	FTE	Cost	FTE	Cost
Classified					
Admin. Family & Children's Services	0141 A	1.0	77,081	1.0	80,640
Chief of Program Dev Contracts & Standards	0141 A	1.0	85,574	1.0	89,277
Regional Director	0141A	4.0	332,018	4.0	352,114
Chief Child Protective Investigator	013 A	1.0	75,566	1.0	78,772
Assistant Administrator	0135 A	1.0	52,817	1.0	55,158
Asst Admin, Family & Children's Services	0A35 A	3.0	215,697	3.0	227,214
Chief of Performance Measures	0135 A	1.0	59,880	1.0	62,535
Chief Case Work Supervisor	0A34 A	1.0	63,043	1.0	69,581
Chief Case Work Supervisor	0A34 A	1.0	60,900	1.0	63,654
Community Services Coordinator	0A34 A	1.0	72,106	1.0	76,561
Chief Human Services Policy Syst Specialist	0A32 A	1.0	67,612	1.0	70,395
Substance Abuse Coordinator	0132 A	1.0	52,238	1.0	54,535
Supervisor, Child Protective Investigations	0A31 A	13.0	834,079	13.0	872,038
Principal Human Services Policy & Syst Spec	0A30 A	1.0	62,815	1.0	65,387
Senior Case Work Supervisor	0A30 A	1.0	60,374	1.0	62,982
Clinical Training Specialist	0A29 A	6.0	316,282	6.0	337,728
Casework Supervisor II	0A28 A	51.0	2,782,026	51.0	2,920,978
Principal Resource Specialist	0A28 A	1.0	58,203	1.0	60,581
Sr Human Svs Policy & Systems Specialist	0A28 A	2.0	111,154	2.0	115,854
Child Development Specialist	0A27 A	1.0	56,250	1.0	58,535
Inspector (DCYF)	0127 A	2.0	96,679	2.0	100,767
Child Protective Investigator	0A26 A	66.0	3,321,247	66.0	3,495,083
Senior Resource Specialist	0A26 A	4.0	211,118	4.0	220,768
Social Caseworker II	0A24 A	256.0	10,837,714	256.0	11,476,248
Jr. Human Svs Policy & Systems Specialist	0A22 A	1.0	43,562	1.0	45,472
Social Caseworker	0A22 A	1.0	41,176	1.0	43,437
Asst. Coordinator, Resident Services	0321 A	1.0	39,352	1.0	41,045
Case Aide Technician	0321 A	17.0	595,825	17.0	738,193
Human Services Facility Inspector	0A17 A	3.0	92,326	3.0	97,845
Clerk Secretary	0B16 A	2.0	64,150	2.0	69,020
Principal Clerk-Stenographer	0313 A	1.0	24,962	1.0	26,571
Senior Word Processing Typist	0312 A	27.0	740,210	27.0	778,008
Telephone Operator	0310 A	1.0	26,732	1.0	28,199
Subtotal		475.0	\$21,630,768	475.0	\$22,935,175

#### Department of Children, Youth and Families Child Welfare

		FY 2001		FY 2002	
	<u>Grade</u>	FTE	Cost	FTE	Cost
Orientine			2 165 120		2 600 079
Overtime			2,165,120		2,609,078
Turnover			(400,728)		(427,803)
Caseload Overages/Settlements			634,604		-
<b>Total Salaries</b>		475.0	\$24,029,764	475.0	\$25,116,450
Benefits					
Retirement			1,878,837		1,761,989
Medical			2,922,267		3,245,333
Medical Benefits Salary Disbursement			28,714		31,210
FICA			1,828,820		1,917,393
Holiday Pay			175,768		157,428
Payroll Accrual			-		106,603
5					,
<b>Total Salaries and Benefits</b>		475.0	\$30,864,170	475.0	\$32,336,406
Cost Per FTE Position			64,977		68,077
Statewide Benefit Assessment			665,680		701,684
Payroll Costs		475.0	\$31,529,850	475.0	\$33,038,090
Purchased Services					
Medical Services			99,797		100,345
Educational/Professional/Art Services			661,838		303,528
Buildings & Grounds Maintenance			18,406		20,247
Security Services			315,116		402,530
Legal Services			24,478		18,256
Management/Audit Services			1,532,000		855,000
Special Clerical Services			98,097		99,126
Miscellaneous Special Services			383,368		183,361
Total			\$3,133,100		\$1,982,393
<b>Total Personnel</b>		475.0	\$34,662,950	475.0	\$35,020,483

#### Department of Children, Youth and Families Child Welfare

		FY 2001		FY 2002	
	<b>Grade</b>	FTE	Cost	FTE	Cost
<b>Distribution by Source of Funds</b> General Revenue		250.5	18,276,933	264.5	19,100,782
Federal Funds		224.5	16,386,017	210.5	15,919,701
Total: All Funds		475.0	\$34,662,950	475.0	\$35,020,483

## Department of Health Agency Summary

	FY 2001		FY 2002		
—	FTE	Cost	FTE	Cost	
Distribution by Category					
Classified	462.5	22,788,317	474.5	24,352,812	
Unclassified	13.6	724,698	13.6	757,086	
Overtime		101,352		87,854	
Turnover		(1,767,646)		(1,675,430)	
<b>Total Salaries</b>	476.1	21,846,721	488.1	23,522,322	
Benefits					
Retirement		1,923,460		1,846,055	
Medical		2,910,009		3,309,159	
Medical Benefits Salary Disbursement		28,552		28,386	
FICA		1,635,115		1,762,302	
Payroll Accrual		-		111,278	
<b>Total Salaries and Benefits</b>	476.1	\$28,343,857	488.1	\$30,579,502	
Cost Per FTE Position		59,533		62,655	
Statewide Benefit Assessment		688,346		735,464	
Payroll Costs	476.1	\$29,032,203	488.1	\$31,314,966	
Purchased Services					
Medical Services		449,951		458,448	
Architect/Engineering Services		106,897		2,705	
Educational/Professional/Art Services		2,663,408		2,063,566	
Buildings and Grounds Maintenance		14,212		16,212	
Legal Services		40,000		50,000	
Management/Audit Services		2,307,042		1,429,077	
Special Clerical Services		41,496		28,550	
Miscellaneous Special Services		414,985		259,961	
University/College Contractual Transfers		127,500		156,000	
Total		\$6,165,491		\$4,464,519	
<b>Total Personnel</b>	476.1	\$35,197,694	488.1	\$35,779,485	

## Department of Health Agency Summary

	FY	Z <b>2001</b>	FY 2002		
	FTE	Cost	FTE	Cost	
Distribution by Source of Funds					
General Revenue	267.5	17,619,102	262.8	18,368,853	
Federal Funds	172.3	14,684,186	186.6	14,654,176	
Restricted Receipts	36.3	2,731,001	38.7	2,673,702	
Other Funds	-	163,405	-	82,754	
Total: All Funds	476.1	\$35,197,694	488.1	\$35,779,485	

# Department of Health Central Management

		FY 2001		FY 2002	
	<u>Grade</u>	FTE	Cost	FTE	Cost
Classified					
Director of Health	0955KF	1.0	127,394	1.0	132,760
Assistant Medical Director (DOH)	0251 A	0.2	22,885	0.2	23,848
Deputy Director of Health	0145 A	1.0	102,293	1.0	106,573
Associate Dir of Health (Hlth Policy)	0143 A	1.0	93,110	1.0	97,073
Assistant Director, Community Affairs	0141 A	1.0	83,099	1.0	86,555
Assistant Director, Legal Services	0141 A	1.0	84,823	1.0	88,457
Assistant Director for Business Affairs	0140 A	1.0	74,818	1.0	79,587
Assistant Director of Health (Adj. Pers.)	0140 A	1.0	79,294	1.0	84,039
Chief, Office of Special Projects	0137 A	1.0	72,446	1.0	75,520
Chief Health Program Evaluator	0137 A	4.0	271,431	4.0	282,706
Asst. Admin., Comm. & Plan. Services	0135 A	4.0	237,003	4.0	248,005
Health Program Administrator	0135 A	2.1	144,857	2.1	151,072
Technical Support Spec III (Unix/Network)	0335 A	1.0	56,840	1.0	62,223
Chief, Data Operations	0133 A	1.0	62,839	1.0	65,493
Health Policy Analyst	0133 A	4.0	236,855	4.0	246,940
Programmer Analyst II (Oracle)	0332 A	1.0	52,456	1.0	57,430
Programmer Analyst II (SQL/Unix)	0332 A	2.0	106,907	2.0	115,645
Technical Support Specialist II	0332 A	1.0	47,941	1.0	52,107
Sr. Public Health Promotion Specialist	0131 A	3.0	147,753	3.0	155,582
Supervising Accountant	0331 A	1.0	53,756	1.0	56,981
Principal Systems Analyst	0329 A	2.3	117,912	2.3	124,755
Principal Program Analyst	0328 A	1.0	48,475	1.0	52,049
Programmer/Analyst I (Oracle)	0328 A	1.0	44,250	1.0	46,146
Programmer/Analyst I (SQL/Unix)	0328 A	2.0	94,109	2.0	98,121
Supervising Employee Relations Officer	0128 A	1.0	51,174	1.0	53,654
Tech Support Spec (Unix/Network)	0328 A	1.0	47,519	1.0	50,441
Principal Research Technician	0327 A	1.0	49,394	1.0	51,468
Business Management Officer	0126 A	0.2	8,590	0.2	9,277
Senior Electronic Computer Programmer	0326 A	1.0	47,142	1.0	49,274
Coordinator of Library Services	0325 A	1.0	40,261	1.0	43,271
Manager of Printing and Other Services	0325 A	1.0	44,099	1.0	45,989
Administrative Officer	0324 A	1.0	36,889	1.0	38,557
Senior Information & Public Relations Spec	0324 A	1.0	42,933	1.0	44,751
Program Analyst	0322 A	1.0	29,600	1.0	30,913
Data Entry Unit Supervisor	0321 A	2.0	84,382	2.0	87,919
Accountant	0320 A	3.0	103,863	3.0	107,018
Assistant Records Analyst	0319 A	1.0	31,985	1.0	35,017

## Department of Health Central Management

		FY 2001		FY 2002	
	Grade	FTE	Cost	FTE	Cost
Personnel Aide	0119 A	1.0	36,146	1.0	37,781
Senior Teller	0318 A	1.0	32,055	1.0	34,521
Systems Support Technician I	0318 A	1.0	27,056	1.0	28,863
Chief Clerk	0316 A	0.5	17,212	0.5	17,936
Supervising Offset Pressperson	0316 A	1.0	32,025	1.0	33,398
Assistant Supervisor Data Entry Operator	0314 A	1.0	31,908	1.0	33,235
Genealogical Clerk	0314 A	4.0	119,487	4.0	125,487
Supervisor Word Processing Typist	0313 A	1.0	29,193	1.0	30,728
Offset Pressperson	0312 A	1.0	29,870	1.0	31,150
Senior Word Processing Typist	0312 A	3.0	75,126	3.0	78,886
Data Entry Operator	0310 A	2.0	51,798	2.0	55,268
Senior Clerk Typist	0309 A	2.0	52,081	2.0	55,405
Senior Clerk	0308 A	1.0	27,003	1.0	28,160
Subtotal		73.3	\$3,642,337	73.3	\$3,828,034
The ploast the d					
Unclassified	0823 A	1.0	44 225	1.0	16 025
Executive Secretary Sr. Administrative Aide	0823 A 0821 A	1.0	44,335	1.0	46,235
	0821 A 0817 A	2.0	41,714		43,966
Confidential Secretary	0817 A		69,720	2.0	73,861
Subtotal		4.0	\$155,769	4.0	\$164,062
Total Payroll		77.3	\$3,798,106	77.3	\$3,992,096
Turnover			(374,284) (1)		(392,395) (1)
<b>Total Salaries</b>		77.3	\$3,423,822	77.3	\$3,599,701
Benefits					
Retirement			303,016		281,857
Medical			433,360		480,629
Medical Benefits Salary Disbursement			1,050		1,050
FICA			256,668		269,714
Payroll Accrual			-		17,236
<b>Total Salaries and Benefits</b>		77.3	\$4,417,916	77.3	\$4,650,187
Cost Per FTE Position			57,123		60,158

### Department of Health Central Management

		FY 2001		FY 2002	
	<u>Grade</u>	FTE	Cost	FTE	Cost
Statewide Benefit Assessment			107,506		113,030
Payroll Costs		77.3	\$4,525,422	77.3	\$4,763,217
Purchased Services					
Educational/Professional/Art Services			67,039		58,916
Management/Audit Services			535,878		393,835
Special Clerical Services			6,396		250
Miscellaneous Special Services			45,755		15,000
Total			\$655,068		\$468,001
<b>Total Personnel</b>		77.3	\$5,180,490	77.3	\$5,231,218
Distribution by Source of Funds					
General Revenue		30.8	2,046,308	30.8	2,124,009
Federal Funds		23.9	1,541,355	23.9	1,551,465
Restricted Receipts		22.6	1,429,422	22.6	1,472,990
Other Funds		-	163,405		82,754
Total: All Funds		77.3	\$5,180,490	77.3	\$5,231,218

#### Department of Health State Medical Examiner

		F	Y 2001	F	Y 2002
	<u>Grade</u>	FTE	Cost	FTE	Cost
Classified					
Deputy Chief Medical Examiner	0252 A	1.0	117,695	1.0	127,609
Assistant Med Examiner Forensic Path.	0251 A	2.0	207,206	2.0	221,942
Medicolegal Administrator	0132 A	1.0	47,272	1.0	51,840
Senior Scene Investigator	0330 A	1.0	55,645	1.0	57,964
Scene Investigator	0328 A	4.0	191,304	4.0	201,483
Medical Examiners Agent	0320 A	3.0	90,434	3.0	97,152
Assistant Business Management Officer	0319 A	1.0	36,145	1.0	37,625
Executive Assistant	0118 A	1.0	27,056	1.0	28,863
Principal Clerk Stenographer	0313 A	1.0	29,290	1.0	31,890
Senior Word Processing Typist	0312 A	1.0	26,152	1.0	28,048
Subtotal		16.0	\$828,199	16.0	\$884,416
TT 1					
Unclassified	00 <i>65</i> E	1.0	124 905	1.0	140 593
Chief Medical Examiner	0965 F	1.0	134,895	1.0	140,582
Associate Executive Assistant	0826 A	1.0	44,731	1.0	46,647
Subtotal		2.0	\$179,626	2.0	\$187,229
Overtime			55,825		58,000
Turnover			(20,155)		(21,433)
<b>Total Salaries</b>		18.0	\$1,043,495	18.0	\$1,108,212
Benefits					
Retirement			87,409		82,232
Medical			106,529		118,167
Medical Benefits Salary Disbursement			4,204		4,204
FICA			67,404		71,025
Payroll Accrual			-		4,998
<b>Total Salaries and Benefits</b>		18.0	\$1,309,041	18.0	\$1,388,838
Cost Per FTE Position			72,725		77,158
Statewide Benefit Assessment			31,013		32,977
Payroll Costs		18.0	\$1,340,054	18.0	\$1,421,815

#### Department of Health State Medical Examiner

		FY 2001		FY 2002	
	<u>Grade</u>	FTE	Cost	FTE	Cost
Purchased Services					
Medical Services			35,000		48,542
Building and Grounds Maintenance			8,000		10,000
Special Clerical Services			4,000		6,000
Miscellaneous Special Services			35,000		37,000
Total			\$82,000		\$101,542
<b>Total Personnel</b>		18.0	\$1,422,054	18.0	\$1,523,357
Distribution by Source of Funds					
General Revenue		18.0	1,422,054	18.0	1,523,357
<b>Total: All Funds</b>		18.0	\$1,422,054	18.0	\$1,523,357

### Department of Health Family Health

		FY 2001		FY	2002
	<u>Grade</u>	FTE	Cost	FTE	Cost
Classified					
Medical Director, Family Health	0252 A	1.0	138,065	1.0	144,114
Asst Medical Director (DOH)	0251 A	1.0	134,740	1.0	140,231
Chief of Management Services (Health)	0138 A	1.0	75,173	1.0	78,350
Chief, Children Special Health Care Needs	0137 A	1.0	72,604	1.0	75,676
Chief Off of Women, Inf & Child (WIC)	0137 A	1.0	62,812	1.0	71,423
Chief Health Program Evaluator	0137 A	1.0	68,010	1.0	71,921
Asst Admin Comm & Planning Services	0135 A	5.0	299,676	5.0	317,601
Health Program Administrator	0135 A	3.0	195,934	3.0	205,293
Supervising Industrial Hygienist	0334 A	0.1	6,277	0.1	6,670
Supervisor, Public Health Labs (Chem)	0333 A	0.5	30,728	0.5	32,277
Health Policy Analyst	0133 A	4.6	250,247	5.6	310,640 (2)
Public Health Epidemiologist	0331 A	2.5	116,006	2.5	125,194
Assistant Health Program Administrator	0131 A	3.0	171,579	3.0	178,848
Sr. Public Health Promotion Specialist	0131 A	11.5	563,461	12.5	646,103 <sup>(3)</sup>
Senior Industrial Hygienist	0330 A	0.6	30,141	0.6	32,333
Principal Systems Analyst	0329 A	1.7	84,238	1.7	88,569
Public Health Promotion Specialist	0329 A	1.0	47,253	1.0	49,204
Principal Resource Specialist	0328 A	1.0	51,935	2.0	91,213 <sup>(4)</sup>
Principal Program Analyst	0328 A	1.0	49,518	1.0	51,851
Sr. Human Services Policy & Sys. Spec.	0128 A	-	-	1.0	37,132 <sup>(5)</sup>
Assistant Admin-Substance Abuse	0128 A	1.0	52,194	1.0	54,368
Industrial Hygienist	0327 A	2.3	86,458	2.3	93,044
Public Health Nutritionist	0327 A	1.0	38,603	1.0	42,297
Consultant Public Health Nurse	0926 A	1.0	73,999	1.0	76,993
Senior Chemist	0326 A	1.0	45,224	1.0	47,139
Information Specialist		-	-	1.0	41,979 <sup>(6)</sup>
Business Management Officer	0126 A	0.8	34,362	0.8	37,110
Chief Field Investigator	0B24 A	1.0	46,036	1.0	48,711
Systems Support Tech III	0324 A	1.0	43,772	1.0	45,629
Comm Health Nurse Coordinator	0923 A	2.0	129,805	2.0	136,241
Program Analyst	0322 A	1.0	35,316	1.0	36,829
Sr. Community Program Liaison Worker	0322 A	1.0	32,088	1.0	34,506
Assistant Administrative Officer	0321 A	1.0	38,508	1.0	40,349
Assistant Business Management Officer	0319 A	1.0	30,073	1.0	31,420
Community Program Liaison Worker	0319 A	4.0	123,147	4.0	131,415
Property Control and Supply Officer	0317 A	1.0	33,601	1.0	35,327

### Department of Health Family Health

		FY 2001		FY 2002	
	<b>Grade</b>	FTE	Cost	FTE	Cost
Clerk Secretary	0116 A	1.0	29,533	1.0	31,866
Electronic Computer Operator	0315 A	1.0	32,302	1.0	34,136
Information Aide	0115 A	1.0	28,795	1.0	30,663
Assistant Supervising Data Entry Operator	0314 A	1.0	29,219	1.0	30,897
Fiscal Clerk	0314 A	3.0	86,023	3.0	91,125
Senior Word Processing Typist	0312 A	1.0	24,077	1.0	25,516
Word Processing Typist	0310 A	3.0	70,736	3.0	75,883
Subtotal		72.6	\$3,592,268	77.6	\$4,008,086
Unclassified					
Administrative Aide	0314 A	0.6	20,084	0.6	20,461
Administrative Aide	0311 A	1.0	31,126	1.0	32,425
Subtotal		1.6	\$51,210	1.6	\$52,886
Turnover			(158,212)		(171,323)
<b>Total Salaries</b>		74.2	3,485,266	79.2	3,889,649
Benefits					
Retirement			308,448		310,071
Medical			475,989		564,589
Medical Benefits Salary Disbursement			6,202		6,202
FICA			260,144		290,731
Payroll Accrual			-		18,306
<b>Total Salaries and Benefits</b>		74.2	\$4,536,049	79.2	\$5,079,548
Cost Per FTE Position			61,149		64,152
Statewide Benefit Assessment			109,437		122,136
Payroll Costs		74.2	\$4,645,486	79.2	\$5,201,684

### Department of Health Family Health

		FY 2001		FY 2002	
	<b>Grade</b>	FTE	Cost	FTE	Cost
Purchased Services					
Medical Services			147,461		139,416
					,
Educational/Professional/Art Services			1,514,254		1,092,385
Management/Audit Services			722,944		262,944
Miscellaneous Special Services			53,837		59,004
Total			\$2,438,496		\$1,553,749
<b>Total Personnel</b>		74.2	\$7,083,982	79.2	\$6,755,433
Distribution by Source of Funds					
General Revenue		17.5	1,406,746	17.5	1,440,667
Federal Funds		53.3	5,284,789	58.3	5,060,129
Restricted Receipts		3.4	392,447	3.4	254,637
Total: All Funds		74.2	\$7,083,982	79.2	\$6,755,433

### Department of Health Health Services Regulation

		FY 2001		FY	2002
	<u>Grade</u>	FTE	Cost	FTE	Cost
Classified					
Sr. Public Health Physician	0248 A	0.8	86,578	0.8	89,280
Associate Director of Health (Hlth Serv Reg)	0143 A	1.0	92,215	1.0	96,395
Chief - Facilities Regulations	0139 A	1.0	77,943	1.0	81,228
Chief - Health Profession Regulations	0139 A	1.0	67,357	1.0	70,244
Chief - Health Systems Development	0139 A	1.0	77,360	1.0	80,653
Chief - Office of Investigations	0137 A	1.0	65,944	1.0	68,926
Chief Health Program Evaluator	0137 A	1.0	62,874	1.0	65,717
Deputy Chief of Legal Services	0137 A	1.1	108,190	1.1	112,310
Chief, Compl Regu Sec (Pharmacy)	0335 A	1.0	57,390	1.0	59,849
Asst. Admin. Comm. & Planning Serv.	0135 A	2.0	130,774	2.0	136,238
Chief, Emergency Medical Services	0135 A	1.0	64,585	1.0	68,965
Health Program Administrator	0135 A	1.0	66,184	1.0	68,985
Chief Program Development	0134 A	1.0	59,193	1.0	61,729
State Director of Nursing Education	0134 A	1.0	54,963	1.0	59,496
Health Policy Analyst	0133 A	6.5	362,143	6.5	381,589
Prin. Public Health Promotion Specialist	0133 A	1.0	62,633	1.0	65,215
Physical Therapist (Hab. Rehab)	0332 A	1.0	47,423	1.0	51,693
Pharmacy Inspector	0331 A	1.0	54,556	1.0	56,878
Sr. Public Health Promotion Specialist	0131 A	3.0	138,979	3.0	146,543
Training Coordinator (EMS)	0313 A	1.0	50,330	1.0	52,486
Principal Mental Retardation Evaluator	0330 A	2.0	109,933	2.0	114,395
Principal Health Facility Surveyor	0329 A	2.0	99,315	2.0	105,106
Clinical Social Worker	0327 A	4.0	181,250	4.0	191,480
Public Health Nutritionist	0327 A	1.0	42,587	1.0	44,412
Consultant Public Health Nurse	0926 A	1.0	73,252	1.0	76,256
Principal Nursing Care Evaluator	0926 A	2.0	144,649	2.0	151,912
Senior Health Facility Surveyor	0326 A	2.0	94,951	2.0	98,939
Administrative Officer	0324 A	3.0	130,934	3.0	136,459
Senior Nursing Care Evaluator	0923 A	3.0	203,859	3.0	212,350
Field Techician (EMS)	0323 A	1.0	31,981	1.0	35,076
Health Facility Surveyor	0323 A	3.0	117,838	3.0	127,141
Program Analyst	0322 A	1.0	40,184	1.0	42,434
Systems Support Technician II	0321 A	1.0	31,428	1.0	33,764
Nursing Care Evaluator	0920 A	10.0	578,829	10.0	606,304
Chief Field Inspector (Hairdressing)	0320 A	1.0	33,653	1.0	35,975
Confidential Secretary	0817 A	1.0	35,715	1.0	38,498

### Department of Health Health Services Regulation

		FY 2001		F	Y 2002
	<u>Grade</u>	FTE	Cost	FTE	Cost
Chief Clerk	0316 A	4.0	138,269	4.0	144,661
Clerk Secretary	0116 A	1.0	32,758	1.0	34,861
Data Control Clerk	0315 A	2.0	64,713	2.0	67,441
Fiscal Clerk	0314 A	2.0	59,619	2.0	62,143
Supervising Word Processing Typist	0313 A	1.0	31,517	1.0	32,847
Principal Clerk Typist	0312 A	2.0	56,417	2.0	59,649
Sr. Word Processing Typist	0312 A	2.0	56,334	2.0	58,724
Word Processing Typist	0310 A	2.0	49,478	2.0	50,289
Senior Clerk Typist	0309 A	1.0	29,035	1.0	30,259
Subtotal		83.4	\$4,256,112	83.4	\$4,465,794
Unclassified					
Chief Administrative Officer	0966 F	1.0	133,059	1.0	138,664
Staff Attorney IV	0834 A	1.0	60,776	1.0	63,380
Executive Assistant	0118 A	1.0	35,395	1.0	37,395
Confidential Secretary	0817 A	1.0	35,988	1.0	37,471
Subtotal		4.0	\$265,218	4.0	\$276,910
<b>Total Personnel</b>		87.4	4,521,330	87.4	4,742,704
Overtime			16,240		1,000
Turnover			(348,105)		(363,588)
<b>Total Salaries</b>		87.4	\$4,189,465	87.4	\$4,380,116
Benefits					
Retirement			369,331		342,886
Medical			554,771		615,059
Medical Benefits Salary Disbursement			4,260		4,276
FICA			315,444		330,958
Payroll Accrual			-		20,980
<b>Total Salaries and Benefits</b>		87.4	\$5,433,271	87.4	\$5,694,275
Cost Per FTE Position			62,166		65,152

### Department of Health Health Services Regulation

		FY 2001		<b>FY 2001 FY 2</b>			Y 2002
	<b>Grade</b>	FTE	Cost	FTE	Cost		
Statewide Benefit Assessment			131,039		137,504		
Payroll Costs		87.4	\$5,564,310	87.4	\$5,831,779		
Purchased Services							
Medical Services			6,500		9,500		
Architect/Engineering Services			1,000		1,000		
Educational/Professional/Art Services			20,500		30,683		
Legal Services			40,000		50,000		
Management/Audit Services			110,000		164,758		
Special Clerical Services			6,300		7,300		
Miscellaneous Special Services			91,601		6,700		
Total			\$275,901		\$269,941		
<b>Total Personnel</b>		87.4	\$5,840,211	87.4	\$6,101,720		
Distribution by Source of Funds							
General Revenue		59.8	4,044,551	59.8	4,212,105		
Federal Funds		20.6	1,386,152	20.6	1,458,737		
Restricted Receipts		7.0	409,508	7.0	430,878		
<b>Total: All Funds</b>		87.4	\$5,840,211	87.4	\$6,101,720		

#### Department of Health Environmental Health

		FY 2001		FY	2002	
	<b>Grade</b>	FTE	Cost	FTE	Cost	-
Classified						
Executive Director, Environmental Health	0144 A	1.0	96,217	1.0	100,245	
Chief - Drinking Water Quality	0139 A	1.0	73,825	1.0	77,164	
Chief - Food Protection & Sanitation	0139 A	1.0	72,680	1.0	76,431	
Chief - Occupational & Radiological Health	0139 A	1.0	74,894	1.0	78,039	
Pr. Environ Health Risk Assess. Toxicologist	0139 A	1.0	72,278	1.0	76,801	
Chief Health Program Evaluator	0137 A	0.6	41,240	1.0	74,026	(7)
Asst. Admin., Comm & Plan. Services	0135 A	1.0	61,751	1.0	68,193	
Chief Environmental Health Food Specialist	0135 A	1.0	67,195	1.0	69,981	
Environ Health Risk Assess. Toxicologist	0135 A	1.0	66,422	1.0	69,218	
Supervising Sanitary Engineer	0135 A	1.0	49,217	1.0	53,324	
Supervising Industrial Hygienist	0334 A	2.8	176,649	2.8	185,810	
Supervising Radiological Health Specialist	0334 A	1.0	64,248	1.0	66,947	
Principal Sanitary Engineer	0333 A	1.0	51,370	1.0	55,699	
Supervising Environmental Health Food Spec	0333 A	5.0	310,097	5.0	323,998	
Supervisor, Public Health Labs (Chem)	0333 A	0.4	21,402	0.4	22,490	
Chief Sanitarian	0133 A	1.0	62,955	1.0	65,608	
Public Health Epidemiologist	0331 A	0.5	24,781	0.5	25,843	
Sr. Sanitary Engineer	0331 A	1.0	48,519	1.0	52,057.0	
Compliance Eval/Standardization Officer	0131 A	1.0	55,133	1.0	61,147	
Associate Senior Sanitary Engineer	0330 A	1.0	55,338	1.0	57,661	
Radiological Health Specialist	0330 A	2.0	80,656	2.0	85,717	
Senior Environmental Health Food Specialist	0330 A	4.0	207,870	4.0	218,104	
Sr. Industrial Hygienist	0330 A	2.4	127,118	2.4	135,260	
Prin. Comm. Develop. Training Specialist	0329 A	-	-	1.0	29,799	(8)
Engineer Tech IV Natural Resources	0327 A	1.0	46,585	1.0	50,418	
Environmental Health Food Specialist	0327 A	10.0	457,210	10.0	478,517	
Industrial Hygienist	0327 A	9.7	409,539	9.7	435,507	
Sanitary Engineer	0327 A	-	-	1.0	36,705	(9)
Environmental Scientist	0326 A	3.0	129,535	4.0	171,625	(10)
Senior Sanitation (Water Supply SW)	0326 A	2.0	92,126	2.0	96,192	
Records Analyst	0324 A	1.0	44,332	1.0	46,392	
Environmental Health Food Inspector	0323 A	2.0	76,393	2.0	81,556	
Pr. Industrial Hygiene Technician	0323 A	1.0	30,525	1.0	31,906	
Sanitarian	0323 A	1.0	41,600	1.0	43,352	
Sr. Comm. Prog. Liasion Worker	0322 A	1.0	33,687	1.0	35,817	
Executive Assistant	0118 A	1.0	27,788	1.0	29,602	

#### Department of Health Environmental Health

		FY 2001		FY 2001 FY 2002			
	<b>Grade</b>	FTE	Cost	FTE	Cost		
Chief Clerk	0316 A	4.0	135,098	4.0	143,012		
Data Control Clerk	0315 A	1.0	30,683	1.0	33,295		
Senior Word Processing Typist	0312 A	4.0	102,823	4.0	107,298		
Principal Clerk Stenographer	0313 A	2.0	56,273	2.0	59,515		
Data Entry Operator	0310 A	1.0	27,976	1.0	29,175		
Senior Clerk Typist	0309 A	1.0	28,687	1.0	29,916		
Clerk Typist	0307 A	1.0	24,703	1.0	25,873		
Subtotal		79.4	\$3,757,418	82.8	\$4,095,235		
Turnover			(260,773)		(272,840)		
<b>Total Salaries</b>		79.4	\$3,496,645	82.8	\$3,822,395		
Benefits							
Retirement			309,449		300,792		
Medical			484,875		557,989		
Medical Benefits Salary Disbursement			6,202		6,203		
FICA			266,622		291,471		
Payroll Accrual			-		18,023		
<b>Total Salaries and Benefits</b>		79.4	\$4,563,793	82.8	\$4,996,873		
Cost Per FTE Position			57,479		60,334		
Statewide Benefit Assessment			109,795		119,533		
Payroll Costs		79.4	\$4,673,588	82.8	\$5,116,406		
Purchased Services							
Medical Services			252,990		252,990		
Architect/Engineering Services			105,897		1,705		
Educational/Professional/Art Services			181,003		153,000		
Buildings and Grounds Maintenance			3,200		3,200		
Management/Audit Services			495,847		364,136		
Special Clerical Services			3,800		-		

#### Department of Health Environmental Health

		FY 2001		F	Y 2002
	<u>Grade</u>	FTE	Cost	FTE	Cost
Miscellaneous Special Services			64,042		36,257
University/College Services			21,500		20,000
Total			\$1,128,279		\$831,288
<b>Total Personnel</b>		79.4	\$5,801,867	82.8	\$5,947,694
Distribution by Source of Funds					
General Revenue		57.4	3,713,394	56.9	3,909,816
Federal Funds		18.6	1,620,049	20.2	1,553,881
Restricted Receipts		3.4	468,424	5.8	483,997
<b>Total: All Funds</b>		79.4	\$5,801,867	82.8	\$5,947,694

#### Department of Health Health Laboratories

		FY	2001	FY	2002	
	<b>Grade</b>	FTE	Cost	FTE	Cost	•
Classified						
Assoc Director of Health (Labs)	0143 A	1.0	77,222	1.0	80,530	
Chief, Forensic Sciences	0139 A	1.0	73,772	1.0	77,449	
Chief, Clinical Lab Scientist (Pub Hlth Chem)	0138 A	1.0	74,449	1.0	78,055	
Chief Clin Lab Scientist (Pub Hlth MIC)	0138 A	1.0	74,416	1.0	78,975	
Chief Health Program Evaluator	0137 A	0.4	29,864	-	-	(11)
Supervisor, Clin Lab Sci (Pub Hlth Chem)	0334 A	3.0	192,322	3.0	200,349	
Super Clin Lab Sci. (Pub Hlth MIC)	0334 A	3.5	229,562	3.5	238,975	
Super, Forensic Sciences (Drug Chem)	0334 A	1.0	65,680	1.0	68,357	
Super, Forensic Sciences (Serology)	0334 A	1.0	63,231	1.0	67,067	
Super, Forensic Sciences (Tox)	0334 A	1.0	65,781	1.0	68,457	
Supervisor, Public Health Labs (Chem)	0333 A	3.1	190,115	3.1	199,918	
Principal Forensic Scientist (Drug Chem)	0332 A	1.0	55,816	1.0	58,095	
Principal Forensic Scientist (Racing Chem)	0332 A	1.0	59,929	1.0	62,288	
Principal Forensic Scientist (Tox)	0332 A	1.0	60,203	1.0	62,629	
Principal Clinical Lab Sci. (Pub Hlth MIC)	0331 A	3.0	169,622	3.0	180,815	
Principal Clinical Lab Sci. (Pub Hlth Chem)	0331 A	1.0	55,806	-	-	(12)
Senior Forensic Scientist	0330 A	4.0	211,977	2.0	109,656	(12)
Principal Chemist	0329 A	2.0	107,698	2.0	112,936	
Senior Clinical Lab Sci. (Pub Hlth Chem)	0328 A	2.0	105,141	2.0	111,478	
Senior Clinical Lab Sci. (Pub Hlth MIC)	0328 A	4.0	207,085	4.0	221,162	
Senior Food Scientist	0327 A	1.0	47,042	1.0	50,581	
Senior Chemist	0326 A	3.0	140,094	3.0	147,350	
Supervisor of Lab Central Services	0326 A	1.0	39,916	1.0	42,685	
Chemist	0323 A	5.0	191,230	5.0	204,371	
Forensic Scientist	0323 A	2.0	64,391	2.0	69,209	
Toxicologist	0323 A	1.0	43,748	1.0	45,978	
Asst Supr of Lab Central Services	0322 A	1.0	37,523	1.0	40,184	
Senior Breath Anaysis Inspector	0321 A	1.0	43,803	1.0	45,660	
Clinical Laboratory Technician	0320 A	6.0	222,320	6.0	231,728	
Assistant Business Management Officer	0319 A	1.0	31,433	1.0	33,777	
Senior Laboratory Technician	0319 A	1.0	35,332	1.0	37,737	
Executive Assistant	0118 A	1.0	33,203	1.0	35,069	
Breath Analysis Inspector	0317 A	1.0	34,497	1.0	37,298	
Data Control Clerk	0315 A	1.0	32,990	1.0	34,383	
Fiscal Clerk	0314 A	2.0	60,020	2.0	62,577	
Principal Clerk Stenographer	0313 A	1.0	31,517	1.0	32,847	

## Department of Health Health Laboratories

		F	Y 2001	F	'Y 2002	
	Grade	FTE	Cost	FTE	Cost	
Sonior Word Processing Typict	0312 A	1.0	23,793	1.0	25,247	
Senior Word Processing Typist Laboratory Aide	0312 A 0311 A	4.0	118,769	1.0 4.0	123,822	
Data Entry Operator	0311 A 0310 A	2.0	56,562	4.0 2.0	59,050	
Telephone Operator	0310 A	1.0	29,192	1.0	30,443	
Public Service Assistant	0308 A	2.0	55,767	2.0	58,156	
Clerk Typist	0307 A	1.0	\$22,911	1.0	\$23,758	
Subtotal		76.0	\$3,565,744	72.6	\$3,549,101	
Unclassified						
Executive Assistant	0826 A	1.0	\$48,735	1.0	\$50,716	
Administrative Aide	0109 A	1.0	24,140	1.0	25,283	
Subtotal		2.0	72,875	2.0	75,999	
Total Salaries		78.0	3,638,619	74.6	3,625,100	
Overtime			29,287		28,854	
Turnover			(489,146) (	12,13)	(364,738)	(13)
Total Salaries		78.0	\$3,178,760	74.6	\$3,289,216	
Benefits						
Retirement			277,721		255,287	
Medical			460,773		482,378	
Medical Benefits Salary Disbursement			4,249		4,066	
FICA			\$240,933		\$249,419	
Payroll Accrual			0		15,631	
Total Salaries and Benefits		78.0	4,162,436	74.6	4,295,997	
Cost Per FTE Position			53,344		57,579	
Statewide Benefit Assessment			104,439		102,376	
Payroll Costs		78.0	4,266,875	74.6	4,398,373	

#### Department of Health Health Laboratories

	FY 2001		F	Y 2002	
	Grade	FTE	Cost	FTE	Cost
Purchased Services					
Medical Services			8,000		8,000
Educational/Professional Services			67,074		67,074
Buildings and Grounds Maintenace			3,012		3,012
Management/Audit Services			70,000		70,000
Special Clerical Services			15,000		15,000
Miscellaneous Special Services			14,000		14,000
Total			\$177,086		\$177,086
<b>Total Personnel</b>		78.0	\$4,443,961	74.6	\$4,575,459
Distribution by Source of Funds					
General Revenue		70.0	3,948,956	66.6	4,068,298
Federal Funds		8.0	495,005	8.0	507,161
Total: All Funds		78.0	\$4,443,961	74.6	\$4,575,459

#### **Department of Health Disease Prevention and Control**

		FY 2001		F	Y 2002	
	Grade	FTE	Cost	FTE	Cost	_
Classified						-
Asst. Medical Director (DOH)	0251 A	1.8	211,690	1.8	220,598	
Associate Director of Health (Policy)	0143 A	1.0	65,944	1.0	71,658	
Chief Health Program Evaluator	0137 A	4.0	256,123	4.0	271,000	
Asst Administrator, Comm & Plan Services	0135 A	1.0	58,595	1.0	61,106	
Health Program Administrator	0135 A	1.9	125,253	1.9	131,179	
Super Clin Lab Sci (Pub Health MIC)	0334 A	0.5	32,277	0.5	33,588	
Supervising Industrial Hygienist	0334 A	0.1	6,388	0.1	6,719	
Chief Program Development	0134 A	2.0	127,190	2.0	132,519	
Supervising Health Planner	0333 A	1.0	61,773	1.0	64,231	
Chief Human Services Business Officer	0133 A	1.0	61,504	1.0	64,103	
Health Policy Analyst	0133 A	1.0	56,379	1.0	58,681	
Princ. Public Hlth Promotion Specialist	0133 A	2.0	111,276	1.0	59,483	(14)
Sr. Public Health Epidemiologist	0133 A	3.0	154,151	3.0	164,699	
Sr. Public Health Promotion Specialist	0131 A	10.0	493,036	11.0	562,153	(15)
Public Health Promotion Specialist	0329 A	2.0	104,872	5.0	222,999	(16,17)
Supervising Disease Control Representative	0329 A	2.0	105,171	2.0	109,608	
Senior Clinical Lab Sci. (Pub Hlth Chem)	0328 A	1.0	44,250	1.0	46,146	
Consultant Public Health Nurse	0926 A	1.0	72,440	1.0	75,457	
Business Management Officer	0126 A	1.0	46,662	1.0	48,611	
Program Planner	0325 A	-	-	1.0	33,958	(18)
Infection Control Nurse	0924 A	1.0	70,497	1.0	73,467	
Sr. Disease Control Representative	0324 A	3.0	124,997	3.0	131,566	
Comm Hlth Nurse Coordinator	0923 A	3.0	188,459	3.0	197,396	
Public Health Microbiologist	0323 A	1.0	37,218	1.0	39,536	
Bilingual Health Rep (Spanish)	0320 A	1.0	37,633	1.0	39,246	
Disease Control Representative	0320 A	3.0	109,622	3.0	115,150	
Asst. Business Mgt. Officer	0319 A	1.0	33,002	2.0	62,900	
Community Program Liaison Worker	0319 A	5.0	167,090	5.0	175,089	
Medical Records Technician	0318 A	1.0	34,345	1.0	36,494	
Chief Clerk	0316 A	0.5	17,212	0.5	17,936	
Fiscal Clerk	0314 A	-	-	1.0	25,508	(19)
Supervising Word Processing Typist	0313 A	-	-	1.0	31,025	(20)
Senior Word Processing Typist	0312 A	5.0	131,190	5.0	138,337	
Subtotal		61.8	\$3,146,239	68.8	\$3,522,146	

Turnover

(116,971) (14,21)

(89,113) (21)

#### Department of Health Disease Prevention and Control

		F	<b>FY 2001</b>	F	Y 2002
	<u>Grade</u>	FTE	Cost	FTE	Cost
<b>Total Salaries</b>		61.8	\$3,029,268	68.8	\$3,433,033
Benefits					
Retirement			268,086		272,930
Medical			393,712		490,348
Medical Benefits Salary Disbursement			2,385		2,385
FICA			227,900		258,984
Payroll Accrual			-		16,104
Total Salaries and Benefits		61.8	\$3,921,351	68.8	\$4,473,784
Cost Per FTE Position			63,504		65,073
Statewide Benefit Assessment			95,117		107,908
Payroll Costs		61.8	\$4,016,468	68.8	\$4,581,692
Purchased Services					
Educational/Professional Services			813,538		661,508
Management/Audit Services			372,373		173,404
Special Clerical Services			6,000		-
Miscellaneous Special Services			110,750		92,000
University/College Contractual Transfers			106,000		136,000
Total			\$1,408,661		\$1,062,912
<b>Total Personnel</b>		61.8	\$5,425,129	68.8	\$5,644,604
Distribution by Source of Funds					
General Revenue		13.9	1,037,093	13.1	1,090,601
Federal Funds		47.9	4,356,836	55.6	4,522,803
Restricted Receipts			31,200		31,200
Total: All Funds		61.8	\$5,425,129	68.8	\$5,644,604

## Department of Human Services Agency Summary

	F	Y 2001	FY	Z <b>2002</b>
	FTE	Cost	FTE	Cost
Distribution by Category				
Classified	1,141.9	47,501,797	1,138.9	49,888,360
Unclassified	1.0	121,390	1.0	126,737
Overtime		1,226,725		1,262,684
Turnover		(1,321,664)		(1,022,960)
Cost Allocations to Other Programs	(276.6)	(10,774,516)	(276.6)	(11,359,554)
Cost Allocations from Other Programs	276.6	10,774,516	276.6	11,359,554
Total Salaries	1,142.9	\$47,528,248	1,139.9	\$50,254,821
Benefits				
Retirement		4,080,965		3,818,257
Medical		7,350,112		8,195,336
Medical Benefits Salary Disbursement		68,969		68,466
FICA		3,639,144		3,767,314
Holiday Pay		214,684		216,328
Payroll Accrual		-		217,488
<b>Total Salaries and Benefits</b>	1,142.9	\$62,882,122	1,139.9	\$66,538,010
Cost Per FTE Position		55,020		58,372
Temporary and Seasonal		6,500		6,500
Statewide Benefit Assessment		1,450,967		1,538,558
Payroll Costs	1,142.9	\$64,339,589	1,139.9	\$68,083,068
Purchased Services				
Medical Services		3,250,873		3,462,939
Architect/Engineering Services		222,929		382,835
Educational/Professional/Art Services		196,802		202,802
Buildings and Grounds Maintenance		352,968		352,028
Security Services		251,689		261,756
Legal Services		50,000		50,000
Management/Audit Services		17,795,753		18,221,814

## Department of Human Services Agency Summary

	F	Y 2001	F	Y 2002
	FTE	Cost	FTE	Cost
Special Clerical Services		95,000		126,405
Miscellaneous Special Services		93,000 832,447		781,816
Total		\$23,048,461		\$23,842,395
<b>Total Personnel</b>	1,142.9	\$87,388,050	1,139.9	\$91,925,463
Distribution by Source of Funds				
General Revenue	517.6	35,841,403	540.2	39,102,409
Federal Funds	603.0	49,620,884	579.5	51,071,242
Restricted Receipts	22.3	1,925,763	20.2	1,751,812
<b>Total: All Funds</b>	1,142.9	\$87,388,050	1,139.9	\$91,925,463

## Department of Human Services Central Management

		FY 2001		FY 2002	
	<b>Grade</b>	FTE	Cost	FTE	Cost
Classified					
Deputy Director	0148 A	1.0	112,212	1.0	118,044
Associate Director - Management Services	0146 A	1.0	104,034	1.0	108,508
Associate Director - Human Resources	0143 A	1.0	93,168	1.0	97,237
Administrator	0141 A	1.0	81,107	1.0	84,872
Administrator - Operations Management	0141 A	1.0	86,334	1.0	90,044
Assistant Dir Financial & Contract Mgmt	0141 A	1.0	85,590	1.0	89,309
Assistant Director - Legal Services	0141 A	1.0	85,770	1.0	90,045
Administrator Management Services	0139 A	4.0	261,486	4.0	276,369
Deputy Chief of Legal Services	0137 A	1.0	65,973	1.0	68,700
Assistant to the Director	0136 A	1.0	57,239	1.0	61,060
Assistant Administrator Management Srvs.	0A34 A	1.0	50,750	1.0	53,045
Chief Human Services Business Officer	0A33 A	2.0	137,638	2.0	143,319
Chief Human Services Policy Systs Spec	0132 A	5.0	315,682	5.0	332,421
Community Relations Liaison Officer	0132 A	1.0	61,423	1.0	63,957
Legal Counsel	0132 A	1.0	50,601	1.0	55,335
Senior Appeals Officer	0A32 A	1.0	60,900	1.0	63,654
State Building & Grounds Coordinator	0132 A	1.0	60,932	1.0	63,473
Appeals Officer	0A30 A	3.0	174,304	3.0	187,472
Principal Human Srvs. Policy Systs Spec	0A30 A	6.0	352,541	6.0	371,005
Senior Quality Control Review Supervisor	0A30 A	2.0	114,249	2.0	126,318
Principal Human Services Business Officer	0A28 A	3.0	170,199	3.0	177,434
Sr. Human Services Policy Systems Spec	0A28 A	8.0	423,051	8.0	444,427
Assistant Coordinator Community Relations	0A26 A	1.0	50,179	1.0	52,389
Principal Accountant	0026 A	1.0	43,235	1.0	45,099
Senior Resource Specialist	0A26 A	1.0	53,082	1.0	55,379
Fraud Investigation & Overpayment Super	0A24 A	1.0	41,185	1.0	42,999
Human Services Policy & Systems Spec	0124 A	1.0	38,109	1.0	39,788
Quality Control Reviewer	0A24 A	11.0	510,117	11.0	535,411
Office Manager	0123 A	2.0	81,444	2.0	86,271
Human Services Business Officer	0A22 A	1.0	37,457	1.0	40,284
Eligibility Technician	0321 A	13.0	443,048	13.0	471,045
Supervising Preaudit Clerk	0121 A	1.0	39,156	1.0	40,861
Accountant	0020 A	1.0	31,325	1.0	32,705
Junior Resource Specialist	0119 A	2.0	58,591	2.0	63,402
Personnel Aide	0119 A	3.0	97,490	3.0	104,720
Confidential Secretary	0817 A	1.0	34,918	1.0	36,457

## Department of Human Services Central Management

		FY 2001		FY 2002	
	<b>Grade</b>	FTE	Cost	FTE	Cost
Senior Information Aide	0317 A	1.0	34,846	1.0	36,348
Chief Clerk	0A16 A	2.0	65,569	2.0	69,623
Clerk Secretary	0A16 A	3.0	100,778	3.0	106,940
Principal Clerk-Stenographer	0313 A	2.0	56,555	2.0	59,608
Principal Clerk-Typist	0312 A	2.0	58,798	2.0	61,390
Senior Word Processing Typist	0112 A	5.0	147,471	5.0	154,769
Reconciliation Clerk	0310 A	3.0	83,328	3.0	88,626
Senior Clerk-Typist	0309 A	1.0	23,072	1.0	24,462
Senior Clerk	0308 A	1.0	27,360	1.0	28,877
Clerk-Typist	0307 A	1.0	24,273	1.0	25,343
Subtotal		108.0	5,186,569	108.0	5,468,844
Unclassified					
Director, Department of Human Services	0953 KF	1.0	121,390	1.0	126,737
Turnover			(169,742)		(110,575)
Cost Allocations to Other Programs		(59.0)	(2,554,931)	(59.0)	(2,705,686)
<b>Total Salaries</b>		50.0	\$2,583,286	50.0	\$2,779,320
Benefits					
Retirement			228,621		217,620
Medical			341,701		386,517
Medical Benefits Salary Disbursements			382		382
FICA			188,563		203,300
Payroll Accrual			-		12,310
<b>Total Salaries and Benefits</b>		50.0	\$3,342,553	50.0	\$3,599,449
Cost Per FTE Position			66,851		71,989
Statewide Benefit Assessment			81,115		87,271
Payroll Costs		50.0	\$3,423,668	50.0	\$3,686,720

## Department of Human Services Central Management

		FY 2001		FY 2002	
	<u>Grade</u>	FTE	Cost	FTE	Cost
Purchased Services					
Legal Services			50,000		50,000
Miscellaneous Special Services			241		289
Total			\$50,241		\$50,289
<b>Total Personnel</b>		50.0	\$3,473,909	50.0	\$3,737,009
Distribution by Source of Funds					
General Revenue		26.7	1,695,949	28.8	1,948,424
Federal Funds		1.0	84,770	1.0	88,585
Restricted Receipts		22.3	1,693,190	20.2	1,700,000
Total: All Funds		50.0	\$3,473,909	50.0	\$3,737,009

		FY 2001		FY 2002	
	Grade	FTE	Cost	FTE	Cost
Classified					
Associate Director - IFS	0143 A	1.0	93,590	1.0	97,653
Administrator Special Projects	0143 A	1.0	81,200	1.0	84,872
Administrator Family and Adult Services	0141 A	4.0	337,590	4.0	352,334
Administrator of Vocational Rehabilitation	0139 A	1.0	77,239	1.0	80,622
Administrator Family and Children's Srvs	0139 A	1.0	59,287	1.0	64,536
Regional Manager	0A35 A	4.0	279,608	4.0	298,614
Deputy Administrator of Vocational Rehab.	0A35 A	3.0	224,680	3.0	234,051
Asst Admin, Family & Children's Services	0A35 A	1.0	69,069	1.0	74,602
Coordinator Comm Plang & Development	0A34 A	1.0	73,169	1.0	76,174
Chief Case Work Supervisor	0A34 A	5.0	354,660	5.0	376,466
Chief Human Services Business Officer	0A33 A	2.0	135,277	2.0	143,101
Senior Appeals Officer	0A32 A	1.0	67,342	1.0	70,527
Chief Human Services Pol & Sys Spec	0A32 A	1.0	67,853	1.0	70,647
Asst. Administrator of Voc Rehab (DDU)	0A32 A	1.0	62,860	1.0	69,872
Supervising Accountant	0A31 A	1.0	63,846	1.0	67,476
Senior Case Work Supervisor	0A30 A	1.0	60,045	1.0	62,670
Principal Human Srvs Plcy & Syst Spec	0A30 A	8.0	474,226	8.0	500,106
Appeals Officer	0A30 A	2.0	122,753	2.0	130,827
Supervisor Vocational Rehabilitation	0A29 A	1.0	60,234	1.0	62,727
Supervisor Vocational Rehabilitation	0A29 A	12.0	720,969	12.0	751,433
Senior Human Services Policy & Syst Spe	0A28 A	5.0	270,050	5.0	284,462
Casework Supervisor II	0A28 A	1.0	57,613	1.0	59,946
Supervising Eligibility Technician	0A26 A	20.0	1,026,425	20.0	1,076,203
Senior Rehabilitation Counselor	0A26 A	19.0	1,039,885	19.0	1,086,043
Case Work Supervisor	0A26 A	21.0	1,107,200	21.0	1,164,157
Senior Human Services Business Officer	0A25 A	2.0	97,225	2.0	103,795
Rehabilitation Counselor	0A25 A	2.0	75,458	2.0	82,084
Peripatologist	0A25 A	2.0	98,865	2.0	103,909
Vocational Rehabilitation counselor	0A24 A	1.0	36,159	1.0	39,924
Social Case Worker II	0A24 A	15.0	696,799	15.0	729,610
Rehabilitation Counselor	0A24 A	46.0	2,130,172	46.0	2,236,036
Quality Control Reviewer	0A24 A	1.0	47,892	1.0	49,953
Human Services Policy & Systems Spec	0A24 A	5.0	224,679	5.0	238,080
Assistant building & Grounds Officer	0A24 A	1.0	41,739	1.0	43,577
Office Manager	0A23 A	1.0	45,669	1.0	47,655
Social Case Worker	0A22 A	96.0	4,044,716	96.0	4,256,934

		FY 2001		FY 2002	
	<b>Grade</b>	FTE	Cost	FTE	Cost
Junior Human Services Policy & Syst Spec	0A22 A	1.0	38,883	1.0	42,485
Human Services Business Officer	0A22 A	5.0	220,721	5.0	230,834
Eligibility Technician	0321 A	127.0	4,707,418	127.0	4,962,467
Data Entry Unit Supervisor	0B21 A	1.0	42,405	1.0	44,243
Systems Support Technician	0318 A	1.0	31,559	1.0	33,667
Rehabilitation Teacher of Blind	0318 A	2.0	64,009	2.0	67,602
Case Aide Technician	0318 A	2.0	64,754	2.0	68,384
Building Superintendent	0318 A	1.0	30,702	1.0	32,054
Building Maintenance Supervisor	0318 G	1.0	30,909	1.0	32,902
Property Control & Supply Officer	0317 A	1.0	34,088	1.0	35,559
Interpreter	0316 A	15.0	445,893	15.0	468,582
Clerk Secretary	0116 A	2.0	62,664	2.0	67,977
Chief Clerk	0A16 A	1.0	35,746	1.0	37,301
Supervisor, Business Enterprise Program	0315 A	2.0	61,571	2.0	64,668
Data Control Clerk	0315 A	4.0	124,834	4.0	131,705
Senior Reconciliation Clerk	0114 A	2.0	63,967	2.0	66,731
Senior Maintenance Technician	0314 A	1.0	26,665	1.0	27,839
Fiscal Clerk	0314 A	4.0	123,308	4.0	129,048
Senior Telephone Operator	0A13 A	2.0	59,829	2.0	62,843
Principal Clerk-Stenographer	0313 A	8.0	232,311	8.0	244,262
Senior Word-Processing Typist	0312 A	16.0	445,564	16.0	469,897
Principal Clerk-Typist	0312 A	11.0	328,770	11.0	345,055
Offset Pressperson	0012 A	1.0	27,931	1.0	29,162
Central Mail Room Clerk	0311 A	1.0	27,473	1.0	28,683
Word Processing Typist	0310 A	13.0	346,667	13.0	364,938
Telephone Operator	0310 A	10.0	276,471	10.0	290,372
Senior Clerk-Stenographer	0310 A	3.0	82,122	3.0	86,624
Reconciliation Clerk	0310 A	1.0	28,552	1.0	29,809
Data Entry Operator	0310 A	8.0	226,324	8.0	237,231
Senior Clerk-Typist	0309 A	44.0	1,137,863	43.0	1,174,851
Senior Clerk	0308 G	1.0	27,558	1.0	28,984
Laborer	0308 A	1.0	27,095	1.0	28,289
Clerk-Typist	0307 A	3.0	79,157	3.0	82,666
Clerk	0307 A	2.0	51,844	2.0	54,071
Cleaner	0307 A	1.0	27,741	1.0	28,963
Automobile Driver	0307 A	2.0	52,495	2.0	54,910
Subtotal		591.0	\$24,221,906	590.0	\$25,457,336

		FY 2001		FY 2002	
	<u>Grade</u>	FTE	Cost	FTE	Cost
			51 6 500		51 6 500
Overtime			516,720		516,720
Turnover			(405,766)		(427,263)
Cost Allocation to Other Programs		(208.3)		(208.3)	(8,251,438)
Cost Allocation from Other Programs		151.6	5,985,845	151.6	6,311,387
<b>Total Salaries</b>		534.3	\$22,481,220	533.3	\$23,606,742
Benefits					
Retirement			1,943,860		1,808,051
Medical			3,372,371		3,741,753
Medical Benefits Salary Disbursement			28,879		28,933
FICA			1,713,634		1,799,998
Payroll Accrual			-		102,541
<b>Total Salaries and Benefits</b>		534.3	\$29,539,964	533.3	\$31,088,018
Cost Per FTE Position			55,287		58,294
Statewide Benefit Assessment			689,685		725,027
Payroll Costs		534.3	\$30,229,649	533.3	\$31,813,045
Purchased Services					
Medical Services			2,599,412		2,857,412
Architect/Engineering Services			133,023		133,023
Educational/Professional/Art Services			195,802		200,802
Buildings and Grounds Maintenance			15,600		15,660
Security Services			251,689		261,756
Management/Audit Services			394,673		372,858
Special Clerical Services			95,000		126,405
Miscellaneous Special Services			827,345		776,108
Total			\$4,512,544		\$4,744,024
<b>Total Personnel</b>		534.3	\$34,742,193	533.3	\$36,557,069

		FY 2001		FY 2002	
	Grade	FTE	Cost	FTE	Cost
<b>Distribution by Source of Funds</b> General Revenue		178.9	10,765,231	193.7	11,794,196
Federal Funds		355.4	23,976,962	339.6	24,762,873
<b>Total: All Funds</b>		534.3	\$34,742,193	533.3	\$36,557,069

# **Department of Human Services Veterans' Affairs**

		FY 2001		FY 2002	
	<b>Grade</b>	FTE	Cost	FTE	Cost
Classified					
Psychiatrist IV	0447 A	0.6	57,795	0.6	60,179
Associate Director Veterans' Affairs	0143 A	1.0	92,257	1.0	96,543
Administrator RI Veterans' Home	0141 A	1.0	68,599	1.0	73,714
Physician II	0740 A	1.0	86,386	1.0	93,458
Director of Nursing	0140 A	1.0	62,858	1.0	65,776
Physician I	0738 A	2.0	147,041	2.0	156,144
Chief Familiy Health Systems	0137 A	1.0	58,404	1.0	62,456
Assistant Administrator	0133 A	2.0	124,895	2.0	130,335
Supervisor of Pharmacy Services	0A32 A	1.0	62,105	1.0	66,723
Budget Analyst I	0828 A	1.0	50,845	1.0	53,748
Pharmacist	0A27 A	1.0	44,023	1.0	46,233
Clinical Social Worker	0A27 A	3.0	160,192	3.0	168,522
Case Work Supervisor	0A26 A	1.0	55,625	1.0	57,886
Supervising Registered Nurse B	0925 A	2.0	142,630	2.0	149,036
Supervising Registered Nurse A	0924 A	2.0	131,584	2.0	137,289
Principal Dietitian	0124 A	1.0	44,351	1.0	46,259
Nursing Instructor	0924 A	1.0	65,530	1.0	69,448
Infection Control Nurse	0924 A	1.0	67,581	1.0	70,409
Social Case Worker	0A22 A	1.0	44,217	1.0	46,127
Maintenance Superintendent	0322 A	1.0	36,487	1.0	39,039
Employee Relations Officer	0122 A	1.0	40,400	1.0	42,496
Registered Nurse B	0921 A	16.5	932,405	16.5	987,933
Technical Staff Assistant	0B20 A	2.0	75,013	2.0	78,261
Registered Nurse A	0920 A	16.0	872,534	16.0	924,408
Dietitian	0320 A	1.0	36,023	1.0	37,611
Junior Resource Specialist	0319 A	1.0	33,095	1.0	35,323
Group Worker	0319 A	3.5	105,177	3.5	111,174
Senior Cemetery Specialist	0318 A	1.0	33,300	1.0	35,418
Principal Cook	0318 A	1.0	34,662	1.0	36,188
Licensed Practical Nurse	0517 A	22.3	1,003,428	22.3	1,059,717
Supervising Offset Pressperson	0316 A	1.0	33,379	1.0	34,850
Pharmacy Aide	0316 A	3.0	95,694	3.0	100,464
Electrician	0316 G	1.0	32,191	1.0	33,747
Chief Clerk	0A16 A	1.0	34,695	1.0	36,746
Storekeeper	0315 A	1.0	32,029	1.0	34,040
Senior Cook	0315 A	2.0	61,555	2.0	64,131

#### Department of Human Services Veterans' Affairs

		F	FY 2001		FY 2002
	<b>Grade</b>	FTE	Cost	FTE	Cost
Principal Janitor	0315 A	1.0	31,245	1.0	32,621
Senior Reconciliation Clerk	0314 A	1.0	30,780	1.0	32,549
Senior Maintenance Technician	0314 G	3.0	89,993	3.0	94,010
Senior Institution Attendant	0314 A	13.0	393,586	13.0	412,058
Food Service Supervisor	0314 A	1.0	26,398	1.0	27,983
Fiscal Clerk	0314 A	2.0	55,616	2.0	58,563
Cemetery Specialist	0314 A	4.0	124,701	4.0	130,196
Senior Food Service Aide	0313 A	2.0	58,171	2.0	61,745
Senior Fireperson	0313 A	4.0	127,236	4.0	133,760
Laborer Supervisor	0313 G	1.0	31,313	1.0	32,692
Institution Attendant	0313 A	76.5	2,237,594	76.5	2,351,700
Senior Word Processing Typist	0312 A	3.0	83,991	3.0	88,648
Senior Janitor	0312 A	1.0	29,268	1.0	31,150
Public Properties Officer	0312 G	1.0	24,360	1.0	25,462
Principal Clerk-Typist	0312 A	1.0	30,818	1.0	32,156
Cook	0312 A	3.0	83,339	3.0	87,285
Barber	0312 A	1.0	30,470	1.0	31,813
Senior Stores Clerk	0311 A	1.0	23,335	1.0	24,777
Motor Equipment Operator	0311 G	2.0	58,068	2.0	60,626
Institutional Attendant	0311 A	1.0	30,312	1.0	31,583
Telephone Operator	0310 A	1.0	28,552	1.0	29,809
Senior Clerk-Stenographer	0310 A	1.0	23,195	1.0	24,568
Gardener	0310 G	2.0	48,241	2.0	48,006
Senior Clerk Typist	0309 A	6.0	167,339	6.0	174,732
Janitor	0309 A	2.5	63,955	2.5	67,714
Cooks Helper	0309 A	20.0	568,362	20.0	598,072
Laborer	0308 G	3.0	83,667	3.0	87,487
Cemetery Aide	2270 H	0.0	60,900	0.0	63,727
Subtotal		257.9	\$9,703,790	257.9	\$10,217,323
Overtime			710,005		745,964
Turnover			(578,577)		(404,626)
<b>Total Salaries</b>		257.9	\$9,835,218	257.9	\$10,558,661

# Department of Human Services Veterans' Affairs

		FY 2001		I	FY 2002	
	<u>Grade</u>	FTE	Cost	FTE	Cost	
Derection						
Benefits Retirement			790,858		750,405	
Medical			1,770,494		1,996,335	
FICA			774,537		749,398	
Medical Benefits Salary Disbursement			20,130		19,573	
Wedear Defents Salary Disbursement			20,130		17,575	
Holiday Pay			214,684		216,328	
Payroll Accrual			-		43,535	
Total Salaries and Benefits		257.9	\$13,405,921	257.9	\$14,334,235	
Total Salaries and Denems		231.9	\$13,403,921	231.9	\$14,334,233	
Cost Per FTE Position			51,981		55,581	
Temporary and Seasonal			6,500		6,500	
Statewide Benefit Assessment			283,631		308,323	
Payroll Costs		257.9	\$13,696,052	257.9	\$14,649,058	
Purchased Services						
Medical Services			382,661		329,200	
Architect/Engineering Services			89,906		249,812	
Educational/Professional Services			1,000		2,000	
Buildings and Grounds Maintenance			337,368		336,368	
Management/Audit Services			42,000		42,000	
Miscellaneous Special Services			2,245		2,502	
Total			\$855,180		\$961,882	
Total Personnel		257.9	\$14,551,232	257.9	\$15,610,940	
i otar i ci sonnei		201.7	φ17,551,252	2010)	φ <b>12,010,</b> 740	
Distribution by Source of Funds						
General Revenue		163.2	9,861,778	169.9	10,639,302	
Federal Funds		94.7	4,598,548	88.0	4,919,826	
Restricted Receipts		-	90,906	-	51,812	
<b>Total: All Funds</b>		257.9	\$14,551,232	257.9	\$15,610,940	

### Department of Human Services Health Care Quality, Financing and Purchasing

		FY 2001		FY 2002	
	<b>Grade</b>	FTE	Cost	FTE	Cost
Classified					
Associate Director Medical Services	0143 A	1.0	83,958	1.0	88,584
Administrator for Medical Services	0141 A	6.0	491,034	6.0	512,675
Chief Longterm Care Reimbursement	0A39 A	1.0	86,054	1.0	89,768
Chief Pharmacy & Related Services	0138 A	1.0	72,380	1.0	77,020
Chief of Family Health Systems	0137 A	5.0	277,261	5.0	302,625
Chief Health Program Evaluator	0137 A	0.5	35,807	0.0	-
Chief Rate Setting Analyst	0A35 A	2.0	145,286	2.0	151,594
Assistant Admin Comm & Plng Services	0A35 A	1.0	70,162	1.0	73,516
Chief Medical Care Specialist	0A34 A	4.0	277,405	4.0	295,390
Public Assistance Business Manager	0A33 A	1.0	67,752	1.0	70,688
Chief Human Services Business Officer	0A33 A	1.0	66,735	1.0	69,604
Senior Health Insurance Specialist	0A31 A	1.0	45,675	1.0	47,741
Senior Medical Care Specialist	0A30 A	5.0	300,640	5.0	319,061
Prin Human Srvs Policy & Syst Specialist	0A30 A	3.0	178,056	3.0	186,562
Principal Systems Analyst	0A29 A	1.0	47,705	1.0	49,862
Principal Human Services Business Officer	0A28 A	2.0	89,664	2.0	95,749
Supervising Eligibility Technician	0A26 A	4.0	210,809	4.0	220,533
Medical Care Program Pharmacist	0A26 A	1.0	49,816	1.0	51,905
Consultant Public Health Nurse	0926 A	5.0	350,994	5.0	365,317
Case Work Supervisor	0A26 A	9.0	473,272	9.0	499,924
Senior Rate Analyst (Comm Based Ser)	0A25 A	1.0	47,933	1.0	51,722
Senior Human Services Business Officer	0A25 A	2.0	97,224	2.0	103,559
Medical Care Specialist	0A25 A	3.0	139,915	3.0	149,401
Social Case Worker II	0A24 A	10.0	466,612	10.0	491,546
Social Case Worker	0A22 A	44.0	1,831,548	44.0	1,925,912
Rate Analyst	0A22 A	1.0	43,413	1.0	45,123
Human Services Business Officer	0A22 A	1.0	43,645	1.0	45,619
Eligibility Technician	0321 A	36.0	1,327,060	36.0	1,400,270
Data Entry supervisor	0A21 A	1.0	42,252	0.0	-
Accountant	0A20 A	3.0	90,463	3.0	97,214
Clerk Secretary	0A16 A	2.0	67,746	2.0	71,108
Case Aide	0A16 A	2.0	63,523	2.0	67,462
Data Control Clerk	0315 A	8.0	255,291	8.0	267,465
Fiscal Clerk	0314 A	1.0	29,185	1.0	30,471
Principal Clerk-Typist	0213 A	0.5	14,834	0.0	-
Senior Word Processing Typist	0312 A	3.0	91,140	3.0	95,767

## Department of Human Services Health Care Quality, Financing and Purchasing

		F	Y 2001	FY 2002	
	<b>Grade</b>	FTE	Cost	FTE	Cost
Principal Clerk	0312 A	1.0	30,781	1.0	32,119
Word Processing Typist	0310 A	1.0	26,552	1.0	28,388
Telephone Operatior	0310 A	2.0	55,928	2.0	58,704
Data Control Clerk	0310 A	1.0	26,729	1.0	27,906
Senior Clerk-Typist	0309 A	4.0	101,626	4.0	107,333
Clerk-Typist	0307 A	3.0	75,667	3.0	79,650
Subtotal		185.0	\$8,389,532	183.0	\$8,744,857
Turnover			(167,579)		(80,496)
Cost Allocation to Other Programs		(9.3)	(107, 577) (382, 101)	(9.3)	(402,430)
Cost Allocation from Other Programs		125.0	4,788,672	125.0	5,048,167
Cost Anocation from Other Programs		123.0	4,700,072	125.0	5,040,107
<b>Total Salaries</b>		300.7	\$12,628,524	298.7	\$13,310,098
Benefits					
Retirement			1,117,626		1,042,181
Medical			1,865,546		2,070,731
Medical Benefits Salary Disbursement			19,578		19,578
FICA			962,410		1,014,618
Payroll Accrual			_		59,102
i ajion ricciaa					55,102
<b>Total Salaries and Benefits</b>		300.7	\$16,593,684	298.7	\$17,516,308
Cost Per FTE Position			55,184		58,642
Statewide Benefit Assessment			396,536		417,937
Payroll Costs		300.7	\$16,990,220	298.7	\$17,934,245

## Department of Human Services Health Care Quality, Financing and Purchasing

		FY 2001		)1 FY 2002	
	<u>Grade</u>	FTE	Cost	FTE	Cost
Purchased Services					
Medical Services			268,800		276,327
Management/Audit Services			17,359,080		17,806,956
Miscellaneous Special Services			2,616		2,917
Total			17,630,496		18,086,200
<b>Total Personnel</b>		300.7	34,620,716	298.7	36,020,445
Distribution by Source of Funds					
General Revenue		148.8	13,518,445	147.8	14,720,487
Federal Funds		151.9	20,960,604	150.9	21,299,958
Restricted Receipts		-	141,667	-	-
<b>Total: All Funds</b>		300.7	\$34,620,716	298.7	\$36,020,445

# Department of Mental Health, Retardation and Hospitals Agency Summary

		FY 2001	FY 2002			
	FTE	FTE Cost		<u>Cost</u>		
Distribution by Category						
Classified	2,119.0	80,628,554	2,119.0	85,265,862		
Unclassfied	19.0	1,247,982	19.0	1,306,145		
Overtime		12,974,817		13,755,092		
Turnover		(747,175)		(625,999)		
<b>Total Salaries</b>	2,138.0	\$94,104,178	2,138.0	\$99,701,100		
Benefits						
Retirement		7,178,696		6,741,015		
Medical		14,390,291		15,840,976		
Medical Benefits Salary Disbursement		71,501		71,705		
FICA		7,280,509		7,728,509		
Holiday Pay		1,837,146		1,702,457		
Payroll Accrual		-		397,659		
<b>Total Salaries and Benefits</b>	2,138.0	\$124,862,321	2,138.0	\$132,183,421		
Cost Per FTE Position		58,401		61,826		
Statewide Benefit Assessment		2,547,749		2,697,916		
Payroll Costs	2,138.0	\$127,410,070	2,138.0	\$134,881,337		
Purchased Services						
Medical Services		3,862,586		3,809,728		
Architect/Engineering Services		450,704		450,696		
Educational/Professional/Art Services		726,826		720,877		
Buildings and Grounds Maintenance		201,167		199,808		
Legal Services		15,000		15,000		
Management/Audit Services		222,078		142,220		
Special Clerical Services		6,069		5,987		
Miscellaneous Special Services		31,978		32,641		
University/College Services		70,000		70,000		
Total		\$5,586,408		\$5,446,957		

# Department of Mental Health, Retardation and Hospitals Agency Summary

		FY 2001	FY 2002		
	FTE	Cost	FTE	Cost	
<b>Total Personnel</b>	2,138.0	\$132,996,478	2,138.0	\$140,328,294	
Distribution by Source of Funds					
General Revenue	1,072.8	66,142,649	1,107.8	70,905,855	
Federal Funds	1,036.2	65,691,974	1,001.2	68,206,103	
Internal Service Funds	29.0	1,161,855	29.0	1,216,336	
<b>Total: All Funds</b>	2,138.0	\$132,996,478	2,138.0	\$140,328,294	

## Department of Mental Health, Retardation and Hospitals Central Management

			FY 2001	F	Y 2002
	<b>Grade</b>	FTE	Cost	FTE	Cost
Classified					
Executive Director (MHRH)	0146A	1.0	106,024	1.0	110,716
Assistant Director Legal Services (MHRH)	0141A	1.0	62,441	1.0	68,679
Systems Administrator (MHRH)	0139A	1.0	57,577	1.0	62,407
Deputy Chief of Legal Services	0137A	1.0	70,359	1.0	73,540
Legal Counsel (MHRH)	0136A	3.0	186,781	3.0	199,100
Adm JCAHO, ACC. STD & CONT QUAL	0135A	1.0	66,798	1.0	71,225
Administrator of Community Serv (MHRH)	0135A	1.0	67,300	1.0	70,319
Admin of Program Management (MHRH)	0135A	1.0	66,601	1.0	71,027
Chief, Office of Community Relations	0131A	1.0	43,052	1.0	46,637
Principal Info & Public Relations Specialist	0326A	1.0	46,888	1.0	48,878
Senior Health Facility Surveyor	0126A	3.0	121,007	3.0	126,155
Administrative Officer	0124A	1.0	44,068	1.0	45,971
Executive Assistant (MHRH)	0118A	2.0	66,194	2.0	69,950
Senior Word Processing Typist	0312A	1.0	30,089	1.0	31,613
Clerk-Typist	0307A	1.0	25,433	1.0	26,550
Subtotal		20.0	\$1,060,612	20.0	\$1,122,767
Unclassified					
Director, Department of MHRH	0950 K	1.0	118,984	1.0	127,134
Senior Audio Visual Specialist	0826 A	1.0	52,718	1.0	54,932
Subtotal	002011	2.0		<b>2.0</b>	,
Subtotal		2.0	\$171,702	2.0	\$182,066
Turnover			(150,018)		(69,553)
<b>Total Salaries</b>		22.0	\$1,082,296	22.0	\$1,235,280
Benefits					
Retirement			95,784		96,331
Medical			121,307		135,008
Medical Benefits Salary Disbursement			1,690		-
FICA			78,016		89,116
Payroll Accrual			-		5,582
<b>Total Salaries and Benefits</b>		22.0	\$1,379,093	22.0	\$1,561,317

# Department of Mental Health, Retardation and Hospitals Central Management

		FY 2001		FY 2002	
	<u>Grade</u>	FTE	Cost	FTE	Cost
Cost Per FTE Position			62,686		70,969
Statewide Benefit Assessment			33,984		38,631
Payroll Costs		22.0	\$1,413,077	22.0	\$1,599,948
Purchased Services					
Management/Audit Services			8,967		-
Miscellaneous Special Services			191		200
Total			\$9,158		\$200
<b>Total Personnel</b>		22.0	\$1,422,235	22.0	\$1,600,148
<b>Distribution by Source of Funds</b> General Revenue		22.0	1,422,235	22.0	1,600,148
Total: All Funds		22.0	\$1,422,235	22.0	\$1,600,148

		FY 2001		FY 2002	
	<u>Grade</u>	FTE	Cost	FTE	Cost
Classified					
Executive Director (Div Mgmt Sup Svcs)	0146A	1.0	104,783	1.0	109,350
Associate Dir Human Res. Mgmt.	0144A	1.0	96,318	1.0	100,563
Associate Director (Div Fin Man)	0144A	1.0	72,237	1.0	75,503
Associate Dir MHRH Div Fac Main Service	0142A	1.0	77,567	1.0	80,979
Adm of Devel. & Special Projects	0140A	1.0	81,127	1.0	84,777
Chief Departmental Development Officer	0139A	1.0	76,200	1.0	80,860
Hospital Administrator	0139A	1.0	76,074	1.0	79,366
Programmer/Analyst Manager	0138A	1.0	55,610	1.0	58,125
Administrator of Financial Management	0137A	3.0	213,630	3.0	226,182
Administrator of Program Management	0135A	1.0	55,741	1.0	58,196
Human Resource Coordinator	0135A	2.0	133,171	2.0	140,305
Human Resource Development Coordinator	0135A	1.0	67,035	1.0	69,973
Asst. Administrator Fin. Mgmt.	0134A	1.0	63,425	1.0	66,198
Engineering Superintendent	0134A	1.0	47,415	1.0	49,558
Programmer/Analyst II (SQL)	0132A	1.0	53,389	1.0	57,133
Supervisor of Patients' Res & Ben	0132A	1.0	60,152	1.0	62,763
Risk Management Officer	0131A	1.0	57,921	1.0	60,365
Chief Center Power Plnt Oper (RIMC)	0130A	1.0	52,925	1.0	55,248
Chief of Administrative Services	0330A	1.0	55,750	1.0	58,053
Chief Employee Relations Officer	0130A	2.0	103,782	2.0	109,934
Coordinator of Community Facilities Con.	0130A	1.0	43,214	1.0	47,295
Principal Program Analyst	0328A	3.0	141,589	3.0	148,343
Principal Rate Analyst (CBS)	0B28A	2.0	107,976	2.0	112,569
Programmer/Analyst I (SQL/UNIX)	0128A	4.0	190,844	4.0	200,237
Superv. Employee Relations Officer	0128A	2.0	88,763	2.0	92,998
Chief of Elec Gener & Elec Distb	0326A	1.0	37,306	1.0	40,762
Coding Specialist/Abstractor	0326A	1.0	40,886	1.0	42,685
Fiscal Management Officer	0B26A	1.0	52,412	1.0	55,021
Sr. Systems Analyst	0B26A	2.0	101,287	2.0	108,059
Medical Care Specialist	0B25A	1.0	50,168	1.0	52,349
Sr. Rate Analyst (Comm Based Services)	0B25A	3.0	150,094	3.0	156,902
Asst. Building & Grounds Officer	0324A	1.0	39,071	1.0	40,552
Chief Sec (MHRH Crans Complex)	0124A	1.0	42,868	1.0	45,014
Coordinator of Maintenance Programs	0324A	1.0	44,015	1.0	45,858
Systems Analyst	0324A	1.0	42,265	1.0	44,081
Office Manager	0123A	1.0	32,864	1.0	35,272

		FY 2001		FY 2002	
	<b>Grade</b>	FTE	Cost	FTE	Cost
Supervising Env Quality Technician	0123A	1.0	38,463	1.0	40,203
Supervisor Painting, Plast, Mason & Glazing	0323A	1.0	41,032	1.0	43,394
Employee Relations Officer	0122A	1.0	37,734	1.0	39,346
Implementation Aide	0122A	3.0	119,153	3.0	124,242
Maintenance Superintendent	0322A	1.0	33,270	1.0	35,929
Program Analyst	0122A	1.0	35,277	1.0	36,829
Rate Analyst (Comm Based Serv)	0B22A	2.0	83,209	2.0	87,580
Supv, Plumb, Heating, & Ventilation	0322A	1.0	38,641	1.0	40,337
Assistant Administrative Officer	0121A	1.0	39,360	1.0	41,006
Eligibility Technician	0321A	6.0	232,346	6.0	254,577
Accountant	0320A	2.0	71,616	2.0	74,739
Plumber Supervisor	0320G	2.0	59,248	2.0	61,888
Personnel Aide	0119A	1.0	33,953	1.0	36,574
Research Technician	0319A	1.0	31,447	1.0	33,979
Automobile Services Supervisor	0318G	1.0	32,952	1.0	34,398
Carpenter Supervisor	0318G	1.0	35,374	1.0	36,867
Coordinator of Trans. Services. (RIMC)	0318A	1.0	35,817	1.0	37,364
Executive Assistant (MHRH)	0118A	1.0	31,736	1.0	33,706
Mason Supervisor	0318G	1.0	33,394	1.0	35,146
Painter Supervisor	0318G	1.0	33,669	1.0	35,146
Power Plant Operator	0318A	6.0	200,833	6.0	224,078
Assistant Carpenter Supervisor	0317A	1.0	32,854	1.0	34,295
Building Systems Technician	0317A	1.0	32,854	1.0	34,295
Property Control and Supply Officer	0317A	1.0	33,148	1.0	34,595
Chief Clerk	0B16A	4.0	117,154	4.0	124,609
Clerk Secretary	0B16A	1.0	35,723	1.0	37,270
Electrician	0316G	4.0	109,559	4.0	115,086
Plumber	0316G	4.0	106,845	4.0	112,231
Refrigeration Mechanic (Lic)	0316A	1.0	26,072	1.0	27,220
Senior Fireperson (H.P.)	0316A	9.0	283,039	9.0	312,175
Data Control Clerk	0315A	4.0	119,815	4.0	126,399
Imformation Aide	0315A	1.0	28,966	1.0	31,015
Licensed Steamfitter	0315G	2.0	58,767	2.0	61,313
Locksmith	0315A	1.0	33,117	1.0	34,539
Automotive Mechanic	0314G	1.0	25,774	1.0	27,504
Carpenter	0314G	3.0	89,419	3.0	93,737
Fiscal Clerk	0314A	4.0	120,592	4.0	127,030

		FY 2001		FY 2002	
	<u>Grade</u>	FTE	Cost	FTE	Cost
Painter	0314G	5.0	151,912	5.0	158,579
Plant Mechanic	0314A	1.0	26,665	1.0	27,839
Senior Maintenance Technician	0314G	7.0	204,321	7.0	213,925
Steamfitter	0314G	1.0	28,000	1.0	29,231
Senior Telephone Operator	0B13A	1.0	33,031	1.0	34,454
Principal Clerk	0312A	1.0	29,207	1.0	30,487
Senior Word Processing Typist	0312A	3.0	87,185	3.0	91,805
Institution Attendant	0311A	4.0	111,128	4.0	115,941
Motor Equipment Operator	0311G	5.0	144,249	5.0	150,506
Bookkeeping Machine Operator	0310A	1.0	27,264	1.0	28,430
Semi-Skilled Laborer	0310G	1.0	26,803	1.0	27,980
Telephone Operator	0310A	2.0	52,317	2.0	55,283
Senior Clerk-Typist	0309A	2.0	54,671	2.0	57,051
Laborer	0308G	1.0	28,280	1.0	29,519
Subtotal		163.0	\$6,367,129	163.0	\$6,723,099
Overtime			356,560		361,633
Turnover			(209,723)		(192,709)
Tuniover			(209,723)		(192,709)
<b>Total Salaries</b>		163.0	\$6,513,966	163.0	\$6,892,023
Benefits					
Retirement			544,790		511,331
Medical			1,082,072		1,207,451
Medical Benefits Salary Disbursement			4,244		4,244
FICA			500,372		530,542
Holiday Pay			45,446		43,147
Payroll Accrual			-		30,007
<b>Total Salaries and Benefits</b>		163.0	\$8,690,890	163.0	\$9,218,745
Cost Per FTE Position			53,318		56,557
Statewide Benefit Assessment			194,840		205,055
Payroll Costs		163.0	\$8,885,730	163.0	\$9,423,800

		FY 2001		FY 2002	
	<u>Grade</u>	FTE	Cost	FTE	Cost
Purchased Services					
Architect/Engineering Services			450,000		450,000
Buildings and Grounds Maintenance			100,000		100,000
Legal Services			15,000		15,000
Management/Audit Services			37,920		32,300
Miscellaneous Special Services			769		769
Total			\$603,689		\$598,069
<b>Total Personnel</b>		163.0	\$9,489,419	163.0	\$10,021,869
Distribution by Source of Funds					
General Revenue		163.0	9,489,419	163.0	10,021,869
Total: All Funds		163.0	\$9,489,419	163.0	\$10,021,869

		FY 2001		FY 2002	
	<u>Grade</u>	FTE	Cost	FTE	Cost
Classified					
Medical Program Director	0154A	1.0	146,948	1.0	152,933
Executive Director - MHRH (Retard Servs	0149A	1.0	111,632	1.0	118,664
Associate Director -MHRH (DD)	0142A	1.0	89,199	1.0	93,078
Adm. of Development & Special Projects	0140A	1.0	58,609	1.0	63,555
Habilitative Program Administration	0138A	1.0	75,305	1.0	78,550
Admin. Financial Management	0137A	2.0	140,200	2.0	149,644
Dir. Of Psychiatric Nursing Services	0136A	1.0	71,190	1.0	74,206
Administrator of Program Management	0135A	4.0	267,528	4.0	282,257
Tech. Support Spec. III (UNIX/NETWRK)	0135A	1.0	55,741	1.0	58,196
Chief Business Management Officer	0134A	1.0	49,224	1.0	53,305
Coordinator, Comm. Plan & Dev.	0134A	2.0	120,641	2.0	126,757
Professional Services Coordinator	0134A	3.0	177,519	3.0	188,553
Adm. Planning Polciy Form (Maint Rtd)	0132A	1.0	43,945	1.0	48,053
Habilitative Services Manager	0132A	1.0	60,726	1.0	63,329
Programming Services Officer	0131A	1.0	43,171	1.0	46,714
Coordinator of Comm. Fac Construction	0130A	1.0	51,979	1.0	55,977
Associat Admin. of Comm. Svs for DD	0129A	4.0	216,925	4.0	226,541
Chief Speech Pathologist	0329A	1.0	52,565	1.0	54,802
Principal Comm. Dev. Training Specialist	0329A	1.0	53,583	1.0	55,868
Supervisor Clinical Psychologist	0A29A	2.0	120,457	2.0	125,441
Casework Supervisor II	0A28A	4.0	232,200	4.0	242,118
Audiologist	0327A	1.0	49,367	1.0	51,429
Clinical Psychologist	0A27A	2.0	99,370	2.0	105,846
Clinical Social Worker	0A27A	2.0	112,266	2.0	116,838
Speech Pathologist	0327A	1.0	48,717	1.0	50,790
Consultant Public Health Nurse	0926A	1.0	73,395	1.0	76,567
Enviornmental Health Officer	0126A	1.0	47,078	1.0	49,142
Program Planner	0325A	5.0	215,955	5.0	227,247
Sr. Rate Analyst (Comm. Based Serv)	0B25A	1.0	50,683	1.0	52,857
Comm. Facilities Compliance Officer	0124A	1.0	31,481	1.0	32,867
Coordinator of Comm. Res Svs	0324A	9.0	380,369	9.0	408,277
Rehabilitation Counselor	0A24A	1.0	50,414	1.0	52,428
Social Case Worker II	0A24A	26.0	1,198,391	26.0	1,255,289
Supervisor, Registered Nurse A	0924A	1.0	67,363	1.0	71,503
Senior Accountant	0323A	1.0	40,645	1.0	42,399
Maintenance Superintendent	0322A	1.0	39,515	1.0	42,090

		F	FY 2001		FY 2002
	<b>Grade</b>	FTE	Cost	FTE	Cost
Rate Analyst (Comm Based Serv)	0B22A	3.0	122,845	3.0	130,360
Senior Group Worker	0322A	3.0	118,922	3.0	124,569
Social Case Worker	0A22A	12.0	521,919	12.0	544,342
Sr. Dietitian	0322A	2.0	77,111	2.0	83,066
Asst. Administrative Officer	0321A	2.0	70,843	2.0	76,369
Principal Dental Hygienist	0121A	1.0	38,511	1.0	40,170
Registered Nurse B	0921A	7.0	340,618	7.0	362,144
Supervisor of C& D Services	0321A	27.0	1,018,697	27.0	1,094,892
Accountant	0320A	1.0	36,913	1.0	38,480
Chief Heating Plant Operator	0320A	1.0	38,168	1.0	39,807
Physical Therapy Assistant	0320A	1.0	38,065	1.0	39,691
Registered Nurse A	0920A	12.0	708,126	12.0	743,319
Senior Behavior Specialist	0320A	2.0	69,342	2.0	72,272
Asst. Business Management Officer	0319A	1.0	36,445	1.0	38,042
Systems Analyst Trainee	0319A	2.0	69,045	2.0	73,439
Senior Teller	0318A	1.0	35,009	1.0	36,614
Licensed Practical Nurse	0517A	9.0	421,947	9.0	443,003
Payroll Office Supervisor	0317A	1.0	32,854	1.0	34,295
Clerk Secretary	0B16A	3.0	102,625	3.0	108,140
Management & Methods Ana. Trainee	0316A	1.0	29,052	1.0	30,897
Program Aide	0315A	20.0	709,334	20.0	715,474
Carpenter	0314G	2.0	62,981	2.0	66,118
Community Dietary Aide	0314A	11.0	306,367	11.0	322,010
Community Housekeeping Aide	0314A	10.0	317,087	10.0	331,816
Community Living Aide	0314A	385.0	11,764,554	385.0	12,418,555
Community Maintenance Tech Envir. Svs	0314G	5.0	154,373	5.0	161,467
Fiscal Clerk	0314A	2.0	61,912	2.0	64,607
Senior Reconciliation Clerk	0314A	3.0	94,372	3.0	98,552
Principal Clerk-Stenographer	0313A	2.0	56,268	2.0	58,712
Principal Clerk-Typist	0312A	3.0	88,156	3.0	92,202
Sr. Word Processing Typist	0312A	3.0	79,024	3.0	86,160
Dental Assistant	0310A	1.0	28,313	1.0	29,558
Word Processing Typist	0310A	1.0	24,587	1.0	26,422
Senior Clerk-Typist	0309A	1.0	23,215	1.0	24,686
Clerk-Typist	0307A	1.0	24,275	1.0	25,343
Subtotal		631.0	\$22,466,167	631.0	\$23,669,703

		FY 2001		FY 2002		
	<b>Grade</b>	FTE	Cost	FTE	Cost	
Unclassified						
Senior Instructor (Mentally Retard)	0318U	4.0	130,036	4.0	138,865	
Act Treat Employment (Teacher)	0002 A	7.0	531,844	7.0	554,151	
Subtotal		11.0	\$661,880	11.0	\$693,016	
Overtime			5,022,008		5,243,093	
Turnover			(147,176)		(149,530)	
<b>Total Salaries</b>		642.0	\$28,002,879	642.0	\$29,456,282	
Benefits						
Retirement			2,029,076		1,895,892	
Medical			4,204,155		4,609,489	
Medical Benefits Salary Disbursement			11,579		11,881	
FICA			2,172,116		2,288,989	
Holiday Pay			525,019		490,725	
Payroll Accrual			-		112,618	
<b>Total Salaries and Benefits</b>		642.0	\$36,944,824	642.0	\$38,865,876	
Cost Per FTE Position			57,546		60,539	
Statewide Benefit Assessment			717,835		760,294	
Payroll Costs		642.0	\$37,662,659	642.0	\$39,626,170	
Purchased Services						
Medical Services			582,127		570,531	
Architect/Engineering Services			704		696	
Educational/Professional/Art Services			300,704		300,696	
Buildings and Grounds Maintenance			60,727		59,938	
Management/Audit Services			83,514		53,765	
Special Clerical Services			2,025		1,998	
Miscellaneous Special Services			19,135		18,887	
Total			\$1,048,936		\$1,006,511	

		FY 2001		FY 2002	
	<u>Grade</u>	FTE	Cost	FTE	Cost
<b>Total Personnel</b>		642.0	\$38,711,595	642.0	\$40,632,681
Distribution by Source of Funds					
General Revenue		294.7	17,424,493	307.4	18,611,088
Federal Funds		347.3	21,287,102	334.6	22,021,593
Total: All Funds		642.0	\$38,711,595	642.0	\$40,632,681

## Department of Mental Health, Retardation and Hospitals Integrated Mental Health Services

		FY 2001		FY 2002		
	<b>Grade</b>	FTE	Cost	FTE	Cost	
Classified						
Executive Director (Beh Health Care Sys)	0148A	1.0	93,462	1.0	97,579	
Assoc. Director-MHRH (Integr. MH Sys.)	0144A	1.0	93,976	1.0	98,013	
Adm of Devel & Special Projects	0140A	1.0	80,681	1.0	84,129	
Admin. Financial Management	0140A	1.0	82,489	1.0	86,008	
Chief Behavior Therap. Prog.	0136A	1.0	67,945	1.0	70,926	
Administrator of Community Services	0135A	1.0	68,295	1.0	71,208	
Administrator of Program Management	0135A	1.0	64,111	1.0	66,926	
Habilitative Services Manager	0132A	2.0	110,189	2.0	114,987	
Supervising Accountant	0131A	2.0	113,758	2.0	119,052	
Assistant Adm./Monitor & Compliance	0329A	1.0	52,114	1.0	54,892	
Hospital Administration Compl. Officer	0129A	1.0	40,501	1.0	45,676	
Consultant Public Health Nurse	0926A	1.0	73,850	1.0	76,921	
Rehabilitation Counselor	0124A	1.0	32,158	1.0	34,645	
Rate Analyst (Comm Based Services)	0B22A	1.0	43,216	1.0	45,070	
Assistant Administrative Officer	0321A	1.0	39,165	1.0	40,861	
Systems Analyst Trainee	0319A	1.0	35,217	1.0	37,352	
Executive Assistant (MHRH)	0118A	1.0	27,522	1.0	30,525	
Clerk Secretary	0B16A	1.0	35,723	1.0	37,270	
Information Aide	0315A	1.0	32,959	1.0	34,383	
Senior Reconciliation Clerk	0314A	1.0	30,978	1.0	32,310	
Principal Clerk-Stenographer	0313A	2.0	55,496	2.0	58,326	
Sr. Word Processing Typist	0312A	1.0	30,318	1.0	32,111	
Subtotal		25.0	\$1,304,123	25.0	\$1,369,170	
Turnover			(6,295)		(30,774)	
<b>Total Salaries</b>		25.0	\$1,297,828	25.0	\$1,338,396	
Benefits						
Retirement			114,033		104,624	
Medical			141,305		153,763	
FICA			97,150		100,850	
Medical Benefits Salary Disbursement			3,085		3,085	
Payroll Accrual			-		6,145	
<b>Total Salaries and Benefits</b>		25.0	\$1,653,401	25.0	\$1,706,863	

## Department of Mental Health, Retardation and Hospitals Integrated Mental Health Services

		FY 2001		F	Y 2002
	Grade	<u>FTE</u>	Cost	FTE	Cost
Cost Per FTE Position			66,136		68,275
Statewide Benefit Assessment			41,130		41,395
Payroll Costs		25.0	\$1,694,531	25.0	\$1,748,258
Purchased Services					
Medical Services			6,500		6,500
Educational/Professional/Art Services			2,000		2,000
Management/Audit Services			15,372		-
Miscellaneous Special Services			1,200		2,200
Total			\$25,072		\$10,700
<b>Total Personnel</b>		25.0	\$1,719,603	25.0	\$1,758,958
Distribution by Source of Funds					
General Revenue		18.5	1,277,619	18.7	1,318,443
Federal Funds		6.5	441,984	6.3	440,515
Total: All Funds		25.0	\$1,719,603	25.0	\$1,758,958

		FY 2001		FY	2002
	<b>Grade</b>	FTE	Cost	FTE	Cost
Classified					
Chief of Medical Staff & Clinical Services	0154A	1.0	148,964	1.0	155,372
Chief of Psychiatric Services	0252A	1.0	121,849	1.0	128,443
Assistant Medical Program Director	0747A	1.0	126,210	1.0	133,029
Psychiatrist IV	0447A	5.0	454,922	5.0	489,988
Chief Executive Officer Eleanor Slater	0146A	1.0	104,322	1.0	109,955
Chief Operating Officer (ESH)	0145A	1.0	100,487	1.0	105,915
Psychiatrist III	0445A	1.0	94,497	1.0	100,130
Clinical/Administrative MHRH	0142A	1.0	86,812	1.0	91,807
Exec. Nurse/Eleanor Slater Hospital	0142A	1.0	88,805	1.0	93,112
Radiologist	0742A	1.0	103,589	1.0	109,686
Physician Administrator (Geriatric)	0741A	3.0	300,620	3.0	313,470
Physician Administrator (General)	0741A	1.0	93,050	1.0	99,927
Clinical Administrator/MHRH	0140A	1.0	81,326	1.0	85,716
Manager of Nursing Services	0140A	2.0	162,064	2.0	170,813
Physician II (General)	0740A	16.7	1,429,376	16.7	1,506,061
Administrator of Pharmacy Svs & Mat	0139A	1.0	78,493	1.0	82,729
Chief Clinical Lab Scientist (Gen)	0138A	1.0	75,207	1.0	79,266
Physician I (General)	0738A	5.0	397,207	5.0	413,764
Administrator Financial Management	0137A	1.0	71,561	1.0	75,425
Assoc Admin - MHRH (Support Services)	0134A	1.0	63,980	1.0	67,435
Assistant Director of Nursing Services	0334A	10.0	630,318	10.0	658,188
Chief Business Management Officer	0134A	1.0	62,276	1.0	65,641
Chief Case Work Supervisor	0134A	1.0	64,955	1.0	68,462
Professional Services Coordinator	0134A	1.0	66,410	1.0	69,997
Supervisor Clinical Lab Scientist Gen.	0334A	5.0	319,953	5.0	334,926
Clinical Psychologist (PH.D. Qual)	0332A	1.0	51,385	1.0	53,107
Supervisor of Pharmacy Services	0B32A	1.0	64,225	1.0	67,691
Admin Food Processing & Distribution	0331A	1.0	53,660	1.0	58,557
Psychopharmacologist	0130A	1.0	56,272	1.0	59,311
Sr. Case Work Supervisor	0B30A	3.0	177,791	3.0	186,153
Hospital Administrator Compliance Off.	0129A	3.0	149,956	3.0	161,164
Physician Extender	0929A	1.0	80,205	1.0	84,551
Chief of Construction & Maintenance Oper	0128A	2.0	93,479	2.0	96,998
Medical Records Administrator	0328A	1.0	51,019	1.0	53,784
Programmer/Analyst I (SQL/UNIX)	0328A	1.0	44,875	1.0	50,577
Sr. Clinical Lab Scientist (Gen)	0328A	3.0	151,734	3.0	136,715

		FY 2001		FY	2002
	<u>Grade</u>	FTE	Cost	FTE	Cost
Supervising Respiratory Therapy	0328A	2.0	99,946	2.0	105,347
Clinical Psychologist	0A27A	8.0	433,423	8.0	455,609
Clinical Social Worker	0B27A	10.0	547,822	10.0	580,525
Pharmacist	0B27A	6.0	300,388	6.0	316,622
Business Management Officer	0B26A	1.0	51,216	1.0	54,884
Chief of Mtr. Pool & Maintenance	0326A	1.0	44,777	1.0	48,817
Clinical Nurse Specialist	0926A	2.7	193,240	2.7	201,885
Environmental Health Officer	0326A	1.0	46,708	1.0	49,251
Nursing Instructor Supervisor	0926A	1.0	73,709	1.0	77,698
Senior Respiratory Therapist	0326A	3.0	136,840	3.0	144,238
Sr. Food Service Administrator	0326A	1.0	45,759	1.0	48,231
Training Supervisor	0326A	1.0	47,456	1.0	50,018
Chief Power Plant Operator	0325A	1.0	35,769	1.0	37,706
Clinical Lab Scientist (Gen)	0325A	4.0	164,266	4.0	169,880
Supervisor Registered Nurse B	0925A	16.0	1,097,086	16.0	1,141,735
Infection Control Nurse	0924A	2.0	135,368	2.0	139,284
Nursing Instructor	0924A	3.0	204,389	3.0	212,909
Principal Dietitian	0324A	4.0	171,560	4.0	180,058
Registered Occupational Therapist	0324A	1.0	39,792	1.0	41,540
Rehabilitation Counselor	0124A	1.0	37,444	1.0	33,186
Social Case Worker II	0A24A	1.0	47,866	1.0	49,918
Super Act Therapist	0324A	2.0	86,464	2.0	90,665
Supervising Registered Nurse A	0924A	10.0	669,175	10.0	685,016
WWTF Process Monitor II	0324A	1.0	41,939	1.0	43,404
Laundry Manager	0323A	1.0	41,381	1.0	43,614
Supt. Of Property Control & Supply	0323A	1.0	36,893	1.0	38,829
Employee Relations Officer	0122A	1.0	37,125	1.0	38,405
Program Analyst	0322A	2.0	63,570	2.0	70,014
Respiratory Therapist	0322A	1.0	41,582	1.0	42,196
Senior Group Worker	0322A	19.0	774,281	19.0	790,273
Social Case Worker	0A22A	5.0	211,766	5.0	222,886
Training Officer	0322A	1.0	39,353	1.0	41,614
Assistant Administrative Officer	0121A	1.0	39,132	1.0	41,245
Chief Transportation & Grounds (RIMC)	0121A	1.0	38,816	1.0	40,911
Data Entry Unit Supervisor	0B21A	1.0	40,963	1.0	43,400
Registered Nurse B	0921A	82.2	4,693,640	82.2	4,955,074
WWTF Process Monitor I	0321A	1.0	37,805	1.0	39,724

		FY 2001		FY	2002
	Grade	FTE	Cost	FTE	Cost
Building Construction Inspector	0320A	1.0	37,953	1.0	40,001
Clinical Laboratory Technician	0320A	6.0	216,768	6.0	226,095
Medical Records Technician	0320A	3.0	104,179	3.0	108,798
Physical Therapy Assistant	0320A	1.0	28,438	1.0	30,440
Registered Nurse A	0920A	63.0	3,621,255	63.0	3,727,609
Senior Behavior Specialist	0320A	1.0	34,461	1.0	35,975
Technical Staff Assistant	0320A	2.0	70,661	2.0	82,982
Adaptive Equip Design & Fabricatr	0318A	3.0	98,493	3.0	104,891
Building Superintendent	0318A	4.0	131,346	4.0	134,836
Diesel Truck & Heavy Equipment Mech.	0318A	1.0	33,000	1.0	36,002
Executive Assistant (MHRH)	0118A	2.0	68,075	2.0	71,385
Librarian	0318A	1.0	35,913	1.0	37,457
Painter Supervisor	0318G	1.0	34,379	1.0	36,242
Power Plant Operator	0318A	4.0	136,668	4.0	144,073
Principal Cook	0318A	4.0	146,252	4.0	153,899
Senior Teller	0318A	1.0	32,599	1.0	34,590
Sr. X-ray Technologist	0318A	3.0	96,570	3.0	101,732
Licensed Practical Nurse	0517A	30.0	1,414,210	30.0	1,464,778
Mental Health Worker (Forensic)	0317A	26.0	877,368	26.0	920,507
Property Control & Supply Officer	0317A	2.0	65,704	2.0	69,255
Behavior Specialist	0316A	3.0	83,906	3.0	60,627
Case Aide	0316A	2.0	55,724	2.0	58,251
Chief Clerk	0B16A	2.0	71,618	2.0	74,500
Clerk Secretary	0B16A	5.0	157,841	5.0	165,676
Pharmacy Aide	0316A	8.0	260,439	8.0	273,344
Senior EKG Technician	0316A	1.0	32,211	1.0	34,913
Sr. Fireperson (H.P)	0316A	5.0	160,430	5.0	168,419
Data Control Clerk	0315A	5.0	152,176	5.0	160,398
Institution Housekeeper	0315A	4.0	126,629	4.0	133,484
Laboratory & Morgue Aide	0315A	1.0	32,611	1.0	34,370
Med Records Clerk Supervisor	0315A	8.0	273,163	8.0	287,965
Principal Janitor	0315A	1.0	32,032	1.0	33,705
Principal Laundry Worker	0315A	1.0	32,364	1.0	34,112
Program Aide	0315A	1.0	31,251	1.0	32,938
Sr. Cook	0315A	6.0	199,535	6.0	210,419
Storekeeper	0315A	2.0	62,607	2.0	65,876
Teller	0315A	1.0	31,955	1.0	33,290

		FY 2001		FY	Y 2002
<u>G</u>	rade -	FTE	Cost	FTE	Cost
Carpenter 03	314G	1.0	29,335	1.0	30,920
Community Living Aide 03	314A	35.0	1,098,038	35.0	1,155,120
Fiscal Clerk 03	314A	4.0	121,070	4.0	127,287
Food Service Supervisor 03	314A	13.5	429,732	13.5	499,097
Heavy Motor Equipment Operator 03	314G	1.0	32,004	1.0	33,731
Inst. Attendant (Psychiatric) 03	314A	110.0	3,528,982	110.0	3,711,424
Mason 03	314G	2.0	56,301	2.0	58,981
Sr. Institution Attendant 03	314A	3.0	99,859	3.0	105,251
Sr. Maintenance Technician 03	314G	4.0	122,487	4.0	128,966
Therapy Aide 03	314A	2.0	64,720	2.0	68,222
Certified Nursing Assistant 03	313A	287.0	8,223,477	287.0	8,929,847
Operating Room Technician 03	313A	1.0	31,646	1.0	33,353
Principal Clerk-Stenographer 03	313A	7.0	211,654	7.0	222,385
Sr. Telephone Operator 0H	313A	2.0	60,013	2.0	62,775
Barber 03	312A	2.0	62,251	2.0	63,342
Cook 03	312A	9.0	261,582	9.0	274,171
Hairdresser 03	312A	0.6	17,523	0.6	17,877
Public Properties Officer 03	312G	1.0	29,777	1.0	30,847
Recreation Leader 03	312A	1.0	31,774	1.0	33,489
Sr. Janitor 03	312A	3.0	87,834	3.0	91,782
Sr. Word Processing Typist 03	312A	13.0	352,918	13.0	368,031
Garment Worker 03	311A	1.0	29,824	1.0	31,434
Institution Attendant 03	311A	1.0	29,203	1.0	30,779
Laboratory Aide 03	311A	2.0	58,128	2.0	60,237
Medical Records Clerk 03	311A	4.0	104,660	4.0	110,510
Motor Equipment Operator 03	311G	2.0	52,203	2.0	55,561
Sr. Stores Clerk 03	311A	3.0	85,885	3.0	90,372
Dental Assistant 03	310A	1.0	24,215	1.0	25,760
Maintenance Technician 03	310G	2.0	50,849	2.0	53,423
Semi-Skilled Laborer 03	310G	6.0	161,410	6.0	171,727
Sr. Clerk-Stenographer 03	310A	9.0	262,125	9.0	273,492
Telephone Operator03	310A	5.0	129,570	5.0	148,215
Cook's Helper 03	309A	72.0	1,899,904	72.0	2,078,153
Janitor 03	309A	65.3	1,725,704	65.3	1,958,634
Laundry Worker 03	309A	10.0	273,245	10.0	288,041
Senior Clerk-Typist 03	309A	6.0	159,152	6.0	166,714
Stores Clerk 03	309A	2.0	55,522	2.0	58,525

		F	Y 2001	F	Y 2002
	<b>Grade</b>	FTE	Cost	FTE	Cost
Laborer	0308G	2.0	55,970	2.0	58,989
Cleaner	0307A	21.0	496,027	21.0	551,373
Clerk-Typist	0307A	1.0	25,433	1.0	26,807
Certified Nursing Assistant	0200H	6.0	324,242	6.0	326,893
Subtotal		1,222.0	\$47,187,595	1,222.0	\$50,020,847
Unclassified					
Teacher (MR Spec Ed)	0001A	6.0	414,400	6.0	431,063
Subtotal		6.0	\$414,400	6.0	\$431,063
Overtime			7,596,249		8,150,366
Turnover			(215,352)		(170,044)
Total Salaries			(213,352)		(170,044)
i otar balarites		1,228.0	\$54,982,892	1.228.0	\$58,432,232
Benefits		1,22010	<i>\\</i>	1,22010	<i>\$00,102,202</i>
Retirement			4,198,162		3,949,075
Medical			8,490,364		9,352,283
Medical Benefits Salary Disbursement			45,157		46,749
FICA			4,263,295		4,539,475
Holiday Pay			1,266,681		1,168,585
Payroll Accrual			-		232,560
<b>Total Salaries and Benefits</b>		1,228.0	\$73,246,551	1,228.0	\$77,720,959
Cost Per FTE Position			59,647		63,291
Statewide Benefit Assessment			1,490,115		1,578,849
Payroll Costs		1,228.0	\$74,736,666	1,228.0	\$79,299,808

		FY 2001		FY 2002	
	<b>Grade</b>	FTE	Cost	FTE	Cost
Purchased Services					
Medical Services			3,273,959		3,232,697
Educational/Professional/Art Services			424,122		418,181
Buildings and Grounds Maintenance			40,440		39,870
Management/Audit Services			15,372		15,155
Special Clerical Services			4,044		3,989
Miscellaneous Special Services			10,683		10,585
Total			\$3,768,620		\$3,720,477
<b>Total Personnel</b>		1,228.0	\$78,505,286	1,228.0	\$83,020,285
Distribution by Source of Funds					
General Revenue		547.8	34,789,353	569.9	37,532,876
Federal Funds		680.2	43,715,933	658.1	45,487,409
Total: All Funds		1,228.0	\$78,505,286	1,228.0	\$83,020,285

# Department of Mental Health, Retardation and Hospitals Substance Abuse

		F	Y 2001	F	Y 2002
	<u>Grade</u>	FTE	Cost	FTE	Cost
Classified					
Associate Director - MHRH (SA)	0144A	1.0	78,701	1.0	86,011
Assistant Director, Financial & Cont Mgmt	0141A	1.0	85,672	1.0	89,374
Habilitative Program Administrator	0138A	1.0	76,048	1.0	79,282
Asst. Admin, Comm & Plant Services	0135A	1.0	67,071	1.0	69,922
Associate Admin Substance Abuse	0133A	1.0	48,814	1.0	51,022
Program Coordinator TASC/DWI	0133A	1.0	62,832	1.0	65,543
Senior Public Health Promo Specialist	0131A	3.0	169,736	3.0	178,267
Public Health Promotion Specialist	0129A	3.0	145,148	3.0	153,021
Fiscal Management Officer	0B26A	1.0	52,386	1.0	54,599
Principal Accountant	0326A	1.0	41,498	1.0	43,645
Sr. Health Facility Surveyor	0326A	2.0	88,139	2.0	95,469
Central Intake Unit Supervisor	0325A	2.0	90,994	2.0	94,923
TASC Case Manager / Interviewer	0321A	5.0	190,518	5.0	203,760
Nursing Care Evaluator	0920A	2.0	114,735	2.0	119,688
Chief Clerk	0B16A	1.0	32,324	1.0	34,418
Data Control Clerk	0315A	1.0	30,853	1.0	33,119
Principal Clerk-Stenographer	0313A	1.0	28,169	1.0	29,443
Principal Clerk-Typist	0312A	1.0	23,961	1.0	25,017
Subtotal		29.0	\$1,427,599	29.0	\$1,506,523
Turnover			(18,611)		(13,389)
<b>Total Salaries</b>		29.0	\$1,408,988	29.0	\$1,493,134
Benefits					
Retirement			124,696		116,913
Medical			167,446		186,038
Medical Benefits Salary Disbursement			2,990		2,990
FICA			107,188		114,225
Payroll Accrual			-		6,833
<b>Total Salaries and Benefits</b>		29.0	\$1,811,308	29.0	\$1,920,133
Cost Per FTE Position			62,459		66,211

# Department of Mental Health, Retardation and Hospitals Substance Abuse

		FY 2001		FY 2002	
	<u>Grade</u>	FTE	Cost	FTE	Cost
Statewide Benefit Assessment			44,244		46,884
Payroll Costs		29.0	\$1,855,552	29.0	\$1,967,017
Purchased Services					
Management/Audit Services			60,933		41,000
University/College Services			70,000		70,000
Total			\$130,933		\$111,000
<b>Total Personnel</b>		29.0	\$1,986,485	29.0	\$2,078,017
Distribution by Source of Funds					
General Revenue		26.8	1,739,530	26.8	1,821,431
Federal Funds		2.2	246,955	2.2	256,586
<b>Total: All Funds</b>		29.0	\$1,986,485	29.0	\$2,078,017

#### **Department of Mental Health, Retardation and Hospitals Internal Service Programs**

		FY 2001		FY 2002		
	<b>Grade</b>	FTE	Cost	FTE	Cost	
Classified						
Supervisor of Pharmacy Services	0B32A	1.0	62,870	1.0	66,277	
Laundry Manager	0323A	1.0	40,152	1.0	42,328	
Pharmacy Aide	0316A	5.0	143,126	5.0	147,224	
Principal Laundry Worker	0315A	2.0	63,054	2.0	64,370	
Storekeeper	0315A	1.0	33,110	1.0	34,904	
Motor Equipment Operator	0311G	1.0	26,778	1.0	28,227	
Maintenance Technician	0110G	1.0	23,582	1.0	24,648	
Laundry Worker	0309A	17.0	422,657	17.0	445,775	
Subtotal		29.0	\$815,329	29.0	\$853,753	
<b>Total Salaries</b>		29.0	\$815,329	29.0	\$853,753	
Benefits						
Retirement			72,155		66,849	
Medical			183,642		196,944	
Medical Benefits Salary Disbursement			2,756		2,756	
FICA			62,372		65,312	
Payroll Accrual			-		3,914	
<b>Total Salaries and Benefits</b>		29.0	\$1,136,254	29.0	\$1,189,528	
Cost Per FTE Position			39,181		41,018	
Statewide Benefit Assessment			25,601		26,808	
Payroll Costs		29.0	\$1,161,855	29.0	\$1,216,336	
<b>Total Personnel</b>		29.0	\$1,161,855	29.0	\$1,216,336	
<b>Distribution by Source of Funds</b> Internal Service Funds		29.0	1,161,855	29.0	1,216,336	
Total: All Funds		29.0	\$1,161,855	29.0	\$1,216,336	

### **Office of the Child Advocate**

		FY 2001		FY 2002		
	<b>Grade</b>	FTE	Cost	FTE	Cost	
Classified						
Child Advocate	0862 A	1.0	77,738	1.0	80,900	
Assistant Child Advocate	0834 A	1.0	71,011	1.0	72,300	
Program Director	0834 A	1.0	60,776	1.0	63,380	
Senior Monitoring and Evaluation Specialist	0825 A	1.7	67,942	1.7	72,056	
Chief Field Investigator	0820 A	1.0	33,407	1.0	35,075	
Case Management Coordinator	0819 A	5.6	209,932	5.6	213,613	
Administrative Assistant	0816 A	1.7	56,115	1.7	59,274	
Staff Attorney II	0832 A	-	18,301	-	18,594 <sup>(1)</sup>	
Subtotal		13.0	\$595,222	13.0	\$615,192	
Turnover			(42,395)		(29,397)	
<b>Total Salaries</b>		13.0	\$552,827	13.0	\$585,795	
Benefits						
Retirement			45,567		32,860	
Medical			43,401		51,410	
Medical Salary Disbursements			4,669		5,141	
FICA			41,521		44,227	
Payroll Accrual			-		2,633	
<b>Total Salaries and Benefits</b>		13.0	\$687,985	13.0	\$722,066	
Cost Per FTE Position			52,922		55,544	
Statement Benefit Assessment			17,356		18,393	
Payroll Costs		13.0	\$705,341	13.0	\$740,459	
Purchased Services						
Special Clerical Services			6,005		7,630	
Total			\$6,005		\$7,630	
<b>Total Personnel</b>		13.0	\$711,346	13.0	\$748,089	

### **Office of the Child Advocate**

	F		Y 2001	FY	Y 2002
	<u>Grade</u>	FTE	Cost	FTE	Cost
Distribution by Source of Funds					
General Revenue		5.0	366,396	5.0	375,764
Federal Funds		8.0	344,950	8.0	372,325
<b>Total: All Funds</b>		13.0	\$711,346	13.0	\$748,089

# **Commission on the Deaf and Hard of Hearing**

		FY 2001		FY 2002		
	<b>Grade</b>	FTE	Cost	FTE	Cost	
Unclassified						
Executive Director	832	1.0	52,195	1.0	56,117	
Coordinator	823	1.0	15,992	1.0	37,318	
Senior Research Assistant	815	1.0	28,909	1.0	26,768	
Subtotal		3.0	\$97,096	3.0	\$120,203	
Turnover			(7,966)		-	
<b>Total Salaries</b>		3.0	\$89,130	3.0	\$120,203	
Benefits						
Retirement			7,735		9,412	
Medical			10,612		12,623	
Medical Benefits Salary Disbursement			1,300		1,300	
FICA			6,818		9,196	
Payroll Accrual			-		481	
<b>Total Salaries and Benefits</b>		3.0	\$115,595	3.0	\$153,215	
Cost Per FTE Position			38,532		51,072	
Statewide Benefit Assessment			2,749		3,774	
Payroll Costs		3.0	\$118,344	3.0	\$156,989	
Purchased Services						
Educational/Professional/Art Services			54,163		50,000	
Special Clerical Services			14,620		-	
Miscellaneous Special Services			35,135		25,000	
Total			\$103,918		\$75,000	
<b>Total Personnel</b>		3.0	\$222,262	3.0	\$231,989	
Distribution by Source of Funds						
General Revenue		3.0	222,262	3.0	231,989	
<b>Total: All Funds</b>		3.0	\$222,262	3.0	\$231,989	

## **Rhode Island Developmental Disabilities Council**

		FY 2001		FY 2002	
	<b>Grade</b>	FTE	Cost	FTE	Cost
Classified					
Executive Director		1.0	70,071	1.0	74,555
Assistant Director		2.0	102,597	2.0	107,170
Subtotal		3.0	\$172,668	3.0	\$181,725
Total Salaries		3.0	\$172,668	3.0	\$181,725
Benefits					
Retirement			15,281		14,229
Medical			22,976		25,504
FICA			13,209		13,902
Payroll Accrual			-		727
<b>Total Salaries and Benefits</b>		3.0	\$224,134	3.0	\$236,087
Cost Per FTE Position			74,711		78,696
Statewide Benefit Assessment			5,422		5,706
Payroll Costs		3.0	\$229,556	3.0	\$241,793
<b>Total Personnel</b>		3.0	\$229,556	3.0	\$241,793
<b>Distribution by Source of Funds</b> Federal Funds		3.0	229,556	3.0	241,793
<b>Total: All Funds</b>		3.0	\$229,556	3.0	\$241,793

### **Governor's Commission on Disabilities**

		FY 2001		FY 2002		
	Grade	FTE	Cost	FTE	Cost	
Classified						
Executive Secretary	0132 A	1.0	58,464	1.0	61,028	
Unclassified						
Assistant ADA Coordinator	0824 A	3.0	118,778	3.0	130,069	
Administrative Aide	0805 A	0.6	13,239	0.6	13,837	
Cable TV Editor/Producer			3,530		4,943	
Subtotal		3.6	\$135,547	3.6	\$148,849	
<b>Total Salaries</b>		4.6	\$194,011	4.6	\$209,877	
Benefits						
Retirement			16,858		16,204	
Medical			25,366		28,110	
Medical Benefits Salary Disbursement			1,482		1,482	
FICA			14,684		15,838	
Payroll Accrual			-		820	
<b>Total Salaries and Benefits</b>		4.6	\$252,401	4.6	\$272,331	
Cost Per FTE Position			54,870		59,202	
Statewide Benefit Assessment			6,027		6,501	
Payroll Costs		4.6	\$258,428	4.6	\$278,832	
Purchased Services						
Educational/Professional/Art Services			29,291		29,650	
Buildings and Grounds			2,298		3,659	
Miscellaneous Special Services			44		49	
Total			\$31,633		\$33,358	
<b>Total Personnel</b>		4.6	\$290,061	4.6	\$312,190	
Distribution by Source of Funds						
General Revenue		4.6	273,936	4.6	294,436	
Federal Funds		-	16,125	-	17,754	
Total: All Funds		4.6	\$290,061	4.6	\$312,190	

# **Commission for Human Rights**

		FY 2001		FY 2002		
	<b>Grade</b>	FTE	Cost	FTE	Cost	
Unclassified						
Executive Secretary	0830	1.0	61,884	1.0	64,534	
Legal Counsel	0826	2.0	94,563	2.0	98,505	
EEOC Project Director	0320	1.0	40,773	1.0	42,496	
HUD Project Director	0320	1.0	35,316	1.0	36,829	
Senior Compliance Officer	0319	4.0	144,778	4.0	151,749	
Investigator	0316	3.0	85,428	3.0	90,037	
Chief Clerk	0315	1.0	33,429	1.0	34,805	
Administrative Aide	0310	2.0	48,124	2.0	50,998	
Subtotal		15.0	\$544,295	15.0	\$569,953	
<b>Total Salaries</b>		15.0	\$544,295	15.0	\$569,953	
Benefits						
Retirement			48,170		44,627	
Medical			90,945		103,428	
Medical Benefits Salary Disbursements			527		1,565	
FICA			41,640		43,601	
Payroll Accrual			-		2,613	
<b>Total Salaries and Benefits</b>		15.0	\$725,577	15.0	\$765,787	
Cost Per FTE Position			48,372		51,052	
Statewide Benefit Assessment			17,091		17,896	
Payroll Costs		15.0	\$742,668	15.0	\$783,683	
Purchased Services						
Educational/Professional/Art Services			30,000		30,000	
Special Clerical Services			40,000		5,802	
Miscellaneous Special Services			30,000		30,000	
Total			\$100,000		\$65,802	
<b>Total Personnel</b>		15.0	\$842,668	15.0	\$849,485	

# **Commission for Human Rights**

		FY 2001		FY 2002	
	<b>Grade</b>	FTE	Cost	FTE	Cost
Distribution by Source of Funds					
General Revenue		12.0	616,220		652,642
Federal Funds		3.0	226,448		196,843
<b>Total: All Funds</b>		15.0	\$842,668	15.0	\$849,485

## **Office of the Mental Health Advocate**

		FY	7 <b>2001</b>	FY	2002
	<u>Grade</u>	FTE	Cost	FTE	Cost
Classified					
Prof. Trained Casework Supervisor	0102A	0.7	35,837	0.7	37,987
Subtotal		0.7	35,837	0.7	37,987
Unclassified					
Mental Health Advocate	0862 F	1.0	69,961	1.0	73,035
Administrative Assistant	0829 A	0.6	31,990	0.6	33,707
Clerk Secretary	0814 A	1.0	26,923	1.0	28,855
Subtotal		2.6	128,874	2.6	135,597
Turnover			(5,541)		(7,398)
<b>Total Salaries</b>		3.3	159,170	3.3	166,186
Benefits					
Retirement			14,067		13,012
Medical			29,405		33,921
Medical Benefits Salary Disbursement			400		-
FICA			12,176		12,713
Payroll Accrual			-		665
<b>Total Salaries and Benefits</b>		3.3	\$215,218	3.3	\$226,497
Cost Per FTE Position			65,218		68,635
Statewide Benefit Assessment			4,998		5,218
Payroll Costs		3.3	\$220,216	3.3	\$231,715
Purchased Services					
Medical Services			4,200		4,200
Special Clerical Services			5,782		5,782
Miscellaneous Special Services			35		39
Total			\$10,017		\$10,021
<b>Total Personnel</b>		3.3	\$230,233	3.3	\$241,736

## **Office of the Mental Health Advocate**

		FY 2001		FY 2002	
	Grade	FTE	Cost	FTE	Cost
Distribution by Source of Funds General Revenue		3.3	230,233	3.3	241,736
Total: All Funds		3.3	230,233	3.3	241,736

## Department of Elementary and Secondary Education Agency Summary

	I	FY 2001	FY 2002		
	FTE	Cost	FTE	Cost	
Distribution by Category					
Classified	79.6	2,313,991	78.6	2,387,670	
Nonclassified	263.6	15,324,789	266.6	16,084,074	
Overtime		35,683		36,562	
Turnover		(433,419)		(490,027)	
Total Salaries	343.2	\$17,241,044	345.2	\$18,018,279	
Benefits					
Retirement		1,531,260		1,419,032	
Medical		2,418,400		2,586,158	
Medical Benefits Salary Disbursement		31,594		31,075	
FICA		1,366,511		1,449,949	
Payroll Accrual		-		86,537	
<b>Total Salaries and Benefits</b>	343.2	\$22,588,809	345.2	\$23,591,030	
Cost Per FTE Position		65,818		68,340	
Temporary and Seasonal		1,146,594		1,105,469	
Statewide Benefit Assessment		573,263		599,341	
Payroll Costs	343.2	\$24,308,666	345.2	\$25,295,840	
Purchased Services					
Medical Services		22,800		26,000	
Educational/Professional/Art Services		6,956,534		6,351,065	
Buildings and Grounds Maintenance		48,600		52,600	
Security Services		1,000		1,000	
Legal Services		73,442		81,665	
Management/Audit Services		4,921		13,921	
Special Clerical Services		24,094		24,094	
Miscellaneous Special Services		272,810		257,779	
University/Colleges Services		1,048,907		889,868	
Total		\$8,453,108		\$7,697,992	

## Department of Elementary and Secondary Education Agency Summary

	FY 2001			FY 2002	
	FTE	Cost	FTE	Cost	
<b>Total Personnel</b>	343.2	\$32,761,774	345.2	\$32,993,832	
Distribution by Source of Funds					
General Revenue	277.1	22,242,720	281.0	23,882,726	
Federal Funds	57.6	9,950,434	55.2	8,481,912	
Restricted Receipts	8.5	568,620	9.0	629,194	
Total: All Funds	343.2	\$32,761,774	345.2	\$32,993,832	

### Department of Elementary and Secondary Education Rhode Island School for the Deaf

		FY 2001		FY 2002		
	<u>Grade</u>	FTE	Cost	FTE	Cost	
Classified						
Audio Test Technician	0314 A	6.0	192,551	5.0	160,084	
Assistant Bus Manager		1.0	33,384	1.0	34,894	
Fiscal Clerk	0314 A	0.6	17,521	0.6	18,313	
Sr. Word Processing Typist	0312 A	2.0	57,028	2.0	59,607	
School Bus Driver	0311 A	1.0	23,385	1.0	24,442	
Maintenance Technician	0310 A	1.0	23,075	1.0	24,119	
Telephone Operator	0310 A	1.0	23,415	1.0	24,474	
Janitor	0309 A	2.0	43,978	2.0	45,967	
Subtotal		14.6	\$414,337	13.6	\$391,900	
Non-Classified						
Principal	61.1-96.3	1.0	86,886	1.0	90,815	
Assistant Administrators	52.7-82.6	2.0	149,222	2.0	124,756	
Audiologist	27.5-50.5	1.6	72,189	1.6	75,453	
Guidance	27.5-50.5	1.8	93,127	1.8	96,386	
Linguist	27.5-50.5	1.0	53,351	1.0	55,218	
Nurse	27.5-50.5	1.0	56,022	1.0	57,983	
Social Worker	27.5-50.5	1.0	54,258	1.0	57,263	
Occupational Therapist	27.5-50.5	1.0	53,858	1.0	55,743	
Personnel Assistant	27.5-50.5	1.0	38,495	1.0	40,627	
Physical Therapist	27.5-50.5	1.0	61,624	1.0	63,781	
Psychologist	27.5-50.5	1.0	63,840	1.0	66,074	
Speech Pathologist	27.5-50.5	1.4	83,853	1.4	86,788	
Teacher	27.5-50.5	40.6	2,288,531	41.6	2,400,334	
Librarian	27.5-50.5	1.0	59,434	1.0	61,514	
Teacher Assistant	12.4-17.6	4.0	78,205	4.0	81,741	
Subtotal		60.4	\$3,292,895	61.4	\$3,414,476	
Overtime			8,000		8,000	
Turnover			(66,814)		(28,453)	
<b>Total Salaries</b>		75.0	\$3,648,418	75.0	\$3,785,923	
Benefits						
Retirement			322,512		295,811	
Medical			581,148		647,763	

### Department of Elementary and Secondary Education Rhode Island School for the Deaf

		F	Y 2001	FY 2002		
	<u>Grade</u>	FTE	Cost	FTE	Cost	
FICA			321,565		332,194	
Medical Benefits Salary Disbursements			12,661		12,661	
			<b>7</b>		,	
Payroll Accrual			-		19,689	
<b>Total Salaries and Benefits</b>		75.0	\$4,886,304	75.0	\$5,094,041	
Cost Per FTE Position			65,151		67,921	
Temporary and Seasonal			556,329		564,487	
Statewide Benefit Assessment			131,788		136,352	
Payroll Costs		75.0	\$5,574,421	75.0	\$5,794,880	
Purchased Services						
Medical Services			18,800		22,000	
Educational/Professional/Art Services			46,806		37,934	
Buildings and Grounds Maintenance			13,000		17,000	
Legal Services			-		10,000	
Miscellaneous Special Services			9,430		9,430	
Total			\$88,036		\$96,364	
<b>Total Personnel</b>		75.0	\$5,662,457	75.0	\$5,891,244	
Distribution by Source of Funds						
General Revenue		71.1	4,831,720	71.1	5,058,214	
Federal Funds		3.9	825,737	3.9	833,030	
Restricted Receipts		-	5,000	-	-	
<b>Total: All Funds</b>		75.0	\$5,662,457	75.0	\$5,891,244	

### Department of Elementary and Secondary Education Davies Career and Technical School

		FY 2001		F	Y 2002
	<b>Grade</b>	FTE	Cost	FTE	Cost
Classified					
Building Superintendent	0317A	1.0	47,951	1.0	50,119
Senior Maintenance Technician	0314 A	1.0	30,643	1.0	32,029
Fiscal Clerk	0314 A	2.0	61,017	2.0	63,776
Senior Word Processing Typist	0312 A	2.0	52,059	2.0	54,414
Senior Clerk Stenographer	0310 A	1.0	29,159	1.0	30,478
Telephone Operator	0310 A	1.0	24,944	1.0	26,072
Janitor	0309 A	8.0	197,834	8.0	206,780
Senior Clerk Typist	0309 A	1.0	27,460	1.0	28,702
Laborer	0308 G	1.0	25,911	1.0	27,083
Clerk Typist	0307 A	1.0	22,353	1.0	23,364
Subtotal		19.0	\$519,331	19.0	\$542,817
Non-Classified					
Principal	57.8-93.0	1.0	90,643	1.0	94,742
Assistant Principals	49.8-79.3	2.0	143,988	2.0	150,499
Asst. Admin. Officer/Dir. Buid.	49.8-79.3	1.0	78,611	-	-
Coordinator	32.7-69.1	8.0	275,090	9.0	317,530
School to Work Personnel	27.5-50.5	2.0	62,792	2.0	65,631
Guidance	27.5-50.5	6.0	320,851	6.0	308,439
Teacher	27.5-50.5	82.0	4,442,787	82.5	4,739,984
Grants Financial Assistant	27.5-50.5	1.0	30,450	1.0	31,827
Coordinator of Human Resources	25.7-39.6	1.0	45,763	1.0	47,833
Administrative Secretary		1.0	25,296	1.0	26,440
Teacher Assistant	12.4-17.6	8.5	206,220	8.0	193,399
Social Worker		1.0	48,627	1.0	51,588
Subtotal		114.5	\$5,771,118	114.5	\$6,027,912
Overtime			24,638		25,562
Turnover			(31,860)		(63,300)
<b>Total Salaries</b>		133.5	\$6,283,227	133.5	\$6,532,991
Benefits					
Retirement			553,885		509,530
Medical			973,906		1,014,478

### Department of Elementary and Secondary Education Davies Career and Technical School

		F	Y 2001	FY 2002	
	<b>Grade</b>	FTE	Cost	FTE	Cost
FICA			481,088		518,620
Medical Benefits Salary Disbursements			15,756		15,210
Payroll Accrual			-		30,938
<b>Total Salaries and Benefits</b>		133.5	\$8,307,862	133.5	\$8,621,767
Cost Per FTE Position			62,231		64,583
Temporary and Seasonal	`		255,066		254,977
Statewide Benefit Assessment			204,532		212,343
Payroll Costs		133.5	\$8,767,460	133.5	\$9,089,087
Purchased Services					
Medical Services			4,000		4,000
Educational/Professional/Art Services			30,001		27,959
Buildings and Grounds Maintenance			35,600		35,600
Security Services			1,000		1,000
Legal Services			49,000		49,000
Management/Audit Services			1,000		10,000
Miscellaneous Special Services			190,554		200,054
Total			\$311,155		\$327,613
<b>Total Personnel</b>		133.5	\$9,078,615	133.5	\$9,416,700
Distribution by Source of Funds					
General Revenue		123.8	8,591,100	123.8	8,942,167
Federal Funds		9.7	487,515	9.7	474,533
<b>Total: All Funds</b>		133.5	\$9,078,615	133.5	\$9,416,700

### Department of Elementary and Secondary Education Program Operations

		FY 2001		FY 2002		
	Grade	FTE	Cost	FTE	Cost	
Classified						
Technical Support Information	0328 A	2.0	97,553	2.0	100,349	
Office Manager	0323 A	2.0	71,204	2.0	72,982	
Information Aide	0316 A	9.0	249,421	9.0	283,076	
Information Services Tech.	0316 A	1.0	28,510	1.0	29,482	
Chief Clerk	B16	1.0	32,054	1.0	34,248	
Fiscal Clerk	0314 A	7.0	207,078	7.0	212,394	
Principal Clerk Steno	0313 A	1.0	30,730	1.0	31,184	
Sr. Telephone Operator	B13	1.0	26,978	1.0	28,167	
Offset Pressperson	0312 A	2.0	60,508	2.0	62,260	
Sr. Word Processing Typist	0312 A	12.0	324,973	12.0	339,668	
Clerk Steno	0310 A	5.0	164,898	5.0	171,468	
Sr. Clerk Steno	0310 A	1.0	29,372	1.0	29,788	
Word Processing Typist	0310 A	1.0	27,531	1.0	27,938	
Stores Clerk	0309 A	1.0	29,513	1.0	29,949	
Subtotal		46.0	\$1,380,323	46.0	\$1,452,953	
Non-Classified						
Commissioner	137.5	1.0	143,728	1.0	145,852	
Deputy Assistant Commissioner	65.7-113.0	2.0	210,653	2.0	213,766	
Chief Legal Counsel	65.7-104.3	1.0	101,540	1.0	103,040	
Director	61.1-96.3	10.0	843,667	10.0	869,126	
Legal Counsel	52.7-80.1	2.7	200,656	2.7	203,622	
Special Assistant	48.9-75.8	2.0	145,740	2.0	147,893	
Public Information	48.9-75.8	2.0	151,590	2.0	153,831	
Specialist II	35.8-68.4	3.0	171,104	3.0	173,632	
Specialist III	35.8-68.4	37.0	2,451,872	37.0	2,562,749	
Specialist IV	35.8-68.4	20.0	1,495,987	22.0	1,718,859	
Supervisor I	35.8-68.4	1.0	44,240	1.0	44,894	
Charter School Coordinator	35.8-68.4	1.0	67,954	1.0	68,958	
Executive Staff Assistant	33.8-50.8	1.0	47,120	1.0	47,817	
Staff Assistant	27.1-40.0	4.0	139,775	4.0	141,840	
Personnel Specialist	31.4-46.9	1.0	45,150	1.0	45,807	
Subtotal		88.7	\$6,260,776	90.7	\$6,641,686	
Overtime			3,045		3,000	
Turnover			(334,745)		(398,274)	
					(22,2,2,1)	
<b>Total Salaries</b>		134.7	\$7,309,399	136.7	\$7,699,365	

### Department of Elementary and Secondary Education Program Operations

		I	FY 2001	FY 2002		
	<u>Grade</u>	FTE	Cost	FTE	Cost	
Benefits					<b>(12 (</b> ) 1	
Retirement			654,863		613,691	
Medical			863,346		923,917	
FICA			563,858		599,135	
Medical Benefits Salary Disbursements			3,177		3,204	
Payroll Accrual			-		35,910	
<b>Total Salaries and Benefits</b>		134.7	\$9,394,643	136.7	\$9,875,222	
Cost Per FTE Position			69,745		72,240	
Temporary and Seasonal			335,199		286,005	
Statewide Benefit Assessment			236,943		250,646	
			,		,	
Payroll Costs		134.7	\$9,966,785	136.7	\$10,411,873	
Purchased Services						
Educational/Professional/Art Services			6,879,727		6,285,172	
Legal Services			24,442		22,665	
Management/Audit Services			3,921		3,921	
Special Clerk Services			24,094		24,094	
Miscellaneous Special Services			72,826		48,295	
University/College Services			1,048,907		889,868	
Total			\$8,053,917		\$7,274,015	
<b>Total Personnel</b>		134.7	\$18,020,702	136.7	\$17,685,888	
Distribution by Source of Funds						
General Revenue		82.2	8,819,900	86.1	9,882,345	
Federal Funds		44.0	8,637,182	41.6	7,174,349	
Restricted Receipts		8.5	563,620	9.0	629,194	
Total: All Funds		134.7	\$18,020,702	136.7	\$17,685,888	

### Public Higher Education Board of Governors/Office of Higher Education

		FY 2001		FY 2002		
	<u>Grade</u>	FTE	Cost	FTE	Cost	
Unclassified						
Commissioner	900 F	1.0	143,095	1.0	148,103	
Subtotal		1.0	\$143,095	1.0	\$148,103	
Nonclassified						
Associate Commissioner	20	4.0	404,855	4.0	417,000	
Legal Counsel/Labor Relations	19	1.6	117,388	0.6	120,944	
Director, Internal Audit	16	1.0	78,375	1.0	80,726	
Director of Academic Research & Planning	16	1.0	71,789	1.0	75,322	
Information Technology Coordinator	15	1.0	56,925	1.0	58,633	
Internal Auditor	13	1.0	53,690	1.0	55,301	
Facilities Coordinator	12	1.0	56,100	1.0	57,783	
Budget Specialist II	12	1.0	52,000	1.0	53,560	
Senior Asst to Assoc Commissioner	12	1.0	51,500	1.0	53,045	
Education Specialist II	В	1.0	49,757	1.0	54,431	
Research Assistant	11	0.6	23,396	0.6	24,098	
Administrative Assistant to Commissioner	10	1.0	46,032	1.0	47,405	
Information Technologist	10	1.0	36,415	1.0	37,507	
Accountant	9	1.2	35,310	1.2	36,370	
Executive Assistant	7	3.0	121,051	3.0	120,281	
Personnel Assistant	7	1.0	44,733	1.0	46,062	
Staff Assistant to External Affairs	5	1.0	30,308	1.0	31,217	
Receptionist	4	1.0	17,590	1.0	18,118	
Subtotal		23.4	\$1,347,214	22.4	\$1,387,803	
Turnover			(50,775)		(58,472)	
<b>Total Salaries</b>		24.4	\$1,439,534	23.4	\$1,477,434	
Benefits						
Retirement			135,857		130,318	
Medical			174,134		174,727	
FICA			100,198		103,318	
Medical Benefits Salary Disbursements			2,236		3,381	
Other			4,368		7,666	

### Public Higher Education Board of Governors/Office of Higher Education

		FY 2001		F	Y 2002
	<u>Grade</u>	FTE	Cost	FTE	Cost
Payroll Accrual			-		7,012
<b>Total Salaries and Benefits</b>		24.4	\$1,856,327	23.4	\$1,903,856
Cost Per FTE Position			76,079		81,361
Temporary and Seasonal			19,427		41,215
Statewide Benefit Assessment			45,201		46,794
Payroll Costs		24.4	\$1,920,955	23.4	\$1,991,865
Purchased Services					
Educational/Professional/Art Services			4,200		2,200
Security Services			400		400
Legal Services			50,000		50,000
Management/Audit Services			67,780		67,780
Miscellaneous Special Services			15,000		15,000
Total			\$137,380		\$135,380
<b>Total Personnel</b>		24.4	\$2,058,335	23.4	\$2,127,245
Distribution by Source of Funds					
State Appropriation		23.4	1,974,021	22.4	2,044,130
Federal Funds		1.0	84,314	1.0	83,115
Federal/Sponsored Research - Exempt		(1.0)	-	(1.0)	-
Total: All Funds		23.4	\$2,058,335	22.4	\$2,127,245

### University of Rhode Island Agency Summary

			FY 2000	FY 2001		
	Grade	FTE	Cost	FTE	Cost	
Distribution by Category						
Classified		986.8	28,993,169	984.8	30,188,404	
Nonclassified		1,279.8	77,114,560	1,280.8	81,521,114	
Overtime			2,446,352		2,527,919	
Turnover			(4,269,394)		(6,038,551)	
Cost Allocations to Other Programs		(12.0)	(325,825)	(12.0)	(337,642)	
Cost Allocations from Other Programs		12.0	325,825	12.0	337,642	
<b>Total Salaries</b>		2266.6	\$104,284,687	2,265.6	\$108,198,886	
Benefits						
Retirement			9,373,604		9,004,017	
Medical			16,245,205		16,655,485	
Medical Benefits Salary Disbursement			185,799		181,177	
FICA			8,848,824		8,836,898	
Other			1,241,605		1,335,734	
Holiday Pay			243,598		259,343	
Payroll Accrual			-		607,464	
<b>Total Salaries and Benefits</b>		2,266.6	\$140,423,322	2,265.6	\$145,079,004	
Cost Per FTE Position			61,953		64,034	
Temporary and Seasonal			30,820,047		31,821,214	
Statewide Benefit Assessment			3,619,588		3,754,449	
Payroll Costs		2,266.6	\$174,862,957	2,265.6	\$180,654,667	
Purchased Services						
Medical Services			73,083		76,780	
Architect/Engineering Services			529,813		512,602	
Educational/Professional/Art Services			1,579,774		1,712,287	
Buildings and Grounds Maintenance			1,014,645		1,254,196	
Security Services			236,685		240,283	

### University of Rhode Island Agency Summary

		FY 2000		F	2001	
	<u>Grade</u>	FTE	Cost	FTE	Cost	
Legal Services			265,128		265,458	
Management/Audit Services			194,454		184,454	
Miscellaneous Special Services			179,101		185,627	
Total			\$4,072,683		\$4,431,687	
<b>Total Personnel</b>		2,266.6	\$178,935,640	2,265.6	\$185,086,354	
Distribution by Source of Funds						
General Revenue		663.1	56,042,470	672.0	59,517,707	
Other Funds		1,603.5	122,893,170	1,593.6	125,568,647	
Federal/Sponsored Research-Exempt		(283.9)	-	(283.9)	-	
<b>Total: All Funds</b>		1,982.7	\$178,935,640	1,981.7	185,086,354	

#### Education and General

Education and General		FY 2001		FY 2002		
	Grade	FTE	Cost	FTE	Cost	
Classified						
Technical Support Specialist II	332	2.0	120,660	2.0	125,579	
Supvr. Employee Relations Officer	328	4.0	211,408	4.0	220,026	
Technical Support Specialist I	328	1.0	53,226	1.0	55,396	
Senior Recruitment Specialist	327	0.6	28,119	0.6	29,266	
Asst Supervisor, Computer Operations	326	1.0	46,717	1.0	48,621	
Fiscal Management Officer	326	2.0	90,361	2.0	94,045	
Supervisor Athletic Facilities	326	1.0	48,505	1.0	50,483	
Campus Police Captain, Enforcement	325	1.0	46,725	1.0	48,630	
Coordinator of Library Services	325	1.0	42,206	1.0	43,926	
Principal Computer Operator	324	5.0	203,609	5.0	211,909	
Systems Support Technician	324	1.0	43,652	1.0	45,432	
Campus Police Capitain	323	1.0	42,672	1.0	44,412	
Asst. Administrative Officer	321	2.0	77,330	2.0	80,482	
Supervising Preaudit Clerk	321	1.0	33,126	1.0	34,445	
Electrician Supervisor	320	1.0	35,011	1.0	36,439	
Electronic Digital Technician	320	1.0	35,391	1.0	36,834	
HVAC Shop Supervisr	320	1.0	32,540	1.0	33,867	
Plumber Supervisor	320	1.0	37,054	1.0	38,565	
Technical Staff Asst.	320	3.0	108,884	3.0	113,323	
Assistant Business Management Officer	319	2.0	68,389	2.0	71,177	
Campus Police Lieutenant	319	5.0	176,124	5.0	183,304	
Personnel Aide	319	4.0	145,776	4.0	151,719	
Automotive Service Supervisor	318	1.0	33,479	1.0	34,844	
Building Maint Superintendent	318	1.0	34,575	1.0	35,984	
Building Superintendent	318	1.0	36,874	1.0	38,377	
Carpenter Supervisor	318	1.0	34,575	1.0	35,984	
Fire/Burglar Alarm Technician	318	3.0	93,872	3.0	97,699	
Librarian	318	11.0	366,894	11.0	381,851	
Painter Supervisor	318	1.0	34,575	1.0	35,984	
Senior Teller	318	2.0	70,855	2.0	73,744	
Systems Support Tech I	318	3.6	120,060	3.6	124,954	
Asst. Carpenter Supervisor	317	1.0	35,204	1.0	36,639	
Campus Police Officer	317	10.0	332,329	10.0	345,877	
Fire Safety Inspector	317	1.0	33,738	1.0	35,114	
Grounds Superintendent	317	5.0	170,282	5.0	177,224	
Heating Plant Operator	317	2.0	63,581	2.0	66,173	

Education and General		FY 2001		FY 2002		
	Grade	FTE	Cost	FTE	Cost	
Property Control and Supply Officer	317	4.0	136,287	4.0	141,843	
Chief Clerk	316	2.6	86,184	2.6	89,697	
Electrician	316	5.0	146,655	5.0	152,634	
Laboratory Technician	316	1.0	32,855	1.0	34,194	
Plumber	316	5.0	143,203	5.0	149,041	
Refrigeration Mechanic (Licensed)	316	3.0	81,269	3.0	84,582	
Scientific Research Grant Assistant	316	2.0	66,836	2.0	69,560	
Senior Fireperson	316	4.0	121,979	4.0	126,952	
Data Control Clerk	315	4.0	127,783	4.0	132,993	
Information Aide	315	2.0	61,605	2.0	64,116	
Licensed Steamfitter	315	2.0	51,522	2.0	53,623	
Locksmith	315	1.0	33,138	1.0	34,489	
Principal Janitor	315	3.0	93,700	3.0	97,520	
Storekeeper	315	5.0	156,512	5.0	162,892	
Supervisor Public Properties Officer	315	1.0	34,167	1.0	35,560	
Teller	315	1.8	62,155	1.8	64,689	
Warehouse Supervisor	315	1.0	32,789	1.0	34,126	
Automotive Mechanic	314	4.0	126,562	4.0	131,722	
Carpenter	314	4.0	124,283	4.0	129,350	
Fiscal Clerk	314	27.1	813,111	27.1	846,260	
Heavy Motor Equipment Operator	314	2.0	65,728	2.0	68,408	
Painter	314	6.0	191,002	6.0	198,789	
Senior Maintenance Technician	314	16.5	472,912	16.5	492,192	
Sheet Metal Worker	314	1.0	30,125	1.0	31,353	
Sr. Reconcilation Clerk	314	3.0	78,550	3.0	81,752	
Steamfitter	314	1.0	31,495	1.0	32,779	
Principal Clerk Stenographer	313	24.7	761,825	25.7	821,426	
Senior Gardener	313	3.1	94,771	3.1	98,634	
Compositor	312	1.0	28,688	1.0	29,857	
Library Technician	312	19.1	546,863	19.1	569,157	
Offset Pressperson	312	1.0	31,296	1.0	32,572	
Principal Clerk	312	1.0	31,296	1.0	32,572	
Principal Clerk Typist	312	13.2	423,855	13.2	441,135	
Senior Janitor	312	13.0	355,512	13.0	370,006	
Sr. Word Processing Typist	312	50.3	1,402,611	50.3	1,459,791	
Central Mail Room Clerk	311	6.5	186,737	6.5	194,350	
Groundskeeper	311	18.0	518,566	18.0	539,707	

Education and General		FY 2001		FY	FY 2002		
	Grade	FTE	Cost	FTE	Cost		
Motor Equipment Operator	311	2.0	58,359	2.0	60,739		
Senior Stores Clerk	311	2.0	58,061	2.0	60,428		
Senior Clerk Stenographer	310	18.1	516,099	17.1	537,138		
Word Processing Typist	310	25.1	671,398	24.1	699,959		
Chief of Construction/Maintenance	328	1.0	45,499	1.0	47,353		
Campus Police Captain	323	1.0	40,000	1.0	41,631		
Employee Relations Officer	322	1.0	36,870	1.0	38,373		
Steamfitter Supervisor	320	1.0	33,966	1.0	35,350		
Asst Bus Mgmt Officer	319	1.0	32,862	1.0	34,202		
Campus Patrol Person	315	12.0	340,607	12.0	354,492		
Campus Patrol Person	315	12.0	325,825	12.0	337,642		
Teller	315	1.8	48,552	1.8	50,532		
Fiscal Clerk	314	2.8	78,623	2.8	81,828		
Supervising Word Processing Typist	313	1.0	31,309	1.0	32,585		
Senior Word Processing Typist	312	1.0	27,927	1.0	29,066		
Principal Clerk Typist	312	1.0	27,519	1.0	28,641		
Senior Janitor	312	1.0	23,150	1.0	24,093		
Senior Word Processing Typist	312	6.0	126,214	6.0	131,359		
Treetrimer	311	2.0	45,738	2.0	47,602		
Housekeeper	310	71.5	1,887,988	71.5	1,964,956		
Housekeeper	310	3.0	70,256	3.0	73,120		
Word Processing Typist	310	3.1	48,510	3.1	50,515		
Senior Clerk Typist	309	26.1	728,548	26.1	758,249		
Senior Clerk Typist	309	1.5	35,871	1.5	37,333		
Clerk Dispatcher	308	5.0	107,429	5.0	111,809		
Data Entry Operator	308	4.0	101,003	4.0	105,120		
Laborer	308	4.0	108,428	4.0	112,848		
Clerk Dispatcher	308	1.0	28,497	1.0	29,659		
Data Entry Operator	308	1.0	28,130	1.0	29,277		
Clerk Typist	307	1.0	25,351	1.0	26,384		
Vandriver		1.0	20,000	1.0	20,815		
Subtotal		563.1	\$16,731,394	562.1	\$17,441,749		
Nonclassified - Faculty							
Professor		332.6	26,389,874	332.6	27,986,856		
Instructor		2.0	80,225	2.0	83,584		
Assistant Professor		99.8	5,040,258	99.8	5,336,256		

Education and General		FY 2001		FY 2002		
	Grade	FTE	Cost	FTE	Cost	
Associate Professor		151.8	9,173,179	151.8	9,783,836	
Professor		2.6	143,683	2.6	149,698	
Associate Professor		7.8	250,599	7.8	261,090	
Subtotal		596.6	\$41,077,818	596.6	\$43,601,320	
Nonclassified - Administration						
President		1.0	165,200	1.0	171,541	
Provost & Vice Pres. Academic Affairs		1.0	146,389	1.0	152,008	
Vice President		3.0	375,862	3.0	390,288	
Dean		8.9	1,037,756	8.9	1,077,587	
Dean, Univ Col & Spec Acad Programs	22	1.0	49,234	1.0	50,753	
Vice Provost, Information Tech	22	1.0	124,919	1.0	129,713	
Assnt Vice Pres, Business Services	20	1.0	106,000	1.0	110,069	
Director of Facilities & Operations	20	1.0	99,108	1.0	102,912	
Vice Provost, Academic Programs	20	1.0	99,821	1.0	103,652	
Associate Dean	19	2.0	167,853	2.0	174,296	
Dean, Admin & Students	19	1.0	102,944	1.0	106,895	
Director, Coastal Institute	19	1.0	93,225	1.0	96,803	
Director	19	2.0	187,490	2.0	194,686	
Assistant Provost	18	1.0	80,094	1.0	83,168	
Assistant Vice President	18	1.5	140,357	1.5	145,745	
Assistant Dean	18	7.5	663,015	7.5	688,463	
Assoc Dean, Graduate School	18	0.3	18,857	0.3	19,439	
Assistant Vice President	18	1.0	101,503	1.0	105,399	
Controller	18	1.0	93,225	1.0	96,803	
Director	18	9.0	783,037	9.0	879,498	
Executive Assistant to President and Dir.	18	1.0	92,812	1.0	96,375	
General Counsel	18	1.0	77,260	1.0	80,226	
Assistant Dean, Nursing	17	1.0	68,414	1.0	71,040	
Associate Controller	17	2.0	200,991	2.0	208,706	
Associate Dean, CCE/Academic Division	17	1.0	78,020	1.0	81,014	
Director	17	2.0	144,667	2.0	150,220	
Assistant Controller	16	2.0	151,963	2.0	157,796	
Assistant Dean	16	2.0	137,978	2.0	143,274	
Assistant to Vice Presidence Business	16	0.6	36,606	0.6	38,011	
Assoc Coastal Resources Mgr.	16	1.5	97,871	1.5	100,891	

GradeFTECostFTECostCoord. Med Techn Prog160.323,8070.324,542Dean, Students161.071,4431.074,185Dir. Psych Consult Center160.738,3200.739,502Director164.0286,1094.0297,091Education IV162.4146,8142.4152,449Registrar161.089,1011.092,521Bursar151.065,3301.067,838Director150.538,8440.540,335Manager159.4616,8189.4640,493Utilities Engineer151.057,3241.059,525Assistant Dean145.8533,2605.8366,819Assnot Dir, Development141.060,5951.062,465Assoc. Registrar141.053,7991.055,864Coord Ambulatory Care142.0120,5052.0124,223Director142.0120,5052.0124,223Director141.050,9391.052,894Lead Programmer Analyst141.050,9391.052,894Lead Programmer Consultant141.050,9391.052,894Lead Programmer Consultant141.050,9391.052,894Lead Programmer Consultant141.050,9391	Education and General		FY 2001		FY 2002	
Dean, Students161.0 $71,443$ 1.0 $74,185$ Dir. Psych Consult Center160.7 $38,320$ 0.7 $39,502$ Director164.0 $286,109$ 4.0 $297,091$ Education IV162.4 $146,814$ 2.4 $152,449$ Registrar161.0 $89,101$ 1.0 $92,521$ Bursar151.0 $65,330$ 1.0 $67,838$ Director150.5 $38,844$ 0.5 $40,335$ Manager159.4 $616,818$ 9.4 $640,493$ Utilities Engineer151.0 $57,324$ 1.0 $59,525$ Assistant Dean145.8 $353,260$ 5.8 $366,819$ Associate Director141.0 $60,595$ 1.0 $62,465$ Associate Director147.0 $475,356$ 7.0 $493,601$ Associate Director142.0 $120,505$ 2.0 $124,223$ Director142.0 $120,505$ 2.0 $124,223$ Director141.0 $50,939$ 1.0 $52,894$ Lead Information Technologist141.0 $48,324$ 1.0 $50,179$ Hanger141.0 $45,382$ 1.0 $56,469$ Senior Tech Pogrammer Analyst141.0 $42,3312$ $70$ $439,560$ Res Assoc/Analyst141.0 $43,324$ 1.0 $50,179$ Manager132.0 $113,758$ 2.0 $118,124$ <th></th> <th>Grade</th> <th>FTE</th> <th>Cost</th> <th>FTE</th> <th>Cost</th>		Grade	FTE	Cost	FTE	Cost
Dir. Psych Consult Center160.7 $38,320$ 0.7 $39,502$ Director164.0 $286,109$ 4.0 $297,091$ Education IV162.4 $146,814$ 2.4 $152,449$ Registrar161.0 $89,101$ 1.0 $92,521$ Bursar151.0 $65,330$ 1.0 $67,838$ Director1511.0 $730,096$ 11.0 $758,119$ Executive Director, Alumni Rel/Sec150.5 $38,844$ 0.5 $40,335$ Manager151.0 $57,324$ 1.0 $59,525$ Assistant Dean145.8 $353,260$ 5.8 $366,819$ Assotiat Director147.0 $475,356$ 7.0 $493,601$ Associate Director147.0 $475,356$ 7.0 $493,601$ Associate Director147.0 $475,356$ 7.0 $493,601$ Associate Director142.0 $120,505$ 2.0 $124,223$ Director142.0 $120,505$ 2.0 $124,223$ Director142.0 $50,939$ 1.0 $52,894$ Lead Programmer Consultant141.0 $50,939$ 1.0 $52,894$ Lead Programmer Consultant141.0 $54,332$ $1.0$ $56,469$ Senior Tech Programmer147.1 $417,720$ $7.1$ $433,753$ Nanager143.0 $164,071$ 3.0 $170,368$ Assistant Director13 $2.0$ $113,$	Coord. Med Techn Prog	16	0.3	23,807	0.3	24,542
Director164.0 $286,109$ 4.0 $297,091$ Education IV162.4 $146,814$ 2.4 $152,449$ Registrar161.0 $89,101$ 1.0 $92,521$ Bursar151.0 $65,330$ 1.0 $67,838$ Director1511.0 $730,096$ 11.0 $758,119$ Executive Director, Alumni Rel/Sec150.5 $38,844$ 0.5 $40,335$ Manager159.4 $616,818$ 9.4 $640,493$ Utilities Engineer150.5 $53,8244$ 0.5 $58,525$ Assistant Dean145.8 $353,260$ 5.8 $366,819$ Associate Director149.0 $531,893$ 9.0 $618,714$ Associate Director147.0 $475,356$ 7.0 $493,601$ Associate Director142.0 $120,505$ 2.0 $124,223$ Director142.0 $120,505$ 2.0 $124,223$ Director142.0 $120,505$ 2.6 $176,136$ Education III141.0 $50,939$ 1.0 $52,894$ Lead Programmer Consultant141.0 $53,326$ $6.0$ $371,377$ Lead Programmer Consultant141.0 $54,332$ 1.0 $50,197$ Rea Assoc/Analyst141.0 $54,332$ 1.0 $56,469$ Senior Tech Programmer132.0 $113,758$ 2.0 $118,124$ Compartmer Consultant141.0 $54,3$	Dean, Students	16	1.0	71,443	1.0	74,185
Education IV162.4146,8142.4152,449Registrar161.089,1011.092,521Bursar151.065,3301.067,838Director1511.0730,09611.0758,119Executive Director, Alumni Rel/Sec150.538,8440.540,335Manager159.4616,8189.4640,493Utilities Engineer151.0757,3241.059,252Assistant Dean145.8353,2605.8366,819Assnt Dir, Development141.060,5951.062,465Assistant Director149.0531,8939.0618,714Associate Director147.0475,3567.0493,601Assoc: Registrar141.0537,6991.055,864Coord Ambulatory Care142.0120,5052.0124,223Director142.6169,6252.6176,136Education III141.037,6506.0371,377Lead Programmer Consultant141.048,3241.050,179Manager147.0423,3127.0439,560Res Assoc/Analyst141.048,3241.050,179Manager147.0423,3127.0439,560Res Assoc/Analyst143.0164,0713.0170,368Senior Tech Programmer132.	Dir. Psych Consult Center	16	0.7	38,320	0.7	39,502
Registrar161.089,1011.092,521Bursar151.065,3301.067,838Director1511.0730,09611.0758,119Executive Director, Alumni Rel/Sec150.538,8440.540,335Manager159.4616,8189.4640,493Utilities Engineer151.057,3241.059,525Assistant Dean145.8353,2605.8366,819Assotiat Director149.0531,8939.0618,714Associate Director147.0475,3567.0493,601Associate Director142.0120,5052.0124,223Director142.0120,5052.0124,223Director142.6169,6252.6176,136Education III141.050,9391.052,894Lead Information Technologist141.048,3241.050,179Manager141.048,3241.050,179Manager141.048,3241.050,179Manager143.0164,0713.0170,368Assistant Director136.5323,7696.5402,602Chinear Consultant143.0164,0713.0170,368Assistant Director132.0113,7582.0113,764Coord Hazardous Materials133.050,99	Director	16	4.0	286,109	4.0	297,091
Bursar151.0 $65,330$ 1.0 $67,838$ Director1511.0730,09611.0758,119Executive Director, Alumni Rel/Sec150.538,8440.540,335Manager159.4 $616,818$ 9.4 $640,493$ Utilities Engineer151.0 $57,324$ 1.0 $59,525$ Assistant Dean145.8 $353,260$ 5.8 $366,819$ Assnt Dir, Development141.0 $60,595$ 1.0 $62,465$ Assistant Director149.0 $531,893$ 9.0 $618,714$ Associate Director147.0 $475,356$ 7.0 $493,601$ Assoc. Registrar141.0 $53,799$ 1.0 $55,864$ Coord Ambulatory Care142.0 $120,505$ 2.0 $124,223$ Director142.6 $169,625$ 2.6 $176,136$ Education III141.0 $50,939$ 1.0 $52,894$ Lead Information Technologist141.0 $48,324$ 1.0 $50,179$ Manager147.0 $423,312$ 7.0 $439,560$ Res Assoc/Analyst141.0 $54,832$ 1.0 $56,469$ Senior Tech Programmer133.0 $113,758$ 2.0 $118,124$ Computer Engineer130.0 $113,758$ 2.0 $118,124$ Computer Engineer131.0 $50,998$ 1.0 $52,956$ Coord Harardous Materials132.0 </td <td>Education IV</td> <td>16</td> <td>2.4</td> <td>146,814</td> <td>2.4</td> <td>152,449</td>	Education IV	16	2.4	146,814	2.4	152,449
Director1511.0730,09611.0750,119Executive Director, Alumni Rel/Sec150.538,8440.540,335Manager159.4616,8189.4640,493Utilities Engineer151.057,3241.059,525Assistant Dean145.8353,2605.8366,819Assnt Dir, Development141.060,5951.062,465Assistant Director149.0531,8939.0618,714Associate Director147.0475,3567.0493,601Assoc. Registrar141.053,7991.055,864Coord Ambulatory Care142.0120,5052.0124,223Director142.0120,5052.0124,223Lead Information Technologist141.050,9391.052,894Lead Programmer Analyst146.0357,6506.0371,377Lead Programmer Consultant141.0423,3127.0439,560Res Assoc/Analyst141.054,3821.056,469Senior Tech Programmer132.0113,7582.0118,124Computer Engineer132.0113,7582.0118,124Computer Engineer132.0110,3592.0113,764Coord Hazardous Materials132.088,5122.091,909Director, Multicultural131.050,898<	Registrar	16	1.0	89,101	1.0	92,521
Executive Director, Alumni Rel/Sec150.5 $38,844$ 0.5 $40,335$ Manager159.4 $616,818$ 9.4 $640,493$ Utilities Engineer151.0 $57,324$ 1.0 $59,525$ Assistant Dean145.8 $353,260$ 5.8 $366,819$ Assnt Dir, Development141.0 $60,595$ 1.0 $62,465$ Assistant Director149.0 $531,893$ 9.0 $618,714$ Associate Director147.0 $475,356$ 7.0 $493,601$ Assoc. Registrar141.0 $53,799$ 1.0 $55,864$ Coord Ambulatory Care142.0 $120,505$ 2.0 $124,223$ Director142.6 $169,625$ 2.6 $176,136$ Education III141.0 $50,939$ 1.0 $52,894$ Lead Information Technologist141.0 $432,312$ $70,0439,560$ Res Assoc/Analyst141.0 $432,312$ 7.0 $439,560$ Res Assoc/Analyst141.0 $54,382$ 1.0 $56,469$ Senior Tech Programmer147.1 $417,720$ $7.1$ $433,753$ University Psychologist143.0 $164,071$ $3.0$ $170,368$ Assistant Director13 $2.0$ $113,758$ $2.0$ $113,764$ Computer Engineer13 $1.0$ $50,998$ $1.0$ $52,856$ Coord Hazardous Materials13 $2.0$ $113,754$ $2.0$ $113,764$	Bursar	15	1.0	65,330	1.0	67,838
Manager159.4616,8189.4640,493Utilities Engineer151.057,3241.059,525Assistant Dean145.8353,2605.8366,819Assnt Dir, Development141.060,5951.062,465Assistant Director149.0531,8939.0618,714Associate Director147.0475,3567.0493,601Assoc Registrar141.053,7991.055,864Coord Ambulatory Care142.0120,5052.0124,223Director142.6169,6252.6176,136Education III141.275,0531.277,934Lead Information Technologist141.050,3791.052,894Lead Programmer Analyst146.0357,6506.0371,377Lead Programmer Consultant141.0423,3127.0439,560Res Assoc/Analyst141.054,3821.056,469Senior Tech Programmer147.1417,7207.1433,753University Psychologist143.0164,0713.0170,368Assistant Director132.0113,7582.0118,124Computer Engineer131.050,9981.052,956Coord Hazardous Materials132.088,5122.091,909Director, Multicultural131.050,9981.0 <td>Director</td> <td>15</td> <td>11.0</td> <td>730,096</td> <td>11.0</td> <td>758,119</td>	Director	15	11.0	730,096	11.0	758,119
Utilities Engineer151.057,3241.059,525Assistant Dean145.8353,2605.8366,819Assnt Dir, Development141.060,5951.062,465Assistant Director149.0531,8939.0618,714Associate Director147.0475,3567.0493,601Assoc. Registrar141.0537,991.055,864Coord Ambulatory Care142.0120,5052.0124,223Director142.6169,6252.6176,136Education III141.275,0531.277,934Lead Information Technologist141.050,9391.052,894Lead Programmer Analyst146.0357,6506.0371,377Lead Programmer Consultant141.048,3241.050,179Manager147.0423,3127.0439,560Res Assoc/Analyst141.054,3821.056,669Senior Tech Programmer147.1417,7207.1433,753University Psychologist143.0164,0713.0170,368Assistant Director136.5323,7696.5402,602Clinical Counselor132.0113,7582.0118,124Computer Engineer131.050,9981.052,956Coord Hazardous Materials132.088,5122.0 <td< td=""><td>Executive Director, Alumni Rel/Sec</td><td>15</td><td>0.5</td><td>38,844</td><td>0.5</td><td>40,335</td></td<>	Executive Director, Alumni Rel/Sec	15	0.5	38,844	0.5	40,335
Assistant Dean145.8355,2605.8366,819Assnt Dir, Development141.060,5951.062,465Assistant Director149.0531,8939.0618,714Associate Director147.0475,3567.0493,601Assoc. Registrar141.053,7991.055,864Coord Ambulatory Care142.0120,5052.0124,223Director142.6169,6252.6176,136Education III141.275,0531.277,934Lead Information Technologist141.050,9391.052,894Lead Programmer Analyst146.0357,6506.0371,377Lead Programmer Consultant141.048,3241.050,179Manager147.0423,3127.0439,560Res Assoc/Analyst141.054,3821.056,469Senior Tech Programmer147.1417,7207.1433,753University Psychologist143.0164,0713.0170,368Assistant Director136.5323,7696.5402,602Clinical Counselor132.0113,7582.0118,124Computer Engineer131.050,9981.052,956Coord Hazardous Materials132.088,5122.091,909Director, Multicultural131.039,7661.0 <td>Manager</td> <td>15</td> <td>9.4</td> <td>616,818</td> <td>9.4</td> <td>640,493</td>	Manager	15	9.4	616,818	9.4	640,493
Assnt Dir, Development141.060,5951.062,465Assistant Director149.0531,8939.0618,714Associate Director147.0475,3567.0493,601Assoc. Registrar141.053,7991.055,864Coord Ambulatory Care142.0120,5052.0124,223Director142.6169,6252.6176,136Education III141.275,0531.277,934Lead Information Technologist141.050,9391.052,894Lead Programmer Analyst146.0357,6506.0371,377Lead Programmer Consultant141.048,3241.050,179Manager147.0423,3127.0439,660Res Assoc/Analyst141.054,3821.056,469Senior Tech Programmer147.1417,7207.1433,753University Psychologist143.0164,0713.0170,368Assistant Director136.5323,7696.5402,602Clinical Counselor132.0113,7582.0118,124Computer Engineer131.050,9981.052,956Coord Hazardous Materials132.088,5122.091,909Director, Multicultural131.050,9981.052,845Electrical Materials Engineer131.039,766 </td <td>Utilities Engineer</td> <td>15</td> <td>1.0</td> <td>57,324</td> <td>1.0</td> <td>59,525</td>	Utilities Engineer	15	1.0	57,324	1.0	59,525
Assistant Director149.0 $531,893$ 9.0 $618,714$ Associate Director147.0 $475,356$ 7.0 $493,601$ Assoc. Registrar141.0 $53,799$ 1.0 $55,864$ Coord Ambulatory Care142.0 $120,505$ 2.0 $124,223$ Director142.6 $169,625$ 2.6 $176,136$ Education III141.2 $75,053$ 1.2 $77,934$ Lead Information Technologist141.0 $50,939$ 1.0 $52,894$ Lead Programmer Analyst146.0 $357,650$ 6.0 $371,377$ Lead Programmer Consultant141.0 $48,324$ 1.0 $50,179$ Manager147.0 $423,312$ 7.0 $439,560$ Res Assoc/Analyst141.0 $54,382$ 1.0 $56,469$ Senior Tech Programmer147.1 $417,720$ $7.1$ $433,753$ University Psychologist143.0 $164,071$ $3.0$ $170,368$ Assistant Director13 $6.5$ $323,769$ $6.5$ $402,602$ Clinical Counselor13 $2.0$ $113,758$ $2.0$ $118,124$ Computer Engineer13 $1.0$ $50,998$ $1.0$ $52,956$ Coord Hazardous Materials13 $2.0$ $88,512$ $2.0$ $91,909$ Director, Multicultural13 $1.0$ $50,998$ $1.0$ $52,956$ Manager, Civil Engineering Lab13 $1.0$ $39,766$	Assistant Dean	14	5.8	353,260	5.8	366,819
Associate Director147.0475,3567.0493,601Assoc. Registrar141.053,7991.055,864Coord Ambulatory Care142.0120,5052.0124,223Director142.6169,6252.6176,136Education III141.275,0531.277,934Lead Information Technologist141.050,9391.052,894Lead Programmer Analyst146.0357,6506.0371,377Lead Programmer Consultant141.048,3241.050,179Manager147.0423,3127.0439,560Res Assoc/Analyst141.054,3821.056,469Senior Tech Programmer147.1417,7207.1433,753University Psychologist143.0164,0713.0170,368Assistant Director136.5323,7696.5402,602Clinical Counselor132.0113,7582.0118,124Coord Hazardous Materials132.085,5122.091,909Director, Multicultural131.050,9981.052,956Manager, Civil Engineer131.039,7661.041,292Resident Associate IV133.1161,2763.1167,466University Architect132.0116,1132.0120,570	Assnt Dir, Development	14	1.0	60,595	1.0	62,465
Assoc. Registrar141.053,7991.055,864Coord Ambulatory Care142.0120,5052.0124,223Director142.6169,6252.6176,136Education III141.275,0531.277,934Lead Information Technologist141.050,9391.052,894Lead Programmer Analyst146.0357,6506.0371,377Lead Programmer Consultant141.048,3241.050,179Manager147.0423,3127.0439,560Res Assoc/Analyst141.054,3821.056,469Senior Tech Programmer147.1417,7207.1433,753University Psychologist143.0164,0713.0170,368Assistant Director136.5323,7696.5402,602Clinical Counselor132.0113,7582.0118,124Computer Engineer131.050,9981.052,956Coord Hazardous Materials132.088,5122.091,909Director, Multicultural131.050,9981.052,956Manager, Civil Engineering Lab131.039,7661.041,292Resident Associate IV133.1161,2763.1167,466University Architect132.0116,1132.0120,570	Assistant Director	14	9.0	531,893	9.0	618,714
Coord Ambulatory Care142.0120,5052.0124,223Director142.6169,6252.6176,136Education III141.275,0531.277,934Lead Information Technologist141.050,9391.052,894Lead Programmer Analyst146.0357,6506.0371,377Lead Programmer Consultant141.048,3241.050,179Manager147.0423,3127.0439,560Res Assoc/Analyst141.054,3821.056,469Senior Tech Programmer147.1417,7207.1433,753University Psychologist143.0164,0713.0170,368Assistant Director136.5323,7696.5402,602Clinical Counselor132.0113,7582.0118,124Computer Engineer131.050,9981.052,956Coord Hazardous Materials132.088,5122.091,909Director, Multicultural131.050,9981.052,956Manager, Civil Engineering Lab131.039,7661.041,292Resident Associate IV133.1161,2763.1167,466University Architect132.0116,1132.0120,570	Associate Director	14	7.0	475,356	7.0	493,601
Director142.6169,6252.6176,136Education III141.275,0531.277,934Lead Information Technologist141.050,9391.052,894Lead Programmer Analyst146.0357,6506.0371,377Lead Programmer Consultant141.048,3241.050,179Manager147.0423,3127.0439,560Res Assoc/Analyst141.054,3821.056,469Senior Tech Programmer147.1417,7207.1433,753University Psychologist143.0164,0713.0170,368Assistant Director136.5323,7696.5402,602Clinical Counselor132.0113,7582.0118,124Computer Engineer131.050,9981.052,956Coord Hazardous Materials132.088,5122.091,909Director, Multicultural131.050,9981.052,956Manager, Civil Engineering Lab131.039,7661.041,292Resident Associate IV133.1161,2763.1167,466University Architect132.0116,1132.0120,570	Assoc. Registrar	14	1.0	53,799	1.0	55,864
Education III141.275,0531.277,934Lead Information Technologist141.050,9391.052,894Lead Programmer Analyst146.0357,6506.0371,377Lead Programmer Consultant141.048,3241.050,179Manager147.0423,3127.0439,560Res Assoc/Analyst141.054,3821.056,469Senior Tech Programmer147.1417,7207.1433,753University Psychologist143.0164,0713.0170,368Assistant Director136.5323,7696.5402,602Clinical Counselor132.0113,7582.0118,124Computer Engineer131.050,9981.052,956Coord Hazardous Materials132.088,5122.091,909Director, Multicultural131.050,9981.052,956Manager, Civil Engineering Lab131.039,7661.041,292Resident Associate IV133.1161,2763.1167,466University Architect132.0116,1132.0120,570	Coord Ambulatory Care	14	2.0	120,505	2.0	124,223
Lead Information Technologist141.050,9391.052,894Lead Programmer Analyst146.0357,6506.0371,377Lead Programmer Consultant141.048,3241.050,179Manager147.0423,3127.0439,560Res Assoc/Analyst141.054,3821.056,469Senior Tech Programmer147.1417,7207.1433,753University Psychologist143.0164,0713.0170,368Assistant Director136.5323,7696.5402,602Clinical Counselor132.0113,7582.0118,124Computer Engineer131.050,9981.052,956Coordinator132.088,5122.091,909Director, Multicultural131.050,9981.052,845Electrical Materials Engineer131.039,7661.041,292Resident Associate IV133.1161,2763.1167,466University Architect132.0116,1132.0120,570	Director	14	2.6	169,625	2.6	176,136
Lead Programmer Analyst146.0357,6506.0371,377Lead Programmer Consultant141.048,3241.050,179Manager147.0423,3127.0439,560Res Assoc/Analyst141.054,3821.056,469Senior Tech Programmer147.1417,7207.1433,753University Psychologist143.0164,0713.0170,368Assistant Director136.5323,7696.5402,602Clinical Counselor132.0113,7582.0118,124Computer Engineer131.050,9981.052,956Coord Hazardous Materials132.088,5122.091,909Director, Multicultural131.050,9981.052,956Manager, Civil Engineering Lab131.039,7661.041,292Resident Associate IV133.1161,2763.1167,466University Architect132.0116,1132.0120,570	Education III	14	1.2	75,053	1.2	77,934
Lead Programmer Consultant141.048,3241.050,179Manager147.0423,3127.0439,560Res Assoc/Analyst141.054,3821.056,469Senior Tech Programmer147.1417,7207.1433,753University Psychologist143.0164,0713.0170,368Assistant Director136.5323,7696.5402,602Clinical Counselor132.0113,7582.0118,124Computer Engineer131.050,9981.052,956Coord Hazardous Materials132.0110,3592.0113,764Coordinator132.088,5122.091,909Director, Multicultural131.050,9981.052,956Manager, Civil Engineer131.039,7661.041,292Resident Associate IV133.1161,2763.1167,466University Architect132.0116,1132.0120,570	Lead Information Technologist	14	1.0	50,939	1.0	52,894
Manager147.0423,3127.0439,560Res Assoc/Analyst141.054,3821.056,469Senior Tech Programmer147.1417,7207.1433,753University Psychologist143.0164,0713.0170,368Assistant Director136.5323,7696.5402,602Clinical Counselor132.0113,7582.0118,124Computer Engineer131.050,9981.052,956Coord Hazardous Materials132.0110,3592.0113,764Coordinator132.088,5122.091,909Director, Multicultural131.050,9981.052,956Electrical Materials Engineer131.050,9981.052,956Manager, Civil Engineering Lab131.039,7661.041,292Resident Associate IV133.1161,2763.1167,466University Architect132.0116,1132.0120,570	Lead Programmer Analyst	14	6.0	357,650	6.0	371,377
Res Assoc/Analyst141.054,3821.056,469Senior Tech Programmer147.1417,7207.1433,753University Psychologist143.0164,0713.0170,368Assistant Director136.5323,7696.5402,602Clinical Counselor132.0113,7582.0118,124Computer Engineer131.050,9981.052,956Coord Hazardous Materials132.0110,3592.0113,764Coordinator132.088,5122.091,909Director, Multicultural131.050,9981.052,956Manager, Civil Engineer131.039,7661.041,292Resident Associate IV133.1161,2763.1167,466University Architect132.0116,1132.0120,570	Lead Programmer Consultant	14	1.0	48,324	1.0	50,179
Senior Tech Programmer147.1417,7207.1433,753University Psychologist143.0164,0713.0170,368Assistant Director136.5323,7696.5402,602Clinical Counselor132.0113,7582.0118,124Computer Engineer131.050,9981.052,956Coord Hazardous Materials132.0110,3592.0113,764Coordinator132.088,5122.091,909Director, Multicultural131.050,9981.052,845Electrical Materials Engineer131.050,9981.052,956Manager, Civil Engineering Lab131.039,7661.041,292Resident Associate IV133.1161,2763.1167,466University Architect132.0116,1132.0120,570	Manager	14	7.0	423,312	7.0	439,560
University Psychologist143.0164,0713.0170,368Assistant Director136.5323,7696.5402,602Clinical Counselor132.0113,7582.0118,124Computer Engineer131.050,9981.052,956Coord Hazardous Materials132.0110,3592.0113,764Coordinator132.088,5122.091,909Director, Multicultural131.050,8921.052,845Electrical Materials Engineer131.039,7661.041,292Resident Associate IV133.1161,2763.1167,466University Architect132.0116,1132.0120,570	Res Assoc/Analyst	14	1.0	54,382	1.0	56,469
Assistant Director136.5323,7696.5402,602Clinical Counselor132.0113,7582.0118,124Computer Engineer131.050,9981.052,956Coord Hazardous Materials132.0110,3592.0113,764Coordinator132.088,5122.091,909Director, Multicultural131.050,8921.052,845Electrical Materials Engineer131.050,9981.052,956Manager, Civil Engineering Lab131.039,7661.041,292Resident Associate IV133.1161,2763.1167,466University Architect132.0116,1132.0120,570	Senior Tech Programmer	14	7.1	417,720	7.1	433,753
Clinical Counselor132.0113,7582.0118,124Computer Engineer131.050,9981.052,956Coord Hazardous Materials132.0110,3592.0113,764Coordinator132.088,5122.091,909Director, Multicultural131.050,8921.052,845Electrical Materials Engineer131.050,9981.052,956Manager, Civil Engineering Lab131.039,7661.041,292Resident Associate IV133.1161,2763.1167,466University Architect132.0116,1132.0120,570	University Psychologist	14	3.0	164,071	3.0	170,368
Computer Engineer131.050,9981.052,956Coord Hazardous Materials132.0110,3592.0113,764Coordinator132.088,5122.091,909Director, Multicultural131.050,8921.052,845Electrical Materials Engineer131.050,9981.052,956Manager, Civil Engineering Lab131.039,7661.041,292Resident Associate IV133.1161,2763.1167,466University Architect132.0116,1132.0120,570	Assistant Director	13	6.5	323,769	6.5	402,602
Coord Hazardous Materials132.0110,3592.0113,764Coordinator132.088,5122.091,909Director, Multicultural131.050,8921.052,845Electrical Materials Engineer131.050,9981.052,956Manager, Civil Engineering Lab131.039,7661.041,292Resident Associate IV133.1161,2763.1167,466University Architect132.0116,1132.0120,570	Clinical Counselor	13	2.0	113,758	2.0	118,124
Coordinator132.088,5122.091,909Director, Multicultural131.050,8921.052,845Electrical Materials Engineer131.050,9981.052,956Manager, Civil Engineering Lab131.039,7661.041,292Resident Associate IV133.1161,2763.1167,466University Architect132.0116,1132.0120,570	Computer Engineer	13	1.0	50,998	1.0	52,956
Director, Multicultural131.050,8921.052,845Electrical Materials Engineer131.050,9981.052,956Manager, Civil Engineering Lab131.039,7661.041,292Resident Associate IV133.1161,2763.1167,466University Architect132.0116,1132.0120,570	Coord Hazardous Materials	13	2.0	110,359	2.0	113,764
Electrical Materials Engineer131.050,9981.052,956Manager, Civil Engineering Lab131.039,7661.041,292Resident Associate IV133.1161,2763.1167,466University Architect132.0116,1132.0120,570	Coordinator	13	2.0	88,512	2.0	91,909
Manager, Civil Engineering Lab131.039,7661.041,292Resident Associate IV133.1161,2763.1167,466University Architect132.0116,1132.0120,570	Director, Multicultural	13	1.0	50,892	1.0	52,845
Resident Associate IV133.1161,2763.1167,466University Architect132.0116,1132.0120,570	Electrical Materials Engineer	13	1.0	50,998	1.0	52,956
University Architect 13 2.0 116,113 2.0 120,570	Manager, Civil Engineering Lab	13	1.0	39,766	1.0	41,292
•	Resident Associate IV	13	3.1	161,276	3.1	167,466
Admissions Advisor122.494,6682.497,970	University Architect	13	2.0	116,113	2.0	120,570
	Admissions Advisor	12	2.4	94,668	2.4	97,970

Education and General		FY 2001		FY 2002	
	Grade	FTE	Cost	FTE	Cost
Assistant Bursar	12	1.0	45,742	1.0	47,497
Assistant Director	12	3.4	154,814	3.4	165,991
Assnt Dir, Av/Production	12	1.0	49,560	1.0	51,462
Assistant Director	12	8.9	616,945	8.9	707,031
Athletic Therapist	12	1.0	53,706	1.0	55,767
Cash Management Officer	12	1.0	59,076	1.0	61,344
Coord Med Al Intervention	12	4.6	224,468	4.6	231,394
Coordinator	12	3.0	150,990	3.0	156,786
Data Communications Tech	12	1.0	45,776	1.0	47,533
Director, Ram Assc	12	1.0	47,234	1.0	49,047
Engineer, GSO/Research S	12	1.0	56,390	1.0	58,554
Internal Auditor	12	2.0	100,227	2.0	104,073
Manager	12	5.0	246,888	5.0	256,364
Mar Res Assoc III	12	0.5	21,567	0.5	22,232
Network Technician III	12	1.0	39,633	1.0	41,154
Res Assoc III	12	1.0	42,961	1.0	44,287
Senior Information Technician	12	5.0	235,900	5.0	244,955
Senior Information Technologist	12	1.0	38,262	1.0	39,443
Senior Program Analyst	12	4.0	194,860	4.0	202,339
Senior Program Consultant	12	3.0	148,936	3.0	154,652
Spec Public Info & Comm	12	2.0	82,162	2.0	84,697
Specialist	12	14.4	652,742	14.4	677,796
Assistant Dir, Facilities & Operations/Cu	11	3.0	165,136	3.0	171,474
Assnt Director, Internation Education	11	1.0	45,032	1.0	46,421
Assnt Director, Av Production	11	1.0	44,845	2.0	112,972
Chemical Hygene Officer	11	2.0	83,963	2.0	87,186
Coord, Unic College/Acad Programs	11	1.0	42,961	1.0	44,287
Coordinator	11	6.0	256,598	5.0	266,447
Lab Technician II	11	1.0	50,254	1.0	52,183
Manager	11	4.5	209,607	4.5	217,652
Staff Assistant to President	11	1.0	42,776	1.0	44,418
Superintendent, Alarms	11	1.0	42,381	1.0	44,008
Supervisor, Language Lab	11	1.0	39,538	1.0	41,056
Technician III	11	5.0	225,791	5.0	234,458
Univ Photographer	11	1.0	38,391	1.0	39,576
Academic Advisor	10	2.0	37,961	2.0	39,132
Academic Advisor	10	2.0	73,378	2.0	76,194

Education and General		FY 2001		FY 2002		
	Grade	FTE	Cost	FTE	Cost	
Advisor, Special Programs Talent Dev.	10	1.0	43,940	1.0	45,627	
Assnt Director, Annual Fund	10	1.0	49,596	1.0	117,905	
Assistant Manager	10	2.0	78,430	2.0	81,440	
Captain, Intermediate Res Vessel	10	1.0	36,998	1.0	38,419	
Career Advisor	10	2.0	79,960	2.0	83,029	
Compliance Officer	10	1.0	36,761	1.0	38,172	
Coord. Univ College	10	1.0	42,525	1.0	43,837	
Coordinator	10	8.2	345,104	8.2	358,350	
Editor-in-Chief, University Newspaper	10	1.0	44,702	1.0	46,417	
Editor	10	2.0	73,792	2.0	76,624	
Financial Aid Officer	10	1.0	37,191	1.0	38,339	
Information Technologist	10	1.0	33,120	1.0	34,142	
Information Technologist	10	2.0	73,264	2.0	76,077	
Mar Res Assoc II	10	0.8	36,761	0.8	37,895	
Programmer Analyst	10	1.0	35,420	1.0	36,780	
Writer	10	0.2	16,061	0.2	16,678	
Artist	9	1.6	56,522	1.6	58,691	
Assoc Athletic Therapist	9	1.0	32,969	1.0	33,986	
Captain, Res Vessel	9	1.0	51,278	1.0	53,246	
Coordinator, Music Prep Program	9	0.0	1,036	0.0	1,076	
Manager, Heating Plant Opertions	9	1.0	35,804	1.0	37,179	
Media Supervisor (CCE)	9	1.0	38,833	1.0	40,323	
Resident Associate II	9	0.6	22,135	0.6	22,985	
Spec, Annual Fund/Telemarketing	9	1.0	37,667	1.0	39,113	
Technician II	9	3.0	110,889	3.0	115,145	
Executive Assnt II	8	9.0	313,010	9.0	325,024	
Manager, Costume Shop	8	1.0	24,693	1.0	25,641	
Media Technician	8	1.0	39,912	1.0	41,443	
Teacher	8	2.0	66,935	2.0	69,262	
Asst. Athletics Therapist	7	1.0	28,419	1.0	29,296	
Audio Visual Svs Tech (CCE)	7	1.0	31,637	1.0	32,851	
Coordinator	7	3.8	122,334	3.8	127,030	
Executive Assistant I	7	17.4	576,782	17.4	598,722	
Res Assnt IV	7	1.0	34,175	1.0	35,486	
Resident Associate I	7	2.6	53,701	2.6	55,628	
Spec. Major Donor Research	7	1.0	31,218	1.0	32,181	
Specialist	7	4.0	134,507	4.0	139,670	

Education and General		I	FY 2001	FY 2002		
	Grade	FTE	Cost	FTE	Cost	
Technician I	7	1.0	27,576	1.0	28,635	
Administrative Assistant III	6	2.0	68,059	2.0	70,671	
Administrative Secretary II	4	1.0	30,953	1.0	32,141	
Executive Housekeeper	4	1.0	30,539	1.0	31,711	
Coach	-	7.0	699,734	7.0	724,704	
Assistant Coach	-	5.0	360,359	7.0	607,965	
Distinguished Scholar in Residence	-	1.0	86,595	1.0	89,919	
Executive in Residence	-	1.0	71,515	1.0	73,722	
University Ombuds	-	0.1	8,561	0.1	8,886	
Subtotal		370.9	\$21,443,493	372.9	\$22,890,606	
<b>Total Salaries</b>		1,530.6	\$79,252,705	1,531.6	\$83,933,675	
Overtime			611,223		638,635	
Turnover			(959,451)		(2,823,884)	
Cost Allocations to Other Programs		(12.0)	(325,825)	(12.0)	(337,642)	
<b>Total Salaries</b>		1,518.6	\$78,578,652	1,519.6	\$81,410,784	
Benefits						
Retirement			7,141,400		7,007,747	
Medical			11,669,414		11,786,603	
Medical Benefits Salary Disbursement			128,398		118,898	
FICA			6,438,123		6,667,003	
Other			1,036,815		1,106,530	
Holiday Pay			51,046		53,501	
Payroll Accrual			-		438,623	
<b>Total Salaries and Benefits</b>		1,518.6	\$105,043,848	1,519.6	\$108,589,689	
Cost Per FTE Position			69,172		71,458	
Temporary and Seasonal			18,172,826		19,075,023	
Statewide Benefit Assessment			2,777,135		2,883,476	
Payroll Costs		1,518.6	\$125,993,809	1,519.6	\$130,548,188	

Education and General		FY 2001			FY 2002		
	Grade	FTE	Cost	FTE	Cost		
Purchased Services							
Medical Services			10,000		5,080		
Architect/Engineering Services			279,000		279,000		
Educational/Professional/Art Services			712,345		850,100		
Buildings and Grounds Maintenance			747,348		810,495		
Security Services			236,685		240,283		
Legal Services			257,960		257,960		
Management/Audit Services			184,454		184,454		
Miscellaneous Special Services			64,500		64,910		
Total			\$2,492,292		\$2,692,282		
<b>Total Personnel</b>		1,518.6	\$128,486,101	1,519.6	\$133,240,470		
Distribution by Source of Funds							
General Revenue		663.1	56,042,470	672.0	59,517,707		
Other Funds		855.5	72,443,631	847.6	73,722,763		
<b>Total: All Funds</b>		1,518.6	\$128,486,101	1,519.6	\$133,240,470		

#### Housing and Residential Life

Housing and Residential Life		FY 2001		FY 2002	
	<u>Grade</u>	FTE	Cost	FTE	Cost
Classified					
Sr Bldg Constr Insp	322	1.0	41,265	1.0	43,030
Supv House Services	322	1.0	38,019	1.0	39,645
Plumber Supervisor	320	1.0	35,788	1.0	37,318
Locksmith II	320	1.0	36,308	1.0	37,861
Bldg Maint Supervisor	318	2.0	63,952	2.0	66,686
Painter Supervisor	318	1.0	35,840	1.0	37,373
Fire/Burglar Alarm Technician	318	1.0	32,818	1.0	34,221
Building Superintendent	318	3.0	94,750	3.0	98,802
Property Control & Supply Officer	317	2.0	70,311	2.0	73,318
Chief Clerk	316	1.0	32,864	1.0	34,269
Plumber	316	1.0	28,261	1.0	29,470
Electrician	316	3.0	84,068	3.0	87,682
Licensed Steamfitter	315	2.0	63,002	2.0	65,697
Fiscal Clerk	314	3.0	83,873	3.0	87,460
Glazier	314	1.0	30,133	1.0	31,422
Senior Maintenance Technician	314	4.0	120,970	4.0	126,144
Carpenter	314	3.0	93,178	3.0	97,164
Mason	314	1.0	28,764	1.0	29,994
Painter	314	6.0	179,953	6.0	187,649
Principal Clerk Stenographer	313	2.0	55,971	2.0	58,366
Pincipal Clerk Typist	312	1.0	29,240	1.0	30,490
Principal Clerk	312	1.0	23,153	1.0	24,143
Senior Janitor	312	10.0	279,588	10.0	291,544
Senior Laundry Worker	312	1.0	31,304	1.0	32,643
Semiskilled Labor	310	1.0	28,784	1.0	30,015
Housekeeper	310	44.0	1,172,170	44.0	1,226,207
Subtotal		98.0	\$2,814,327	98.0	\$2,938,613
Nonclassified					
Assistant Vice President, Campus	18	0.2	17,214	0.2	17,816
Director, Orl	10	1.0	78,149	1.0	80,884
Assistant Dire, Student Rel &	13	0.5	24,592	0.5	25,453
Manager, ORL/Fin	13	1.0	49,658	1.0	53,966
Assistant Director HRL	12	5.0	246,503	5.0	263,241
Asst Director to VP, Student Dev.	11	0.4	14,999	0.4	15,420
Asst Dir, ORL/Fam & Gra	10	1.0	38,493	1.0	39,840
,	-		- ,		- ,

#### Housing and Residential Life **FY 2001 FY 2002** F<u>TE</u> Cost Cost <u>Grade</u> FTE Tech Assistant, ORL/Student Conduct 1.0 19,960 1.0 21.692 5 Hall Director 5 10.8 281,421 10.8 301,967 Administrative Assistant II 5 1.0 30,604 1.0 33,259 Subtotal 21.9 \$801,593 21.9 \$853,538 Overtime 427,104 526,608 Turnover (507, 674)(450, 108)Cost Allocations from Other Programs 12.0 325,825 12.0 337,642 **Total Salaries** 131.9 \$3,861,175 131.9 \$4,206,293 **Benefits** Retirement 337,343 307,516 887,561 978,319 Medical 6,500 8,900 Medical Benefits Salary Disbursement **FICA** 356,235 389,135 Other 28,050 48,043 Holiday Pay 79,317 97.135 Payroll Accrual 23,590 **Total Salaries and Benefits** 131.9 \$5,556,181 131.9 \$6,058,931 **Cost Per FTE Position** 42,124 45,936 Temporary and Seasonal 1,690,838 1,746,201 Statewide Benefit Assessment 157,848 163,654 **Payroll Costs** 131.9 \$7,460,230 131.9 \$7,913,423 **Purchased Services** Architect/Engineering Services 103,500 105,570 Educational/Professional/Art Services 29,382 29,382

Housing and Residential Life		FY 2001		FY 2002	
	<b>Grade</b>	FTE	Cost	FTE	Cost
Buildings and Grounds Maintenance			125,227		223,046
Legal Services			5,000		5,000
Miscellaneous Special Services			29,212		29,212
Total			\$292,321		\$392,210
<b>Total Personnel</b>		131.9	\$7,752,551	131.9	\$8,305,633
Distribution by Source of Funds					
Other Funds		131.9	7,752,551	131.9	8,305,633
Total: All Funds		131.9	\$7,752,551	131.9	\$8,305,633

#### **Dining Services**

Dining Services		FY 2001		FY 2002	
	<u>Grade</u>	FTE	Cost	FTE	Cost
Classified					
Food Service Administrator	322	3.8	140,869	3.8	146,893
Bakery Supervisor	318	1.0	32,224	1.0	33,602
Building Maintenance Supervisor	318	1.0	34,583	1.0	36,062
Principal Cook	318	6.0	210,844	6.0	219,860
Senior Baker	315	1.0	30,704	1.0	32,017
Senior Cook	315	2.0	59,442	2.0	61,984
Storekeeper	315	1.0	31,836	1.0	33,197
Fiscal Clerk	314	3.0	91,276	3.0	95,179
Food Service Supervisor	314	3.5	108,885	3.5	113,541
Senior Maint Technician	314	1.0	27,763	1.0	28,950
Senior Food Service Aide	313	2.0	58,121	2.0	60,606
Baker	312	1.0	28,304	1.0	29,514
Cook	312	15.3	407,058	15.3	424,465
Maintenance Technician	310	1.0	26,281	1.0	27,405
Bakery Supervisor	318	1.0	31,600	1.0	32,951
Senior Baker	315	1.0	29,049	1.0	30,291
Warehouse Supervisor	315	1.0	31,250	1.0	32,586
Word Processing Typist	312	1.0	24,894	1.0	25,959
Motor Equipment Operator	311	1.0	23,982	1.0	25,008
Housekeeper	310	12.1	325,345	12.1	339,258
Maintenance Technician	310	1.0	23,525	1.0	24,531
Cook's Helper	309	75.9	1,976,101	75.9	2,060,604
Stores Clerk	309	2.8	72,135	2.8	75,220
Laborer	308	0.7	14,234	0.7	14,843
Senior Clerk	308	1.0	25,703	1.0	26,802
Subtotal		141.1	\$3,866,008	141.1	\$4,031,328
Nonclassified					
Asst. V.P. Student Campus	18	0.2	15,003	0.2	15,528
Administrator, Food Services	17	1.0	86,942	1.0	89,985
Deputy Administrator, Food Services	15	1.0	71,175	1.0	73,666
Assoc. Administrator, Food Services	14	1.0	53,756	1.0	55,637
Asst. Admin. Proc, Prod, & San	13	1.0	47,521	1.0	49,184
Spec, Health Educator	12	0.3	14,468	0.3	14,974
Manager, Restaurant & Concession	12	1.0	57,280	1.0	59,285
Assistant to Vice President, Student Dev.	11	0.3	20,193	0.3	20,900

Dining Services		FY 2001		FY 2002		
0	Grade	FTE	Cost	FTE	Cost	
Manager, Dining	10	3.7	150,044	3.7	155,296	
Coordinator, Dining	8	4.0	147,081	4.0	152,229	
Subtotal		13.5	\$663,463	13.5	\$686,684	
Overtime			227,000		233,000	
Turnover			(1,184,528)		(1,087,640)	
Total Salaries		154.6	\$3,571,943	154.6	\$3,863,372	
Benefits						
Retirement			357,000		288,045	
Medical			990,933		1,103,935	
Medical Benefits Salary Disbursement			10,400		10,400	
FICA			304,000		321,303	
Other			44,534		48,169	
Holiday Pay			50,000		51,000	
Payroll Accrual			-		19,993	
<b>Total Salaries and Benefits</b>		154.6	\$5,328,810	154.6	\$5,706,217	
Cost Per FTE Position			34,468		36,910	
Temporary and Seasonal			775,854		785,621	
Statewide Benefit Assessment			129,054		138,595	
Payroll Costs		154.6	\$6,233,718	154.6	\$6,630,433	
Purchased Services						
Architect/Engineering Services			95,000		75,000	
Buildings and Grounds Maintenance			91,808		148,225	
Total			\$186,808		\$223,225	
<b>Total Personnel</b>		154.6	\$6,420,526	154.6	\$6,853,658	

Dining Services		F	Y 2001	FY 2002	
	<u>Grade</u>	FTE	Cost	FTE	Cost
<b>Distribution by Source of Funds</b> Other Funds		154.6	6,420,526	154.6	6,853,658
<b>Total: All Funds</b>		154.6	\$6,420,526	154.6	\$6,853,658

#### **Health Services**

Health Services		FY 2001		FY 2001 FY 2002			Y 2002
	<b>Grade</b>	FTE	Cost	FTE	Cost		
Classified							
Prin Clinical Lab Scientist	331	1.0	58,125	1.0	60,610		
Clinical Laboratory Scientist	325	2.3	89,370	2.3	93,192		
Registered Nurse	320	12.1	579,688	12.1	604,476		
Medical Records Technician	318	1.0	38,260	1.0	39,896		
Sr X-Ray Technician	318	1.5	39,420	1.5	41,105		
Liscensed Practical Nurse	317	3.0	99,760	3.0	104,026		
Fiscal Clerk	314	2.0	60,637	2.0	63,230		
Prin Clerk Stenographer	313	3.0	80,278	3.0	83,711		
Principal Clerk Typist	312	1.0	31,795	1.0	33,154		
Senior Clerk Stenographer	310	0.8	19,812	0.8	20,660		
Word Processing Typist	310	0.8	18,504	0.8	19,295		
Data Entry Operator	310	1.0	29,956	1.0	31,237		
Housekeeper	310	1.5	33,365	1.5	34,792		
Senior Clerk Typist	309	2.8	69,386	2.8	72,354		
Clerk Typist	307	3.5	92,568	3.5	96,527		
Clerk	307	0.8	21,010	0.8	21,908		
Subtotal		38.1	\$1,361,934	38.1	\$1,420,173		
Nonclassified							
Assistant Vice President, Campus	18	0.0	3,827	0.0	3,961		
Director, Health Services	17	1.0	72,136	1.0	74,661		
Assoc. Dir, Health Services	16	1.0	60,000	1.0	67,275		
Supervisor, Nursing Facilities	16	1.0	75,679	1.0	78,328		
Coordinator, Medical Technician Prog/CL	16	0.7	50,031	0.7	51,782		
Nurse Practitioner	14	1.5	112,144	1.5	116,069		
Family Nurse Practitioner	13	1.0	51,343	1.0	53,140		
Coordinator, Health Services/Pharmacy Ed	13	0.8	44,348	0.8	45,900		
Specialist, Health Educator	12	1.0	25,603	1.0	26,499		
Specialist, Nutrition	11	0.5	24,739	0.5	25,604		
Assistant to Vice President, Student Dev.	11	0.1	5,094	0.1	5,272		
Pharmacist	10	1.0	35,281	1.0	36,516		
Physician	-	3.0	307,798	3.0	318,571		
Director, Medical Services	-	1.0	146,723	1.0	151,858		
Subtotal		13.6	\$1,014,746	13.6	\$1,055,436		

Health Services		FY 2001		FY 2002		
	<u>Grade</u>	FTE	Cost	FTE	Cost	
Overtime			169,149		157,149	
Turnover			(496,167)		(454,918)	
Turnover			(490,107)		(434,910)	
<b>Total Salaries</b>		51.7	\$2,049,662	51.7	\$2,177,840	
Benefits						
Retirement			194,584		164,084	
Medical			337,127		382,462	
Medical Benefits Salary Disbursement			3,770		2,990	
FICA			157,665		163,070	
Other			23,344		24,595	
Holiday Pay			13,389		7,101	
Payroll Accrual			-		9,603	
<b>Total Salaries and Benefits</b>		51.7	\$2,779,541	51.7	\$2,931,745	
Cost Per FTE Position			53,763		56,707	
Temporary and Seasonal			52,568		58,193	
Statewide Benefit Assessment			60,699		65,277	
Payroll Costs		51.7	\$2,892,808	51.7	\$3,055,215	
Purchased Services						
Medical Services			62,000		63,500	
Educational/Professional/Art Services			5,000		5,000	
Buildings and Grounds Maintenance			4,000		6,356	
Miscellaneous Special Services			5,870		7,850	
Total			\$76,870		\$82,706	
<b>Total Personnel</b>		51.7	\$2,969,678	51.7	\$3,137,921	
Distribution by Source of Funds						
Other Funds		51.7	2,969,678	51.7	3,137,921	

Health Services		<b>FY 2001</b>		FY 2002	
	<u>Grade</u>	FTE	Cost	FTE	Cost
<b>Total: All Funds</b>		51.7	\$2,969,678	51.7	\$3,137,921

#### **Book Store**

Book Store		FY 2001		FY 2002		
	Grade	FTE	Cost	FTE	Cost	
Classified						
Graphic Artist Technician	317	1.0	34,480	1.0	35,954	
Storekeeper	315	1.0	30,704	1.0	32,017	
Fiscal Clerk	314	2.0	49,583	2.0	51,704	
Data Entry Operator	310	1.0	27,460	1.0	28,634	
Asst Bus Mgmt Officer	319	1.0	33,084	1.0	34,498	
Fiscal Clerk	314	1.0	30,147	1.0	31,442	
Bookstore Clerk	309	8.4	222,117	8.4	231,611	
Subtotal		15.4	\$427,575	15.4	\$445,860	
Nonclassified						
Asst VP, Campus	18	0.1	6,563	0.1	6,793	
Administrator, Bookstore	15	1.0	63,384	1.0	65,603	
Assnt Adminir, Bookstore	13	1.0	50,957	1.0	52,741	
Assistant to Vice President, Student Dev.	11	0.1	9,118	0.1	9,437	
Manager, Bookstore	7	2.0	62,055	2.0	64,227	
Subtotal		4.2	\$192,077	4.2	\$198,801	
Overtime			54,466		56,797	
Turnover			(59,739)		(69,470)	
<b>Total Salaries</b>		19.6	\$614,379	19.6	\$631,988	
Benefits						
Retirement			42,430		46,178	
Medical			134,438		125,424	
Medical Benefits Salary Disbursement			-		1,300	
FICA			51,168		65,715	
Other			6,949		7,097	
Holiday Pay			6,809		7,100	
Payroll Accrual			-		3,627	
<b>Total Salaries and Benefits</b>		19.6	\$856,173	19.6	\$888,429	
Cost Per FTE Position			43,638		45,282	

Book Store	FY 2001		FY 2002		
	Grade	FTE	Cost	FTE	Cost
Temporary and Seasonal			192,164		219,934
Statewide Benefit Assessment			23,615		24,967
Payroll Costs		19.6	\$1,071,952	19.6	\$1,133,330
Purchased Services					
Management/Audit Services			10,000		-
Miscellaneous Special Services			15,000		10,000
Total			\$25,000		\$10,000
<b>Total Personnel</b>		19.6	\$1,096,952	19.6	\$1,143,330
<b>Distribution by Source of Funds</b> Other Funds		19.6	1,096,952	19.6	1,143,330
Total: All Funds		19.6	\$1,096,952	19.6	\$1,143,330

#### **Memorial Union**

Memorial Union		FY 2001		FY 2002		
	<b>Grade</b>	FTE	Cost	FTE	Cost	
Classified						
Maintenance Superintendant	322	1.0	40,554	1.0	42,288	
Assistant Administrative Officer	321	1.0	38,208	1.0	39,842	
Assistant Business Management Officer	319	2.0	72,511	2.0	75,338	
Building Superintendent	318	1.0	36,920	1.0	38,499	
Information Aide	315	2.0	63,374	2.0	66,084	
Data Control Clerk	315	1.0	30,704	1.0	32,017	
Fiscal Clerk	314	4.0	129,623	4.0	135,166	
Senior Maintenance Technician	314	3.0	95,980	3.0	100,084	
Compositor	312	1.0	24,281	1.0	25,319	
Senior Janitor	312	1.0	32,605	1.0	33,999	
Housekeper	310	9.0	251,970	9.0	262,745	
Senior Clerk Typist	309	1.0	28,824	1.0	30,057	
Clerk	307	2.1	54,687	2.1	57,026	
Subtotal		29.1	\$900,241	29.1	\$938,464	
Nonclassified						
Assistant Vice President, Campus	18	0.0	3,750	0.0	3,881	
Director Memorial Union & Student	16	1.0	62,524	1.0	64,712	
Assistant Director	13	3.0	149,201	3.0	154,423	
Assistant Director, Memorial Union	12	1.0	56,345	1.0	58,317	
Coordinator	11	3.0	115,206	3.0	119,238	
Assistant to Vice President, Student Dev.	11	0.1	4,558	0.1	4,718	
Manager, Memorial Union/Night	8	1.0	35,971	1.0	37,230	
Subtotal		9.1	\$427,555	9.1	\$442,519	
Overtime			64,260		66,472	
Turnover			(130,280)		(99,352)	
<b>Total Salaries</b>		38.2	\$1,261,776	38.2	\$1,348,103	

Memorial Union		F	Y 2001	FY 2002		
	<u>Grade</u>	FTE	Cost	FTE	Cost	
Benefits						
Retirement			107,847		102,653	
Medical			252,967		279,067	
FICA			98,757		105,091	
Medical Benefits Salary Disbursement			2,600		2,600	
Other			14,939		15,544	
Holiday Pay			4,489		4,648	
Payroll Accrual			-,+07		6,025	
<b>Total Salaries and Benefits</b>		38.2	\$1,743,375	38.2	\$1,863,731	
Cost Per FTE Position			45,638		48,789	
Temporary and Seasonal			41,985		46,488	
Statewide Benefit Assessment			38,100		40,902	
Payroll Costs		38.2	\$1,823,460	38.2	\$1,951,121	
Purchased Services						
Educational/Professional/Art Services			1,000		1,000	
Buildings and Grounds Maintenance			23,148		39,091	
Miscellaneous Special Services			1,500		1,500	
Total			\$25,648		\$41,591	
<b>Total Personnel</b>		38.2	\$1,849,108	38.2	\$1,992,712	
Distribution by Source of Funds						
Other Funds		38.2	1,849,108	38.2	1,992,712	
Total: All Funds		38.2	\$1,849,108	38.2	\$1,992,712	

#### W. Alton Jones

W. Alton Jones		FY 2001		FY 2002	
	Grade	FTE	Cost	FTE	Cost
Classified					
Registered Nurse	320	1.0	55,709	1.0	58,091
Principal Cook	318	1.0	29,149	1.0	30,396
Principal Janitor	315	1.0	29,308	1.0	30,561
Senior Cook	315	1.0	34,071	1.0	35,528
Fiscal Clerk	314	1.0	32,709	1.0	34,108
Senior Maintenance Technician	314	1.0	30,133	1.0	31,421
Principal Clerk Stenographer	313	1.0	30,651	-	-
Cook	312	2.4	75,128	2.4	78,256
Senior Word Processing Typist	312	2.0	56,789	2.0	59,218
Housekeeper	310	3.6	109,080	3.6	113,625
Semi Skilled Laborer	310	2.7	85,396	2.7	88,953
Cook's Helper	309	5.3	172,052	5.3	179,218
Janitor	309	0.4	15,743	0.4	16,398
Food Service Aid	308	1.1	25,248	1.1	26,298
Subtotal		24.5	\$781,166	23.5	\$782,071
Nonclassified					
Director, WAJC	15	1.0	69,335		
Manager	13	2.0	98,787	2.0	102,245
Coordinator, Sales	12	2.6	96,785	2.0 2.6	102,243
Supervisor, WAJ/Env Educ Ctr	9	2.0 1.0	40,743	2.0 1.0	42,169
Coordinator, Conf/WAJ (Wpcc)	8	2.0	71,036	2.0	73,522
Manager, WAJ/Nights & Weekends	8	2.0 1.0	32,724	2.0 1.0	33,869
Supervisor, Summer Camp Program	8	1.0	28,000	1.0	28,980
	0				
Subtotal		10.6	\$437,410	9.6	\$380,957
Overtime			267,000		277,098
Turnover			(390,897)		(357,663)
<b>Total Salaries</b>		35.1	\$1,094,679	33.1	\$1,082,463
Benefits					
Retirement			94,480		87,239
Medical			229,126		233,171
Medical Benefits Salary Disbursement			1,300		1,456
FICA			108,401		96,931

W. Alton Jones		F	Y 2001	FY 2002		
	<b>Grade</b>	FTE	Cost	FTE	Cost	
Other Benefits			13,557		13,086	
Holiday Pay Payroll Accrual			15,204		15,854 5,279	
Total Salaries and Benefits		35.1	\$1,556,747	33.1	\$1,535,479	
Cost Per FTE Position			44,352		46,389	
Temporary and Seasonal			296,863		317,234	
Statewide Benefit Assessment			30,806		30,588	
Payroll Costs		35.1	\$1,884,416	33.1	\$1,883,301	
Purchased Services						
Educational/Professional/Art Services			14,000		14,000	
Buildings and Grounds Maintenance			15,800		19,500	
Miscellaneous Special Services			60,000		70,000	
Total			\$89,800		\$103,500	
<b>Total Personnel</b>		35.1	\$1,974,216	33.1	\$1,986,801	
Distribution by Source of Funds						
Other Funds		35.1	1,974,216	33.1	1,986,801	
Total: All Funds		35.1	\$1,974,216	33.1	\$1,986,801	

#### **Sponsored Contract Research**

Sponsored Contract Research		FY 2001		FY 2001 FY 2	
	Grade	FTE	Cost	FTE	Cost
Classified					
Medical Technologist	324	1.0	41,711	1.0	43,285
Sr. Word Processing Typist	312	7.0	179,085	7.0	185,841
Principal Clerk	312	1.0	31,984	1.0	33,191
Business Management Officer	326	1.1	50,828	1.1	52,746
Supervising Pre Audit Clerk	321	1.0	32,498	1.0	33,724
Technical Staff Assistant	320	0.8	27,745	0.8	28,791
Property Control & Supply Officer	317	4.0	129,962	4.0	134,865
Chief Clerk	316	2.4	78,113	2.4	81,059
Scientific Research Grant Asst	316	8.6	255,317	8.6	264,949
Fiscal Clerk	314	18.0	503,563	18.0	522,560
Senior Maintenance Technician	314	0.5	15,500	0.5	16,085
Principal Clerk Stenographer	313	2.8	56,435	2.8	58,565
Senior Gardener	313	1.0	1,541	1.0	1,599
Principal Clerk Typist	312	2.0	60,000	2.0	62,264
Senior Word Processing Typist	312	14.2	377,856	14.2	392,112
Central Mail Room Clerk	311	0.5	13,583	0.5	14,095
Data Entry Operator	310	1.0	23,708	1.0	24,602
Senior Clerk Stenographer	310	0.7	8,987	0.7	9,326
Word Processing Typist	310	4.6	101,205	4.6	105,023
Housekeeper	310	1.0	24,980	1.0	25,922
Word Processing Typist	310	0.7	15,618	0.7	16,207
Senior Clerk Typist	309	3.6	80,305	3.6	83,335
Subtotal		77.5	\$2,110,524	77.5	\$2,190,146
Nonclassified - Faculty					
Assistant Professor		23.4	1,411,584	23.4	1,462,345
Instructor		1.0	44,195	1.0	45,559
Associate Professor		5.0	378,450	5.0	394,293
Professor		5.8	403,991	5.8	420,685
Subtotal		35.2	\$2,238,220	35.2	\$2,322,882
Nonclassified - Administration					
Vice Provost, Grad Student, Research	22	1.0	120,000	1.0	123,703
Master	20	2.0	149,114	2.0	153,715
Chief Engr, RV Endeavor	19	1.0	72,222	1.0	74,450
Senior Marine Research Scientist	18	1.0	82,266	1.0	84,804

#### Sponsored Contract Research

Sponsored Contract Research		FY 2001		FY 2002	
-	Grade	FTE	Cost	FTE	Cost
Assoc Dir, CPRC	17	0.5	31,368	0.5	32,336
Executive Secretary, Uno	17	1.0	85,534	1.0	88,173
Principal Marine Res Eng	17	1.0	75,086	1.0	77,403
Assistant Controller	16	1.0	88,558	1.0	91,290
Associate Coastal Resources	16	3.5	150,150	3.5	154,783
Associate Marine Research Scientist	16	5.3	331,965	5.3	342,208
Director, Compliance	16	0.8	48,113	0.8	49,598
Dir, Ind Res & Tech Tran	16	0.8	69,278	0.8	71,416
Dir, Research Dev.	16	1.0	57,132	1.0	58,895
Educ IV	16	3.2	168,522	3.2	173,722
Dir State Crime Laboratory	16	1.0	71,356	1.0	73,558
Assnt Dir, REM SNSG Ocean	15	1.0	62,363	1.0	64,287
Marine Superintendant	15	1.0	74,800	1.0	77,108
Mgr. Mar Enterprise Dev	15	1.0	61,465	1.0	63,361
Assistant Director, Crc/Internet	14	0.6	35,446	0.6	36,540
Assistant Dean, GSO/Admin	14	0.8	61,360	0.8	61,360
Asst Dir, CPRC	14	0.4	21,882	0.4	22,557
Asst Marine Res. Scientist	14	1.2	38,733	1.2	39,928
Dir, Grant & Contract Ac	14	1.0	69,035	1.0	71,165
Dir Sponsored Projects	14	1.0	72,483	1.0	74,719
Educ III	14	3.2	213,425	3.2	220,010
Marine Res Assoc IV	14	2.8	153,615	2.8	158,355
Mgr, NBC (Omp) Mar & Env.	14	1.0	63,883	1.0	65,854
Port Engineer	14	1.0	57,833	1.0	59,617
Assistant Director, Sea Grant Col	13	1.0	57,988	1.0	59,777
Assistant, Marine Scientist	13	11.8	549,786	11.8	566,750
Manager, CPRC	13	1.0	40,915	1.0	42,177
Manager, NBC Computer	13	0.9	52,297	0.9	53,911
Marine Resident Specialist V	13	6.2	340,176	6.2	350,672
Mgr. Research Purchasing	13	1.0	51,741	1.0	53,337
Resident Associate IV	13	12.1	497,883	12.1	513,245
Ships Technician IV	13	1.5	76,301	1.5	78,656
Assnt Director, CPRC	12	1.0	52,116	1.0	53,724
Assistant Executive Secretary	12	1.0	43,188	1.0	44,521
Coordinator	12	3.0	129,340	3.0	133,331
Marine Research Associate III	12	3.5	156,373	3.5	161,198
Manager, Accting	12	1.0	47,333	1.0	48,793

# Public Higher Education University of Rhode Island

#### Sponsored Contract Research

Sponsored Contract Research		FY	2001	FY 2002		
-	Grade	FTE	Cost	FTE	Cost	
Senior Program Analyst	12	1.0	46,770	1.0	48,213	
Spec II	12	2.0	92,707	2.0	95,567	
Spec, Cre/Public Info	12	0.9	46,904	0.9	48,351	
Sr. Programmer/Analyst	12	0.8	37,517	0.8	38,674	
Coord, NBC/Phys OCN/RMOT	11	0.3	36,140	0.3	37,255	
Marine Research Specialist IV	11	4.6	216,177	4.6	222,847	
Manager, Coop Ext/Business	11	0.5	26,117	0.5	26,923	
Research Associate III	11	12.1	486,991	12.1	502,017	
Criminalist II	11	2.0	87,609	2.0	90,312	
Specialist, Education & Social Policy	10	3.0	136,902	3.0	141,126	
Mar Res Assoc I	10	1.0	23,594	1.0	24,322	
Criminalist I	10	1.0	38,007	1.0	39,180	
Artist	10	0.4	12,833	0.4	13,229	
Assistant University Purchasing Agent	10	2.0	76,013	2.0	78,358	
Captain, Intermed.	10	0.8	27,794	0.8	28,651	
Coordinator, Excess/Surplus	10	1.0	41,807	1.0	43,097	
Coord, Sea Grant Deposit	10	0.7	44,050	0.7	45,409	
Marine Research Associate I	10	4.0	122,791	4.0	126,580	
Marine Research Associate II	10	1.6	61,837	1.6	63,745	
Programmer Analyst	10	0.8	31,012	0.8	31,969	
Research Associate/Data Analyst I	10	1.0	59,078	1.0	60,901	
Spec I, Urban Field Center	10	1.0	38,525	1.0	39,714	
Writer	10	1.2	44,931	1.2	46,317	
Assistant Director, Cre/Internat	9	0.4	35,446	0.4	36,540	
Lab Supervisor II	9	1.0	40,567	1.0	41,819	
Marine Research Associate II	9	8.7	315,141	8.7	324,865	
Research Associate II	9	6.7	234,391	6.7	241,623	
Reaserch Associate I	9	1.0	34,013	1.0	35,062	
Specialist II, Grants and Contracts	9	1.0	43,240	1.0	44,574	
Technician II	9	1.0	31,801	1.0	32,782	
Res Assoc II	9	3.0	102,454	3.0	105,615	
Mate	8	2.0	63,083	2.0	65,029	
Specialist, Grants and Contracts	8	1.0	33,834	1.0	34,878	
Third Assistant Engineer	8	3.0	135,903	3.0	140,096	
Coord, Education (GEMS-NET)	7	1.0	28,419	1.0	29,296	
Marine Research Specialist II	7	5.7	172,196	5.7	177,509	
Marine Research Specialist II	7	1.4	56,546	1.4	58,290	

### Public Higher Education University of Rhode Island

Sponsored Contract Research		FY 2001		FY 2001 FY 2002		
-	Grade	FTE	Cost	FTE	Cost	
Research Assistant IV	7	3.0	90,143	3.0	92,924	
Research Associate I	7	7.0	193,810	7.0	199,790	
Steward/Cook	7	1.0	25,774	1.0	26,569	
Coordinator	7	2.0	61,776	2.0	63,682	
Bosun/Rv Endeaver	6	1.0	40,172	1.0	41,412	
A/B Seaman, RV Endeavor	5	5.0	107,211	5.0	110,519	
Marine Research Specialist I	5	4.0	114,389	4.0	117,918	
Research Assistant III	5	3.0	61,089	3.0	62,974	
Res Assnt II	3	3.0	86,282	3.0	88,944	
Cook/Messman	3	2.0	45,415	2.0	46,816	
Marine Research Assistant II	3	2.0	40,982	2.0	42,246	
Res Assnt II	3	1.5	24,300	1.5	25,050	
Animal Technician	2	1.0	22,150	1.0	22,833	
Wiper/Ordinary Seaman	2	1.0	19,000	1.0	19,586	
Research Assistant I	1	1.0	21,244	1.0	21,899	
Marine Research Assistant I	1	1.0	18,884	1.0	19,467	
Subtotal		204.2	8,818,185	204.2	9,088,371	
Overtime			626,150		572,160	
Turnover			(540,658)		(695,516)	
<b>Total Salaries</b>		316.9	13,252,421	316.9	13,478,043	
Benefits						
Retirement			1,098,520		1,000,555	
Medical			1,743,639		1,766,504	
Medical Benefits Salary Disbursement			32,831		34,633	
FICA			1,334,475		1,028,650	
Other			73,417		72,670	
Holiday Pay			23,344		23,004	
Payroll Accrual			-		100,724	
<b>Total Salaries and Benefits</b>		316.9	\$17,558,647	316.9	\$17,504,783	
Cost Per FTE Position			55,408		55,238	

### Public Higher Education University of Rhode Island

Sponsored Contract Research		F	Y 2001	FY 2002		
-	Grade	FTE	Cost	FTE	Cost	
Temporary and Seasonal Unemployment Compensation			9,541,586 -		9,627,883	
Statewide Benefit Assessment			402,331		406,990	
Payroll Costs		316.9	\$27,502,564	316.9	\$27,539,656	
Purchased Services						
Medical Services			1,083		8,200	
Architect/Engineering Services			52,313		53,032	
Educational/Professional/Art Services			818,047		812,805	
Building & Grounds Maintenance			7,314		7,483	
Legal Services			2,168		2,498	
Miscellaneous Special Services			3,019		2,155	
Total			\$883,944		\$886,173	
<b>Total Personnel</b>		316.9	\$28,386,508	316.9	\$28,425,829	
Distribution by Source of Funds						
Other Funds		316.9	28,386,508	316.9	28,425,829	
Total: All Funds		316.9	\$28,386,508	316.9	\$28,425,829	

# **Rhode Island College Agency Summary**

		FY 2000	FY 2001			
	FTE	Cost	FTE	Cost		
Distribution by Category						
Classified	296.5	9,040,427	297.5	9,716,246		
Nonclassified	538.8	28,926,380	538.3	30,143,577		
Overtime		911,535		944,066		
Turnover		(739,044)		(1,290,756)		
Cost Allocations to Other Programs	(9.0)	(277,000)	(10.0)	(329,500)		
Cost Allocations from Other Programs	9.0	277,000	10.0	329,500		
<b>Total Salaries</b>	835.3	\$38,139,298	835.8	\$39,513,133		
Benefits						
Retirement		3,391,700		3,261,139		
Medical		5,672,874	6,255,638			
Medical Benefits Salary Disbursement		93,288	93,678			
FICA		3,345,231	3,680,873			
Other		145,379	153,210			
Holiday Pay		64,450		63,700		
Payroll Accrual		-		219,396		
<b>Total Salaries and Benefits</b>	835.3	\$50,852,220	835.8	\$53,240,767		
Cost Per FTE Position		60,883		63,704		
Temporary and Seasonal		8,500,456		9,457,070		
Statewide Benefit Assessment		1,429,744		1,506,671		
Payroll Costs	835.3	\$60,782,420	835.8	\$64,204,508		
Purchased Services						
Medical Services		6,000		6,000		
Architect/Engineering Services		6,000		6,000		
Educational/Professional/Art Services		435,000		460,000		
Buildings and Grounds Maintenance		193,000		233,500		
Security Services		13,200		13,200		
Legal Services		10,000		10,000		

# **Rhode Island College Agency Summary**

	FY 2000		F	Y 2001
	FTE	Cost	FTE	Cost
Management/Audit Services		50,000		50,000
Miscellaneous Special Services		1,701,000		2,746,638
Total		\$2,414,200		\$3,525,338
<b>Total Personnel</b>	835.3	\$63,196,620	835.8	\$67,729,846
Distribution by Source of Funds				
General Revenue	431.0	33,327,059	440.3	36,144,378
Other Funds	404.3	29,869,561	395.5	31,585,468
Federal/Sponsored Research - Exempt	(20.0)	-	(18.5)	-
<b>Total: All Funds</b>	815.3	\$63,196,620	817.3	\$67,729,846

#### **Education and General**

Education and General		FY 2001		FY 2002		
	<u>Grade</u>	FTE	Cost	FTE	Cost	
Classified						
Supervising Registered Nurse	0924A	1.0	64,880	1.0	66,730	
Registered Nurse	0920A	2.0	112,296	2.0	116,739	
Technical Support Specialist I	0328A	1.0	49,969	1.0	51,451	
Pr. Info & Public Relations Spec.	0326A	1.0	46,653	1.0	48,053	
Chief Power Plant Operator	0325A	1.0	47,842	1.0	49,218	
Campus Police Captain	0323A	1.0	42,139	1.0	43,368	
Assistant Administrative Officer	0321A	1.0	37,998	1.0	41,502	
Eligibility Technician	0321A	1.0	38,564	1.0	82,269	
Supervising Pre-Audit Clerk	0321A	1.0	36,275	1.0	37,363	
Electrician Supervisor	0320G	1.0	32,697	1.0	33,649	
Plumber Supervisor	0320G	1.0	35,514	1.0	36,580	
Accountant	0320A	1.0	37,898	1.0	39,000	
HVAC Shop Supervisor	0320A	1.0	32,289	1.0	34,545	
Asst Business Management Officer	0319A	2.0	73,346	2.0	77,644	
Campus Police Lieutenant	0319A	4.0	134,196	5.0	173,734	
Personnel Aide	0319A	2.0	74,883	2.0	77,090	
Building Maintenance Supervisor	0318G	2.0	71,129	2.0	73,210	
Carpenter Supervisor	0318G	-	-	1.0	30,089	
Painter Supervisor	0318G	1.0	35,060	1.0	36,857	
Power Plant Operator	0318A	4.0	133,528	4.0	138,225	
Senior Electronic Computer Operator	0318A	3.0	98,272	3.0	101,176	
Senior Teller	0318A	1.0	36,408	1.0	37,490	
Campus Police Officer	0317A	15.0	482,540	15.0	520,012	
Grounds Superintendent	0317A	1.0	35,450	1.0	36,499	
Electrician	0316G	2.0	57,505	2.0	59,231	
Plumber	0316G	1.0	29,454	1.0	30,338	
Supervising Offset Pressperson	0316A	1.0	33,328	1.0	35,058	
Data Control Clerk	0315A	2.0	66,142	2.0	68,116	
Electronic Computer Operator	0315A	1.0	29,090	1.0	29,963	
Equal Opportunity Resource Aide	0315A	0.5	21,759	0.5	22,411	
Principal Janitor	0315A	5.0	168,524	5.0	174,052	
Secretary	0315A	1.0	33,660	1.0	34,657	
Teller	0315A	2.0	66,142	2.0	68,116	
Warehouse Supervisor	0315A	1.0	33,845	1.0	34,842	
Carpenter	0314G	1.0	27,189	-	-	
Heavy Motor Equipment Operator	0314G	1.0	31,947	1.0	33,607	

#### **Education and General**

Education and General		FY 2001		FY 2001 FY 2002		
	Grade	FTE	Cost	FTE	Cost	
Painter	0314G	2.0	65,254	2.0	68,462	
Senior Maintenance Technician	0314G	5.0	148,179	5.0	152,633	
Fiscal Clerk	0314A	4.0	122,495	4.0	126,149	
Principal Pre-Audit Clerk	0314A	4.0	123,828	4.0	130,324	
Senior Reconciliation Clerk	0314A	3.0	89,064	3.0	91,722	
Labor Supervisor	0313G	1.0	31,931	1.0	32,888	
Mechanical Parts Storekeeper	0313A	0.5	14,886	0.5	15,591	
Principal Clerk-Stenographer	0313A	2.0	63,929	2.0	65,835	
Senior Telephone Operator	0313A	2.0	63,722	2.0	67,059	
Supervising Word Processing Typist	0313A	9.5	294,185	9.5	303,674	
Library Technician	0312A	3.0	90,526	3.0	94,584	
Offset Pressperson	0312 A	1.0	29,777	1.0	30,671	
Principal Clerk-Typist	0312A	1.0	31,036	1.0	31,949	
Senior Word Processing Typist	0312A	38.5	1,134,865	40.5	1,326,591	
Central Mail Room Clerk	0311G	5.0	150,099	5.0	154,768	
Motor Equipment Operator	0311G	1.0	30,560	1.0	31,478	
Gardener	0310G	6.0	177,009	6.0	232,396	
Semi-skilled Laborer	0310G	6.0	178,256	6.0	183,564	
Copying Machine Operator	0310A	1.0	29,734	1.0	30,625	
Data Entry Operator (Direct Entry)	0310A	4.0	116,062	4.0	119,516	
Housekeeper - RIC	0310A	51.0	1,459,708	51.0	1,622,212	
Senior Clerk-Stenographer	0310A	5.0	147,466	4.0	121,879	
Word Processing Typist	0310A	11.0	294,358	10.0	282,111	
Senior Clerk-Typist	0309A	2.5	76,001	2.5	78,254	
Domestic Housekeeper	0307A	0.5	17,680	0.5	18,210	
Subtotal		237.0	\$7,369,021	238.0	\$7,986,029	
Nonclassified - Faculty						
Professor		138.5	8,612,503	144.7	9,296,585	
Associate Professor		91.5	4,938,848	97.5	5,403,603	
Assistant Professor		116.0	5,369,073	105.0	5,014,198	
Instructor		4.0	145,805	2.0	82,005	
Subtotal		350.0	\$19,066,229	349.2	\$19,796,391	
Nonclassified - Administration						
President		1.0	147,177	1.0	151,592	
Vice President for Academic Affairs		1.0	113,850	1.0	117,163	

Education and General		FY 2001		FY 2002		
	<b>Grade</b>	FTE	Cost	FTE	Cost	
Vice Pres. for Administration & Finance		1.0	117,473	1.0	121,540	
Vice Pres. Stdnt Affairs		1.0	104,276	1.0	107,120	
Vice Pres. For Development		-	-	1.0	102,743	
Asst. Vice President for Academic Affairs	020A	1.0	101,068	1.0	104,100	
Dean of Faculty of Arts & Sciences	020A	1.0	95,427	1.0	99,086	
Dean/Feinstein School of Education	020A	1.0	99,619	1.0	99,138	
Director of Student Health Services	019A	1.0	86,526	1.0	86,108	
Associate Dean	018A	2.0	172,871	2.0	179,438	
Assistant VP for Administration	018A	1.0	90,910	1.0	95,003	
Assistant VP for Finance & Controller	018A	1.0	108,727	1.0	112,734	
Dean of School of Social Work	018A	1.0	105,652	1.0	108,834	
Director Network/User Services	018A	1.0	76,073	1.0	78,280	
Director Center for Mgmt & Technology	018A	1.0	98,118	1.0	101,970	
Assistant Controller	017A	2.0	162,073	2.0	166,935	
Dir of Facilities & Operations	017A	1.0	86,423	1.0	89,016	
Dir/Res & Grants Administration	017A	1.0	91,392	1.0	94,135	
Director of Adams Library	017A	1.0	98,936	1.0	101,857	
Director of Development	017A	1.0	90,472	-	-	
Director of Human Resources	017A	1.0	88,570	1.0	91,387	
Director of Intercollegiate Athletics	017A	1.0	79,866	1.0	84,295	
Director, MIS	017A	-	-	1.0	82,619	
Principal Henry Barnard School	017A	1.0	80,213	1.0	82,915	
Director/OASIS	016A	1.0	72,346	1.0	74,516	
Director/Inst Research and Planning	016A	1.0	77,646	1.0	88,941	
Director of Budget	016A	1.0	73,092	1.0	75,911	
Director, Capital Projects	016A	1.0	88,234	1.0	91,207	
Director of Counseling Center	016A	1.0	69,850	1.0	71,946	
Director of Records	016A	1.0	80,000	1.0	82,400	
Exec Dir, Nazarian Ctr	016A	1.0	83,111	1.0	86,005	
Plant Engineer	016A	1.0	90,226	1.0	93,756	
Assoc. Dean of Student Life	015A	-	-	1.0	82,594	
Dir of AA/Multicultural Prog	015A	1.0	66,944	1.0	69,000	
Director/Officer of Continuing Education	015A	1.0	76,193	1.0	78,478	
Director of Admissions	015A	1.0	79,140	1.0	81,513	
Director of Clinical Experiences	015A	1.0	70,553	1.0	72,669	
Director of Publishing Services	015A	1.0	68,522	1.0	70,578	
Information Technologist	015A	1.0	34,491	1.0	35,526	

#### **Education and General**

Education and General		FY 2001		01 FY 2002		
	<b>Grade</b>	FTE	Cost	FTE	Cost	
Manager of Internet Technology	015A	1.0	64,445	1.0	66,380	
Manager, Sys Development Computer Ctr	015A	1.0	68,380	1.0	70,432	
Manager, Technical Support Computer Ctr	015A	1.0	72,773	1.0	74,956	
Assistant to the President	014A	1.0	70,639	1.0	73,813	
Associate Director/College Athletics	014A	1.0	60,774	1.0	62,597	
Associate Director of Records	014A	1.0	74,782	1.0	77,026	
Director of Financial Aid	014A	1.0	71,369	1.0	73,510	
Director of Audiovisual	014A	1.0	54,602	1.0	56,240	
Director of Field Education	014A	1.0	54,177	1.0	55,803	
Lead Program. Analyst Computer Center	014A	2.0	135,411	2.0	139,474	
Manager Oper (Admin/Acad) Cmptr Ctr	014A	1.0	62,383	1.0	64,254	
Property Management Officer	014A	1.0	70,648	1.0	72,767	
Psychologist	014A	1.0	46,566	1.0	50,361	
Senior Technical Programmer	014A	1.0	61,017	1.0	62,847	
Accountant II	013A	1.0	58,389	1.0	60,140	
Associate Director of Financial Aid	013A	2.0	106,220	2.0	109,406	
Assistant Principal Henry Barnard School	013A	1.0	68,974	1.0	71,044	
Bursar	013A	1.0	46,650	1.0	48,050	
Dir of Security and Safety	013A	1.0	52,112	1.0	53,715	
Director of Alumni Affairs	013A	1.0	53,303	1.0	54,902	
Director of News & Public Relations	013A	1.0	58,500	1.0	60,255	
Internal Auditor	013A	0.5	22,306	0.5	22,975	
Asst Director/Admissions - Freshman	012A	2.0	94,799	2.0	97,644	
Asst. Director of Facilities & Operations	012A	1.0	52,799	1.0	54,384	
Asst. Director of Publishing Services	012A	1.0	48,412	1.0	49,865	
Asst. Dir, Student Life/Dir./Unity Center	012A	1.0	55,117	1.0	56,770	
Dir/Conf. & Special Events	012A	1.0	53,152	1.0	54,747	
Dir/Phys. Fitness, Exercise & Rec. Prog.	012A	1.0	63,763	1.0	65,676	
Director of Purchasing	012A	1.0	53,662	1.0	55,273	
Head Basketball Coach	012A	1.0	59,017	1.0	60,788	
Mgr./Class. Employ. Training	012A	1.0	55,900	1.0	58,010	
Network Systems Tech II	012A	2.0	86,052	2.0	88,634	
Senior Programmer Analyst	012A	3.0	154,471	3.0	202,281	
Sr. Information Technologist	012A	4.0	187,061	4.0	192,672	
Sr. Programmer/Consultant	012A	1.0	54,942	1.0	56,590	
Asst. Director/OASIS	012A	1.0	51,142	1.0	52,677	
Costume Designer	011A	1.0	39,330	1.0	40,510	

#### **Education and General**

Education and General		FY 2001		FY 2002		
	<b>Grade</b>	FTE	Cost	FTE	Cost	
Human Resource Specialist	011A	1.0	41,400	1.0	43,260	
Manager of Benefits & Recruitment	011A	1.0	45,126	1.0	47,226	
Operating Dir, Nazarian Center	011A	1.0	47,987	1.0	49,426	
Admissions Officer	010A	3.0	94,248	3.0	97,076	
Asst. Athletic Dir./Athletic Medicine	010A	1.0	38,828	1.0	39,993	
Director-Office Services	010A	1.0	45,761	1.0	47,134	
Director of Aquatics	010A	1.0	41,657	1.0	42,906	
Facilities & Operations Mgt. Officer	010A	1.0	40,108	1.0	41,312	
Facilities Management Coordinator	010A	1.0	45,257	1.0	46,615	
Laboratory Coordinator	010A	1.0	38,564	1.0	39,721	
Programmer Analyst	010A	1.0	26,910	1.0	27,717	
Senior Recorder/Advisor	010A	1.0	38,164	1.0	39,309	
Technical Super Audiovisual	010A	2.0	95,889	2.0	98,767	
Telecommunications Technician II	010A	2.0	79,271	2.0	81,649	
Writer/Editor	010A	1.0	37,313	1.0	40,354	
Accountant	009A	2.0	79,270	2.0	81,647	
Accounts Payable Manager	009A	1.0	31,050	1.0	31,982	
Assistant Bursar	009A	1.0	33,208	1.0	34,204	
Asst. to Dir/Sch Cont. Ed & Comm. Serv	009A	1.0	41,284	1.0	42,523	
Asst Dir of Alumni Affairs	009A	1.0	31,050	1.0	31,982	
Career Planning & Placement Officer	009A	0.5	20,881	0.5	17,200	
Coord/Intramural & Comm. Based Rec.	009A	1.0	39,405	1.0	40,588	
Coord-Career Dev. Program	009A	1.0	46,411	1.0	47,804	
Coordinator "Once Upon A Time"	009A	0.5	22,170	0.5	22,835	
Coordinator for Internships	009A	0.5	16,056	0.5	16,538	
Coordinator of Academic Dev. Center	009A	1.0	43,776	1.0	45,089	
Director - Art Gallery	009A	1.0	42,034	1.0	45,356	
Director of Writing Center	009A	1.0	45,757	0.8	47,130	
Editorial Assistant	009A	1.0	41,960	1.0	43,219	
Multicultural Media Specialist	009A	1.0	39,276	1.0	40,454	
Payroll Manager	009A	1.0	35,000	1.0	37,312	
Photographer	009A	1.0	45,844	1.0	47,219	
Purchasing Coordinator	009A	1.0	26,781	1.0	33,048	
Recorder/Advisor	009A	1.0	38,070	1.0	39,212	
Technical Director	009A	1.0	27,428	1.0	28,251	
Assistant Athletic Dir/Media Relations	008A	1.0	34,945	1.0	35,993	
Asst Athletic Trainer	008A	1.0	26,393	1.0	27,185	

Education and General		F	FY 2001	F	'Y 2002
Assistant Director of Aquatics	008A	1.0	32,730	1.0	35,398
Assistant Director - Housekeeping	008A	2.0	93,380	2.0	96,181
Coordinator, Nazarian Center	008A	1.0	27,945	1.0	28,783
Library Supervisor	008A	2.0	78,247	2.0	80,596
Secretary to the President	008A	1.0	44,666	1.0	46,613
Technician III - Audiovisual	008A	2.0	69,475	2.0	71,560
Assistant Director - Office Services	007A	1.0	54,005	1.0	55,625
Greenhouse Manager	007A	1.0	41,408	1.0	42,650
Human Resources Info. Sys Coord.	007A	1.0	31,826	1.0	32,806
Library Assistant	007A	3.0	112,120	3.0	115,485
Technician II - Biology	007A	1.0	37,149	1.0	38,264
Technician II - Phys. Sciences	007A	1.0	31,421	1.0	32,364
Administrative Secretary	006A	4.0	145,454	4.0	150,931
Athletic Equipment Manager	006A	1.0	26,649	1.0	28,755
Box Office Manager	006A	1.0	27,945	1.0	28,783
Staff Assistant II	006A	1.0	24,167	1.0	25,081
Assistant Teacher - HBS	004A	4.0	84,637	4.0	87,628
Subtotal		152.0	\$8,397,855	153.8	\$8,897,255
Overtime			651,035		670,566
Turnover			(739,044)		(1,290,756)
Cost Allocations to Other Programs		(9.0)	(277,000)	(10.0)	(329,500)
Cost Allocations from Other Programs		~ /		× ,	<i>, , ,</i>
Total Salaries		730.0	\$34,468,096	731.0	\$35,729,985
Benefits			0 10 4 400		0.070.000
Retirement			3,124,493		2,972,388
Medical			5,074,618		5,520,808
Medical Benefits Salary Disbursement			86,528		86,918
FICA			3,024,943		3,307,305
Other			137,862		143,777
Holiday Pay			50,000		51,500
Payroll Accrual			- ,		194,880
Total Salaries and Benefits		730.0	\$45,966,540	731.0	\$48,007,561

Education and General		F	Y 2001	FY 2002		
	<u>Grade</u>	FTE	Cost	FTE	Cost	
Cost Per FTE Position			62,968		65,678	
Temporary and Seasonal Statewide Benefit Assessment			7,142,583 1,280,010		7,494,270 1,334,836	
Payroll Costs		730.0	\$54,389,133	731.0	\$56,836,667	
Purchased Services						
Medical Services			6,000		6,000	
Architect/Engineering Services			6,000		6,000	
Educational/Professional/Art Services			285,000		285,000	
Buildings and Grounds Maintenance			150,000		175,000	
Security Services			10,000		10,000	
Legal Services			10,000		10,000	
Management/Audit Services			40,000		40,000	
Miscellaneous Special Services			1,480,000		2,522,638	
Total			\$1,987,000		\$3,054,638	
<b>Total Personnel</b>		730.0	\$56,376,133	731.0	\$59,891,305	
Distribution by Source of Funds						
General Revenue		431.0	33,327,059	440.3	36,144,378	
Other Funds		299.0	23,049,074	290.7	23,746,927	
Total: All Funds		730.0	\$56,376,133	731.0	\$59,891,305	

Book Store		FY 2001		FY 2002		
	<b>Grade</b>	FTE	Cost	FTE	Cost	
Classified						
Senior Teller	0318 A	1.0	35,165	1.0	36,990	
Storekeeper	0315 A	1.0	29,147	1.0	30,558	
Word Processing Typist	0310 A	0.5	20,670	0.5	21,281	
Bookstore Clerk	0309 A	2.5	80,390	2.5	82,770	
Subtotal		5.0	\$165,372	5.0	\$171,599	
Nonclassified						
Bookstore Manager	013 A	1.0	55,900	1.0	57,576	
Assistant Bookstore Manager	009 A	1.0	41,674	1.0	42,925	
Subtotal		2.0	\$97,574	2.0	\$100,501	
Overtime			35,000		45,000	
<b>Total Salaries</b>		7.0	\$297,946	7.0	\$317,100	
Benefits						
Retirement			23,419		22,331	
Medical			54,463		65,841	
FICA			24,293		26,473	
Other			590		608	
Payroll Accrual			-		1,424	
<b>Total Salaries and Benefits</b>		7.0	\$400,711	7.0	\$433,777	
Cost Per FTE Position			57,244		61,968	
Temporary and Seasonal			32,681		36,047	
Statewide Benefit Assessment			9,283		9,676	
Payroll Costs		7.0	\$442,675	7.0	\$479,500	

Book Store		FY	Z <b>2001</b>	FY 2002	
	<u>Grade</u>	FTE	Cost	FTE	Cost
Purchased Services					
Security Services			1,600		1,600
Management/Audit Services			1,250		1,250
Total			\$2,850		\$2,850
<b>Total Personnel</b>		7.0	\$445,525	7.0	\$482,350
Distribution by Source of Funds					
Other Funds		7.0	445,525	7.0	482,350
Total: All Funds		7.0	\$445,525	7.0	\$482,350

Residence Halls		FY 2001		FY 2002		
	<b>Grade</b>	FTE	Cost	FTE	Cost	
Classified						
Housekeeper - RIC	0310 A	8.0	225,841	8.0	234,475	
Senior Clerk-Typist	0309 A	1.0	28,945	1.0	29,804	
Subtotal		9.0	\$254,786	9.0	\$264,279	
Nonclassified						
Director of Housing	014 A	1.0	51,750	1.0	53,303	
Asst Director of Housing	010 A	1.0	32,500	1.0	35,020	
Residence Hall Director	003 A	5.0	93,050	5.0	91,769	
Subtotal		7.0	\$177,300	7.0	\$180,092	
Overtime Cost Allocations to Other Programs			60,000		67,000	
Cost Allocations from Other Programs		7.0	230,000	8.0	275,000	
<b>Total Salaries</b>		23.0	\$722,086	24.0	\$786,371	
Benefits						
Retirement			31,779		26,305	
Medical			85,078		86,612	
Medical Benefits Salary Disbursement			1,300		1,300	
FICA			40,379		41,686	
Other			621		436	
Holiday Pay			450		200	
Payroll Accrual			-		3,861	
<b>Total Salaries and Benefits</b>		23.0	\$881,693	24.0	\$946,771	
Cost Per FTE Position			38,334		39,449	
Temporary and Seasonal			169,471		178,000	
Statewide Benefit Assessment			26,111		28,177	
Payroll Costs		23.0	\$1,077,275	24.0	\$1,152,948	

Residence Halls		FY 2001		FY 2002	
	<b>Grade</b>	FTE	Cost	FTE	Cost
Purchased Services					
Building and Grounds Maintenance			21,000		30,000
Management/Audit Services			6,250		6,250
Miscellaneous Special Services			15,000		13,000
Total			\$42,250		\$49,250
<b>Total Personnel</b>		23.0	\$1,119,525	24.0	\$1,202,198
Distribution by Source of Funds					
Other Funds		23.0	1,119,525	24.0	1,202,198
<b>Total: All Funds</b>		23.0	\$1,119,525	24.0	\$1,202,198

Donovan	Dining	Center
---------	--------	--------

Donovan Dining Center		F	Y 2001	F	Y 2002
-	<b>Grade</b>	FTE	Cost	FTE	Cost
Classified					
Principal Cook	0318A	1.0	34,232	1.0	35,225
Senior Cook	0315A	2.0	55,603	3.0	81,651
Storekeeper	0315A	1.0	30,472	1.0	31,947
Teller	0315A	1.0	32,599	1.0	33,555
Fiscal Clerk	0314A	1.0	29,760	1.0	30,653
Cook	0312A	5.0	132,723	4.0	112,109
Sr. Janitor	0312A	1.0	31,072	1.0	32,003
Sr. Word Processing Typist	0312A	1.0	29,777	1.0	30,670
Housekeeper (DDC)	0310A	3.0	62,799	3.0	65,073
Cook's Helper	0309A	21.5	521,992	21.5	540,083
Subtotal		37.5	\$961,029	37.5	\$992,969
Nonclassified					
Director of Dining Center	013A	1.0	58,729	1.0	60,491
Assistant Director, Dining Services	010A	2.0	89,665	2.0	92,355
Subtotal		3.0	\$148,394	3.0	\$152,846
Overtime			155,000		150,000
<b>Total Salaries</b>		40.5	\$1,264,423	40.5	\$1,295,815
Benefits					
Retirement			98,411		90,155
Medical			259,020		286,288
Medical Benefits Salary Disbursement			2,080		2,080
FICA			103,366		109,605
Other			897		924
Holiday Pay			14,000		12,000
Payroll Accrual			-		6,218
<b>Total Salaries and Benefits</b>		40.5	\$1,742,197	40.5	\$1,803,085
Cost Per FTE Position			43,017		44,521

Donovan Dining Center		FY 2001		FY 2002	
	<u>Grade</u>	FTE	Cost	FTE	Cost
Temporary and Seasonal			148,588		213,074
Statewide Benefit Assessment			39,502		42,670
Payroll Costs		40.5	\$1,930,287	40.5	\$2,058,829
Purchased Services					
Buildings and Grounds Maintenance			16,000		21,000
Security Services			1,600		1,600
Management/Audit Services			1,250		1,250
Miscellaneous Special Services			4,000		4,000
Total			22,850		27,850
<b>Total Personnel</b>		40.5	\$1,953,137	40.5	\$2,086,679
Distribution by Source of Funds					
Other Funds		40.5	1,953,137	40.5	2,086,679
Total: All Funds		40.5	\$1,953,137	40.5	\$2,086,679

Student Union		FY 2001		FY 2002		
	<b>Grade</b>	FTE	Cost	FTE	Cost	
Classified						
Sr. Clerk Stenographer	0310A	1.0	29,578	1.0	30,452	
Housekeeper - RIC	0310A	1.0	29,734	1.0	30,625	
Subtotal		2.0	\$59,312	2.0	\$61,077	
Nonclassified						
Director-Campus Center	015A	1.0	75,247	1.0	77,504	
Director of Student Activities	011A	1.0	41,201	1.0	42,437	
Asst. DirCampus CtrOperations & Svcs	011A	1.0	48,069	1.0	49,511	
Computer Manager	010A	1.0	41,005	1.0	42,236	
Asst Dir of Development, Annual Giving	009A	0.3	9,056	0.3	10,661	
Subtotal		4.3	\$214,578	4.3	\$222,349	
Overtime			3,000		4,000	
Cost Allocations to Other Programs						
Cost Allocations from Other Programs		2.0	47,000	2.0	54,500	
<b>Total Salaries</b>		8.3	\$323,890	8.3	\$341,926	
Benefits						
Retirement			24,560		24,589	
Medical			28,242		30,296	
Medical Benefits Salary Disbursement			2,080		2,080	
FICA			24,842		24,572	
Other			1,298		1,344	
Payroll Accrual			-		2,052	
<b>Total Salaries and Benefits</b>		8.3	\$404,912	8.3	\$426,859	
Cost Per FTE Position			49,080		51,429	
Temporary and Seasonal			124,528		126,000	
Statewide Benefit Assessment			13,986		14,567	
Payroll Costs		8.3	\$543,426	8.3	\$567,426	

Student Union		FY 2001		FY 2002	
	<b>Grade</b>	FTE	Cost	FTE	Cost
Purchased Services					
			6 000		7 500
Buildings and Grounds Maintenance			6,000		7,500
Management/Audit Services			1,250		1,250
Miscellaneous Special Services			2,000		2,000
Total			\$9,250		\$10,750
<b>Total Personnel</b>		8.3	\$552,676	8.3	\$578,176
Distribution by Source of Funds					
Other Funds		8.3	552,676	8.3	578,176
<b>Total: All Funds</b>		8.3	\$552,676	8.3	\$578,176

#### **Sponsored Research - Federal**

Sponsored Research - Federal		FY 2001		FY 2002		
-	<b>Grade</b>	FTE	Cost	FTE	Cost	
Classified						
Business Management Officer	0326A	1.0	52,151	1.0	54,852	
Sr. Accountant	0323A	1.0	40,943	1.0	42,172	
Eligibility Technician	0321A	1.0	40,379	1.0	41,566	
Personnel Aide	0319A	1.5	53,184	1.5	56,133	
Supervising Word Processing Typist	0313A	1.0	29,100	1.0	29,973	
Principal Clerk-Typist	0312A	0.5	15,150	0.5	15,597	
Subtotal		6.0	\$230,907	6.0	\$240,293	
Nonclassified						
Faculty		1.0	46,333	1.0	47,723	
Director	014A	2.0	134,970	2.0	139,020	
Project Coordinator	012A	1.5	65,659	1.0	44,967	
Counselor	009A	4.0	160,871	4.0	165,698	
Financial Services Coordinator	009A	1.0	32,085	1.0	33,048	
Administrative Assistant	009A	1.0	32,137			
Coordinator - Data Manager	009A	1.0	28,303	1.0	29,152	
Training & Dissemination Coordinator	009A	1.0	43,470	1.0	44,774	
Post Award Grant Coordinator	009A	0.5	20,000	0.5	21,321	
Data Assistant	006A	1.0	21,425	1.0	22,068	
Subtotal		14.0	\$585,253	12.5	\$547,771	
Overtime			7,500		7,500	
<b>Total Salaries</b>		20.0	\$823,660	18.5	\$795,564	
Benefits						
Retirement			67,637		61,911	
Medical			124,216		124,109	
Medical Benefits Salary Disbursement			1,300		1,300	
FICA			76,360		76,462	
Other			3,171		2,933	

Sponsored Research - Federal		FY 2001		FY 2002	
-	<b>Grade</b>	FTE	Cost	FTE	Cost
Payroll Accrual			-		4,665
<b>Total Salaries and Benefits</b>		20.0	\$1,096,344	18.5	\$1,066,944
Cost Per FTE Position			54,817		57,673
Temporary and Seasonal			233,160		240,287
Statewide Benefit Assessment			32,949		32,290
Payroll Costs		20.0	\$1,362,453	18.5	\$1,339,521
Purchased Services					
Educational/Professional/Art Services			100,000		100,000
Miscellaneous Special Services			175,000		175,000
Total			\$275,000		\$275,000
<b>Total Personnel</b>		20.0	\$1,637,453	18.5	\$1,614,521
Distribution by Source of Funds					
Other Funds		20.0	1,637,453	18.5	1,614,521
Total: All Funds		20.0	\$1,637,453	18.5	\$1,614,521

#### **Sponsored Research - State**

Sponsored Research - State		FY 2001		FY 2002	
-	<b>Grade</b>	FTE	Cost	FTE	Cost
Nonclassified					
Coordinator	013A	1.0	54,338	1.0	55,968
Project Coordinator	012A	1.0	49,403	1.0	50,885
Employment Resource Specialist	010A	0.5	30,865	0.5	31,791
Computer Assisted English Language	008A	1.0	29,575	1.0	30,462
Computer Instructor/Technician	008A	1.0	26,910	1.0	27,717
Data Management Specialist	006A	1.0	24,701	1.0	25,442
Administrative Assistant	004A	1.0	23,405	1.0	24,107
Subtotal		6.5	\$239,197	6.5	\$246,372
<b>Total Salaries</b>		6.5	\$239,197	6.5	\$246,372
Benefits					
Retirement			21,401		63,460
Medical			47,237		141,684
FICA			51,048		94,770
Other			940		3,188
Payroll Accrual			-		6,296
<b>Total Salaries and Benefits</b>		6.5	\$359,823	6.5	\$555,770
Cost Per FTE Position			55,357		85,503
Temporary and Seasonal			649,445		1,169,392
Statewide Benefit Assessment			27,903		44,455
Payroll Costs		6.5	\$1,037,171	6.5	\$1,769,617
Purchased Services					
Educational/Professional/Art Services			50,000		75,000
Miscellaneous Special Services			25,000		30,000
Total			\$75,000		\$105,000
<b>Total Personnel</b>		6.5	\$1,112,171	6.5	\$1,874,617

Sponsored Research - State	State		FY 2001		Y 2002
	<u>Grade</u>	FTE	Cost	FTE	Cost
<b>Distribution by Source of Funds</b> Other Funds		6.5	1,112,171	6.5	1,874,617
Total: All Funds		6.5	\$1,112,171	6.5	\$1,874,617

### Community College of Rhode Island Agency Summary

		F	Y 2001	FY 2002		
	Grade	FTE	Cost	FTE	Cost	
Distribution by Category						
Classified		213.5	6,507,723	215.5	6,837,066	
Nonclassified		494.5	23,840,546	498.0	25,397,636	
Overtime			615,472		646,766	
Turnover			(1,186,337)		(1,243,335)	
<b>Total Salaries</b>		708.0	\$29,777,404	713.5	\$31,638,133	
Benefits						
Retirement			2,504,383		2,327,411	
Medical			4,703,720		5,215,121	
Medical Benefits Salary Disbursement			50,076		51,766	
FICA			2,676,180		3,050,799	
Other			259,414		158,822	
Holiday Pay			27,132		28,082	
Payroll Accrual			-		182,332	
<b>Total Salaries and Benefits</b>		708.0	\$39,998,309	713.5	\$42,652,466	
Cost Per FTE Position			56,495		59,779	
Temporary and Seasonal			9,500,621		9,168,414	
Statewide Benefit Assessment			1,173,381		1,242,532	
Payroll Costs		708.0	\$50,672,311	713.5	\$53,063,412	
Purchased Services						
Medical Services			14,195		13,195	
Architect/Engineering Services			40,000		40,000	
Educational/Professional/Art Services			8,900		8,950	
Buildings and Grounds Maintenance			607,173		662,087	
Security Services			26,765		34,947	
Legal Services			2,500		2,550	

### Community College of Rhode Island Agency Summary

		F	Y 2001	FY 2002		
	Grade	FTE	Cost	FTE	Cost	
Management/Audit Services			27,229		28,521	
Special Clerical Services			70,000		71,400	
Miscellaneous Special Services			198,880		210,940	
Total			\$995,642		\$1,072,590	
<b>Total Personnel</b>		708.0	\$51,667,953	713.5	\$54,136,002	
Distribution by Source of Funds						
General Revenue		421.8	31,507,609	433.7	33,591,487	
Other Funds		286.2	20,160,344	279.8	20,544,515	
Federal/Sponsored Research - Exempt		(25.5)	-	(27.0)	-	
<b>Total: All Funds</b>		682.5	\$51,667,953	686.5	\$54,136,002	

Education and General		FY 2001		FY 2002		
	<b>Grade</b>	FTE	Cost	FTE	Cost	
Classified						
Tech Support Specialist II	532A	1.0	56,080	1.0	61,044	
Tech Support Specialist I	528A	5.0	210,371	5.0	221,826	
Counselor	525A	3.0	124,588	3.0	128,324	
Systems Supp Tech III	524A	1.0	39,133	1.0	40,307	
Office Manager	523A	2.0	83,485	2.0	85,989	
Maintenance Supervisor	522A	1.0	40,606	1.0	41,824	
Assistant Admin. Officer	521A	2.0	77,324	2.0	79,645	
Supv. Preaudit Clerk	521A	2.0	76,895	2.0	79,201	
Eligibility Technician	521A	3.0	111,710	3.0	115,061	
HVAC Shop Supervisor	520H	1.0	35,473	1.0	36,538	
Accountant	520A	1.0	33,636	1.0	37,518	
Technical Staff Assistant	520A	24.0	719,943	24.0	784,604	
Registered Nurse	520A	1.0	55,709	1.0	57,380	
Junior Resource Specialist	519A	1.0	35,947	1.0	37,025	
Building Maintenance Supervisor	518H	2.0	69,168	2.0	71,243	
Carpenter Supervisor	518H	1.0	34,832	1.0	37,694	
Senior Computer Operator	518A	1.0	35,675	1.0	38,199	
Senior Teller	518A	6.0	209,518	6.0	217,877	
Bldg. Systems Tech.	517A	1.0	33,142	1.0	34,136	
Grounds Superintendent	517A	2.0	60,080	2.0	62,511	
Property Control/Supply Officer	517A	2.0	63,448	2.0	66,850	
Chief Clerk	516A	1.0	33,280	1.0	36,225	
Clerk Secretary	516A	2.0	65,823	2.0	67,798	
Electrician	516A	3.0	92,235	3.0	95,003	
Plumber	516A	1.0	28,051	1.0	30,661	
Supv Offset Press	516A	1.0	33,328	1.0	34,327	
Col. Police Lieu	516A	2.0	59,029	2.0	62,984	
Info Services Tech I	516A	2.0	60,526	2.0	64,193	
Supv. Public Property Officer	515A	3.0	100,690	3.0	104,438	
Information Aide	515A	2.0	52,345	2.0	52,458	
Principal Janitor	515H	1.0	29,091	1.0	32,119	
Warehouse Supervisor	515A	1.0	25,465	1.0	26,229	
Campus Patrol Officer	515H	5.0	151,853	5.0	165,017	
College Police Officer	515H	13.0	394,612	13.0	407,900	
Heavy Motor Equipment Operator	514H	2.0	63,896	2.0	65,812	
Senior Maintenance Technician	514H	8.0	242,791	8.0	251,985	

Education and General		FY 2001		FY 2002		
	<b>Grade</b>	FTE	Cost	FTE	Cost	
Administrative Aide	514A	1.0	31,790	1.0	32,744	
Fiscal Clerk	514A	2.0	60,217	2.0	63,697	
Principal Clerk Steno	513A	4.0	123,847	4.0	129,403	
Senior Telephone Operator	513A	1.0	29,642	1.0	31,940	
Public Property Officer	512H	1.0	31,194	1.0	32,130	
Library Technician	512A	6.0	179,525	6.0	184,911	
Senior Word Processing Typist	512A	30.0	829,567	29.0	826,126	
Senior Janitor	512A	3.0	89,870	3.0	94,629	
Principal Clerk Typist	512A	6.0	167,587	6.0	174,420	
Motor Equipment Operator	511H	2.0	56,312	2.0	58,002	
Central Mailroom Clerk	511H	2.0	54,755	2.0	57,736	
Fireperson	511H	1.0	31,037	1.0	31,968	
Semi-Skilled Laborer	510H	6.0	153,648	7.0	185,741	
Maintenance Technician	510H	5.0	125,056	6.0	154,007	
Word Processing Typist	510A	1.0	23,166	1.0	24,238	
Data Entry Operator	510A	1.0	23,876	1.0	24,593	
Senior Clerk Typist	509A	3.0	82,396	3.0	84,868	
Janitor	509A	12.0	321,843	13.0	348,696	
Laborer	508H	4.0	107,513	4.0	114,583	
Clerk Typist	507A	1.5	38,896	1.5	38,559	
Subtotal		202.5	\$6,201,515	204.5	\$6,524,936	
Nonclassified - Faculty						
Professor		162.5	8,988,206	162.5	9,383,388	
Associate Professor		51.0	2,144,959	51.0	2,262,045	
Assistant Professor		81.5	3,665,163	79.5	4,010,460	
Instructor		2.0	62,479	2.0	66,348	
Subtotal		297.0	\$14,860,807	295.0	\$15,722,241	
Nonclassified - Administration						
President	N/A	1.0	147,177	1.0	151,410	
Vice President	N/A	3.0	332,172	3.0	346,210	
Dean-Academic Programs	18	4.0	434,912	4.0	449,201	
Controller	18	1.0	101,084	1.0	104,619	
Director Leadership Development	18	1.0	96,850	1.0	99,755	
Dean of Admission	18	1.0	87,096	1.0	90,577	
Business Manager	18	1.0	86,141	1.0	89,153	

#### **Education and General**

Education and General		FY 2001		FY 2002	
	<b>Grade</b>	FTE	Cost	FTE	Cost
Director Computer Resources	18	1.0	84,456	1.0	87,410
Director Personnel	18	1.0	76,106	1.0	78,768
Assoc Dean Enrollment Services	17	2.0	142,428	2.0	148,106
Director - Athletics	17	1.0	104,280	1.0	107,409
Associate Director - Info & Tech	17	1.0	84,456	1.0	87,410
Associate Dean - Students	17	1.0	75,573	1.0	78,968
Director - Institute Adv.	17	1.0	72,864	1.0	75,050
Asst. Director Computer Resources	16	3.0	226,679	3.0	234,608
Assistant Controller	16	2.0	126,678	2.0	138,674
Executive Director Prov & Minority	16	1.0	74,521	1.0	81,577
Assistant to the President	16	1.0	75,517	1.0	79,285
Director Institutional Research	16	1.0	71,477	1.0	78,245
Director Community Services	16	1.0	53,561	1.0	53,836
Manager - Admin Computer Ctr	15	5.0	323,236	5.0	335,471
Director Special Programs	15	1.0	65,192	1.0	70,845
Director Technology Training Services	15	-	-	1.0	64,898 <sup>(1)</sup>
Associate Dean - Students	15	1.0	66,239	1.0	68,226
Asst Dean Enrollment Services	15	1.0	58,971	1.0	65,223
Associate Director - Athletics	15	1.0	60,811	1.0	64,515
Asst Dean Academic Programs	15	1.0	59,202	1.0	60,978
Lead Info Technologist	15	1.0	34,707	1.0	59,699
Asst Director Personnel	15	1.0	56,708	1.0	58,408
Director-Ctr for Business & Training	15	1.0	54,229	1.0	57,154
Asst Business Manager	15	1.0	51,795	1.0	53,349
Lead Programmer/Analyst	14	2.0	144,781	2.0	171,688
Senior Tech Programmer	14	2.0	115,609	2.0	120,952
Director Physical Plant	14	2.0	106,759	2.0	110,126
College Engineer	14	1.0	67,407	1.0	69,765
Program Director	14	1.5	64,955	1.5	66,904
Director Admissions	14	1.0	60,440	1.0	62,253
Director Alumni Affairs	14	1.0	57,640	1.0	59,369
Bursur	14	1.0	53,189	1.0	54,785
Director Student Access	14	1.0	43,566	1.0	44,873
Service Development Manager	14	1.0	43,292	1.0	44,592
Project Director	14	0.5	25,271	0.5	26,029
Purchasing Officer	13	1.0	46,861	1.0	51,740
Associate Director- Aquatics	13	1.0	47,610	1.0	49,038

#### **Education and General**

Education and General		FY 2001		FY 2002		
	<b>Grade</b>	FTE	Cost	FTE	Cost	
Coord/Instr Tech	13	1.0	44,916	1.0	46,263	
Assoc Dir Financial Aid	13	1.0	41,400	1.0	42,642	
Director Security & Safety	13	1.0	38,743	1.0	39,905	
Internal Auditor	13	0.5	22,199	0.5	22,865	
Admission/Financial Aid Officer	12	6.0	237,200	6.0	246,241	
Coordinator Advising & Counseling	12	3.0	120,863	3.0	124,489	
Coordinator Technology Training Services	12	-	-	1.0	45,305	(1)
Programmer/Analyst III	12	1.0	60,350	1.0	62,160	
Assistant Registrar	12	1.0	44,803	1.0	46,147	
Data Comm Tech III	12	1.0	43,561	1.0	44,868	
Accounts Payable Supervisor	12	1.0	33,116	1.0	37,520	
Adm/Financial Aid Officer	11	3.5	134,397	3.5	138,429	
Spec. Chem Inv Eqp	11	1.0	47,400	1.0	48,822	
Assistant to the Director of Athletics	11	1.0	43,279	1.0	47,786	
Payroll Manager	11	1.0	45,062	1.0	46,414	
Telec/TV Elec Tech	11	1.0	44,802	1.0	46,146	
Computer Technician	11	-	-	1.0	42,063	(1)
Coordinator Career Services	11	1.0	41,890	1.0	43,147	
Comm Design Specialist	11	1.0	40,386	1.0	41,598	
Assistant Bursar	11	1.0	36,805	1.0	37,909	
Coordinator	10	10.0	348,318	10.0	386,673	
Accountant	10	2.0	71,229	2.0	73,365	
Media Supervisor	10	2.0	63,620	2.0	65,529	
Coordinator Public Relations	10	2.0	59,544	2.0	63,476	
Admin Asst to the Pres	10	1.0	48,644	1.0	51,071	
Personal Manager	10	1.0	44,917	1.0	46,042	
Telec/Elec Tech	10	1.0	44,558	1.0	45,895	
Counselor Student Development	10	1.0	43,579	1.0	44,886	
Budget Specialist	10	1.0	38,489	1.0	41,625	
Coordinator InfoTech	10	1.0	38,554	1.0	39,710	
Asst Director - Security & Safety	10	1.0	32,792	1.0	33,776	
Theatre Tech Director	10	1.0	32,286	1.0	33,255	
Athletic Trainer	10	1.0	31,839	1.0	32,794	
Programmer Analyst	10	1.0	30,077	1.0	30,894	
Counselor/Advisor	9	1.5	74,077	1.5	111,300	
Paraprofessional	8	3.0	93,070	3.0	95,862	
Operator III	9	2.0	88,183	2.0	90,828	

Education and General		Ι	FY 2001		FY 2002
	Grade	FTE	Cost	FTE	Cost
Personnel Officer	8	2.0	74,889	2.0	80,003
Senior Staff Assistant	8	2.0	71,761	2.0	73,915
A-V Services Specialist	8	2.0	58,854	2.0	60,620
A-V Services Specialist	8	1.0	24,645	1.0	50,030
Asst Admissions Officer	8	1.0	36,857	1.0	37,963
Staff Assistant to Director	7	3.0	113,266	3.0	116,664
Executive Asst	7	2.0	81,344	2.0	84,422
Lab Specialist	7	3.0	70,401	3.0	72,513
Staff Assistant to the Dean	7	2.0	62,226	2.0	69,748
Admin Asst to the Dean	7	2.0	64,567	2.0	66,505
A-V Services Assistant	7	2.0	63,107	2.0	65,000
Admin Asst-Tutorial Program	7	0.5	11,435	0.5	36,778
Admin Asst to Director	7	0.5	13,019	0.5	13,410
Staff Assistant II	6	7.5	153,325	7.5	157,924
Administrative Assistant III	6	2.0	70,830	2.0	72,955
Athletic Equipment Manager	6	1.0	31,965	1.0	32,924
Lab Tech II	6	1.0	17,879	1.0	18,416
Administrative Secretary III	5	1.0	31,694	1.0	32,645
Administrative Secretary III Tech Training	5	-	-	1.0	31,542 <sup>(1)</sup>
Subtotal		154.0	\$7,619,510	158.0	\$8,262,828
Overtime			590,152		610,807
Turnover			(1,186,337)		(1,243,335)
<b>Total Salaries</b>		653.5	\$28,085,647	657.5	\$29,877,477
Benefits					
Retirement			2,360,110		2,168,348
Medical			4,416,577		4,790,797
Medical Benefits Salary Disbursement			49,296		50,986
FICA			2,520,195		2,940,063
Other			258,414		156,822
Holiday Pay			27,132		28,082
Payroll Accrual			-		171,371
<b>Total Salaries and Benefits</b>		653.5	\$37,717,371	657.5	\$40,183,946

Education and General		]	F <b>Y 2001</b>	FY 2002		
	<u>Grade</u>	FTE	Cost	FTE	Cost	
Cost Per FTE Position			57,716		61,116	
Temporary and Seasonal			8,987,754		8,493,689	
Statewide Benefit Assessment			1,135,938		1,186,710	
Payroll Costs		653.5	\$47,841,063	657.5	\$49,864,345	
Purchased Services						
Medical Services			13,195		13,195	
Architect/Engineering Services			40,000		40,000	
Educational/Professional/Art Services			5,000		5,000	
Buildings and Grounds Maintenance			607,173		662,087	
Security Services			15,925		16,947	
Legal Services			2,500		2,550	
Management/Audit Services			25,500		26,010	
Special Clerical Services			70,000		71,400	
Miscellaneous Special Services			147,000		149,940	
Total			926,293		987,129	
<b>Total Personnel</b>		653.5	\$48,767,356	657.5	\$50,851,474	
Distribution by Source of Funds						
General Revenue		421.8	31,507,609	433.7	33,591,487	
Other Funds		231.7	17,259,747	223.8	17,259,987	
<b>Total: All Funds</b>		653.5	\$48,767,356	657.5	\$50,851,474	

Book Store/Bond Revenue		FY	Z <b>2001</b>	FY 2002		
	<u>Grade</u>	FTE	Cost	FTE	Cost	
Classified						
Senior Accountant	523 A	1.0	43,208	1.0	44,720	
Fiscal Clerk	514 A	1.0	28,408	1.0	30,802	
Bookstore Clerk	508 A	5.0	122,541	5.0	125,124	
Subtotal		7.0	\$194,157	7.0	\$200,646	
Nonclassified						
Director	15	1.0	57,493	1.0	61,588	
Asst Director	10	1.0	50,087	1.0	51,133	
Bookstore Manager	9	1.0	34,396	1.0	35,600	
Department Manager	6	3.0	91,581	3.0	94,788	
Admin Assistant III	6	1.0	33,201	1.0	34,363	
Subtotal		7.0	\$266,758	7.0	\$277,472	
Overtime			20,320		30,459	
<b>Total Salaries</b>		14.0	\$481,235	14.0	\$508,577	
Benefits						
Retirement			35,876		34,949	
Medical			103,681		114,651	
Medical Benefits Salary Disbursement			780		780	
FICA			37,078		39,385	
Other			1,000		2,000	
Payroll Accrual			-		2,353	
<b>Total Salaries and Benefits</b>		14.0	\$659,650	14.0	\$702,695	
Cost Per FTE Position			47,118		50,193	
Temporary and Seasonal			28,415		36,590	
Statewide Benefit Assessment			15,365		16,162	
Payroll Costs		14.0	\$703,430	14.0	\$755,447	

Book Store/Bond Revenue		FY 2001		FY 2002	
	<u>Grade</u>	FTE	Cost	FTE	Cost
Purchased Services					
			2 000		2.050
Educational/Professional/Art Services			3,900		3,950
Security Services			10,840		18,000
Miscellaneous Special Services			51,880		61,000
Total			\$66,620		\$82,950
<b>Total Personnel</b>		14.0	\$770,050	14.0	\$838,397
Distribution by Source of Funds					
Other Funds		14.0	770,050	14.0	838,397
Total: All Funds		14.0	\$770,050	14.0	\$838,397

Sponsored Research - Federal	FY 2001		FY 2002		
	Grade	FTE	Cost	FTE	Cost
Classified					
Senior Word Processing Typist	514 A	3.0	86,034	3.0	84,686
Word Processing Typist	512 A	1.0	26,017	1.0	26,798
Subtotal		4.0	\$112,051	4.0	\$111,484
Nonclassified					
Director	14	1.0	48,313	1.0	49,762
Acting Director	12	1.0	36,569	1.0	37,666
Coordinator -ETS	12	1.0	31,050	1.0	31,982
Coordinator - Access	12	1.0	39,605	1.0	40,793
Counselor/Coordinator	10	14.5	461,302	14.5	436,608
Subtotal		18.5	\$616,839	18.5	\$596,811
Overtime			5,000		5,500
<b>Total Salaries</b>		22.5	\$733,890	22.5	\$713,795
Benefits					
Retirement			69,528		62,906
Medical			93,028		113,851
FICA			60,470		20,795
Payroll Accrual			-		3,965
<b>Total Salaries and Benefits</b>		22.5	\$956,916	22.5	\$915,312
Cost Per FTE Position			42,530		40,681
Temporary and Seasonal			133,754		154,845
Statewide Benefit Assessment			8,799		26,738
<b>Total Personnel</b>		22.5	\$1,099,469	22.5	\$1,096,895
Distribution by Source of Funds					
<b>Distribution by Source of Funds</b> Other Funds		22.5	1,099,469	22.5	1,096,895
Total: All Funds		22.5	\$1,099,469	22.5	\$1,096,895

Sponsored Research - State		FY 2001		FY 2002	
	<b>Grade</b>	FTE	Cost	FTE	Cost
Nonclassified					
Program Director	13	1.0	45,546	1.0	46,912
Coordinator Programs	12	3.0	99,562	3.0	102,549
Coordinator	10	5.0	150,704	5.0	155,226
Counselor/Advisor	9	1.0	34,488	1.0	35,520
Staff Assistant	6	5.0	79,338	5.0	81,718
Subtotal		15.0	\$409,638	15.0	\$421,925
<b>Total Salaries</b>		15.0	\$409,638	15.0	\$421,925
Benefits					
Retirement			33,853		55,538
Medical			79,508		166,133
FICA			46,562		42,459
Payroll Accrual			-		3,868
<b>Total Salaries and Benefits</b>		15.0	\$569,561	15.0	\$689,923
Cost Per FTE Position			37,971		45,995
Temporary and Seasonal			255,676		425,016
Statewide Benefit Assessment			9,428		11,092
Payroll Costs		15.0	\$834,665	15.0	\$1,126,031
Purchased Services					
Management/Audit Services			1,689		2,351
Total			1,689		2,351
<b>Total Personnel</b>		15.0	\$836,354	15.0	\$1,128,382
<b>Distribution by Source of Funds</b> Other Funds		15.0	836,354	15.0	1,128,382
Outer Funds		13.0	050,554	13.0	1,120,302
<b>Total: All Funds</b>		15.0	\$836,354	15.0	\$1,128,382

### Public Higher Education Community College of Rhode Island

Sponsored Research - Private		FY	Z <b>2001</b>	FY	Z 2002
-	<b>Grade</b>	FTE	Cost	FTE	Cost
Nonclassified					
Coordinator	10	-	-	1.0	29,524
Counselor/Advisor	9	1.5	36,444	2.0	55,369
Admin Asst to the Director	7	0.5	10,850	0.5	11,175
Staff Assistant	5	1.0	19,700	1.0	20,291
Subtotal		3.0	\$66,994	4.5	\$116,359
<b>Total Salaries</b>		3.0	\$66,994	4.5	\$116,359
Benefits					
Retirement			5,016		5,670
Medical			10,926		29,689
FICA			11,875		8,097
Payroll Accrual			-		775
<b>Total Salaries and Benefits</b>		3.0	\$94,811	4.5	\$160,590
Cost Per FTE Position			31,604		35,687
Temporary and Seasonal			95,022		58,274
Statewide Benefit Assessment			3,851		1,830
Payroll Costs		3.0	\$193,684	4.5	\$220,694
Purchased Services					
Medical Services			1,000		-
Management/Audit Services			40		160
Total			1,040		160
<b>Total Personnel</b>		3.0	\$194,724	4.5	\$220,854
Distribution by Source of Funds					
Other Funds		3.0	194,724	4.5	220,854
<b>Total: All Funds</b>		3.0	\$194,724	4.5	\$220,854

#### **Rhode Island Council on the Arts**

		FY	Z <b>2001</b>	FY	<b>č 2002</b>
	<u>Grade</u>	FTE	Cost	FTE	Cost
Unclassified					
Executive Director	0833 A	1.0	58,531	1.0	61,106
Arts in Education Director	0383 F	1.0	41,615	1.0	44,568
Senior Research Technician	0321 A	2.0	83,136	2.0	87,000
Accountant	0318 A	1.0	37,477	1.0	39,246
Administrative Assistant	0315 A	1.0	33,363	1.0	34,797
Subtotal		6.0	\$254,122	6.0	\$266,717
<b>Total Salaries</b>		6.0	\$254,122	6.0	\$266,717
Benefits					
Retirement			22,491		20,884
Medical			33,574		37,297
FICA			19,439		20,404
Payroll Accrual			-		1,194
<b>Total Salaries and Benefits</b>		6.0	\$329,626	6.0	\$346,496
Cost Per FTE Position			54,938		57,749
Temporary and Seasonal					
Statewide Benefit Assessment			7,980		8,375
Payroll Costs		6.0	\$337,606	6.0	\$354,871
Purchased Services					
Educational/Professional/Art Services			239,706		235,000
Buildings and Grounds Maintenance			400		1,171
Miscellaneous Special Services			8,030		5,000
Total			\$248,136		\$241,171
<b>Total Personnel</b>		6.0	\$585,742	6.0	\$596,042
Distribution by Source of Funds					
General Revenue		5.0	290,279	5.0	306,106
Federal Funds		1.0	56,727	1.0	64,936
Restricted Receipts		-	238,736	-	225,000
<b>Total: All Funds</b>		6.0	\$585,742	6.0	\$596,042

# **Rhode Island Atomic Energy Commission**

		FY	Y 2001	FY	Z <b>2002</b>
	<b>Grade</b>	FTE	Cost	FTE	Cost
Classified					
Director	0150 A	1.0	107,870	1.0	112,446
Assistant Director for Operations	0139 A	1.0	77,766	1.0	81,125
Assistant Director for Reactor Safety	0139 A	1.0	59,116	1.0	64,273
Reactor Supervisor, Nuclear Science Ctr.	0132 A	1.0	49,748	1.0	51,939
Senior Facility Engineer	0132 A	1.0	49,748	1.0	51,939
Health Physicist	0130 A	1.0	57,690	1.0	60,074
Principal Reactor Operator	0128 A	1.0	43,994	1.0	47,419
Senior Clerk-Typist	0109 A	0.6	15,761	0.6	15,977
Subtotal		7.6	\$461,693	7.6	\$485,192
Unclassified					
Information Systems Specialist	0816 A	1.0	34,983	1.0	36,527
Turnover			-		(18,674)
<b>Total Salaries</b>		8.6	\$496,676	8.6	\$503,045
Benefits					
Retirement			45,195		40,349
Medical			51,786		55,632
Medical Benefits Salary Disbursement			2,330		1,846
FICA			36,648		37,020
Payroll Accrual			-		2,360
<b>Total Salaries and Benefits</b>		8.6	\$632,635	8.6	\$640,252
Cost Per FTE Position			73,562		74,448
Temporary and Seasonal			13,982		13,775
Statewide Benefit Assessment			15,717		16,229
Payroll Costs		8.6	\$662,334	8.6	\$670,256
<b>Purchased Services</b>					
Educational/Professional Services			10,000		-
<b>Total Personnel</b>		8.6	\$672,334	8.6	\$670,256

## **Rhode Island Atomic Energy Commission**

		FY 2001		FY 2002	
	<b>Grade</b>	FTE	Cost	FTE	Cost
Distribution by Source of Funds					
General Revenue		7.0	538,263	7.0	541,772
Federal Funds			10,000		-
Other Funds		1.6	124,071	1.6	128,484
Total: All Funds		8.6	\$672,334	8.6	\$670,256

## **Rhode Island Higher Education Assistance Authority**

		F	FY 2001		F	Y 2002	
	<b>Grade</b>	FTE	Cost	-	FTE	Cost	•
Classified							
Deputy Director, RIHEAA	0141 A	1.0	62,641	(1)	1.0	68,736	(1)
Chief Business Management Officer	0134 A	1.0	53,811		1.0	56,117	
Programmer Analyst II	0132 A	1.0	57,275		1.0	59,729	
Director, Program Administration	0131 A	2.0	114,558		2.0	119,918	
Supervising Accountant	0131 A	1.0	58,252		1.0	60,705	
Supervisor Employee Relations Officer	0128 A	1.0	50,724		1.0	53,768	
Programmer Analyst I	0128 A	1.0	44,728		1.0	46,522	
Senior Resource Specialist	0126 A	1.0	48,047	(1)	1.0	50,129	(1)
Department Manager	0124 A	2.0	85,909		2.0	89,507	
Assistant Administration Officer	0121 A	1.0	39,050		1.0	40,665	
Accountant	0320 A	1.0	30,028		1.0	32,424	
Supervisor of Verification & Records	0119 A	3.0	99,967		3.0	106,298	
Assistant Business Management Officer	0319 A	1.0	30,854		1.0	33,927	
Senior Default Prevention/CA	0118 A	2.0	55,604		2.0	59,304	
Senior Education Assistant Rep.	0318 A	1.0	35,336		1.0	36,813	
Elec. Computer Operator	0315 A	1.0	26,779		1.0	28,357	
Default Prevention/Collections Agent	0314 A	6.0	165,707		6.0	177,731	
Educational Assistance Technician	0314 A	6.6	182,760	(2)	6.6	192,560	(2)
Principal Preaudit Clerk	0314 A	3.0	84,861		3.0	89,696	
Senior Word Processing Typist	0312 A	1.0	29,870		1.0	31,150	
Senior Stores Clerk	0311 A	1.0	28,609		1.0	29,834	
Senior Clerk Stenographer	0310 A	2.0	52,303		2.0	54,544	
Telephone Operator	0310 A	1.0	27,976		1.0	29,175	
Senior Clerk Typist	0309 A	2.0	54,983		2.0	57,338	
Clerk Typist	0307 A	1.0	25,460		1.0	27,107	
Subtotal		44.6	\$1,546,092		44.6	\$1,632,054	
Unclassified							
Executive Director	0848 A	1.0	120,130	(2)	1.0	125,277	(2)
Confidential Stenographic Secretary	0814 A	1.0	33,240		1.0	34,632	
Subtotal		2.0	\$153,370		2.0	\$159,909	
Overtime			45,675			45,000	
<b>Total Salaries</b>		46.6	\$1,745,137		46.6	\$1,836,963	

## **Rhode Island Higher Education Assistance Authority**

		F	Y 2001	FY 2002		
	<u>Grade</u>	FTE	Cost	FTE	Cost	
Benefits						
Retirement			152,827		145,613	
Medical			329,219		364,390	
Medical Benefits Salary Disbursement			3,146		3,146	
FICA			131,102		138,519	
Payroll Accrual			-		8,243	
<b>Total Salaries and Benefits</b>		46.6	\$2,361,431	46.6	\$2,496,874	
Cost Per FTE Position			50,674		53,581	
Statewide Benefit Assessment			53,364		56,267	
Payroll Costs		46.6	\$2,414,795	46.6	\$2,553,141	
Purchased Services						
Legal Services			77,500		92,500	
Management/Audit Services			1,555,500		1,577,500	
Special Clerical Services			25,000		50,000	
Miscellaneous Special Services			725,409		750,456	
Total			\$2,383,409		\$2,470,456	
<b>Total Personnel</b>		46.6	\$4,798,204	46.6	\$5,023,597	
Distribution by Source of Funds						
General Revenue		9.5	547,230	9.3	559,605	
Federal Funds		36.4	4,091,767	36.6	4,294,586	
Other Funds		0.7	159,207	0.7	169,406	
<b>Total: All Funds</b>		46.6	\$4,798,204	46.6	\$5,023,597	

#### **Rhode Island Historical Preservation and Heritage Commission**

		FY 2001		FY 2002		
	Grade	FTE	Cost	FTE	Cost	
Classified						
Supervising Historic Preservation Specialist	0131 A	1.0	57,326	1.0	59,984	
Principal HPS (Architectural Historian)	0128 A	1.0	50,007	1.0	52,201	
Principal HPS (Archeologist)	0128 A	2.0	96,819	2.0	101,497	
Principal HPS (Historic Architect)	0128 A	1.0	45,748	1.0	48,869	
Senior HPS (Architectural Historian)	0125 A	1.0	44,766	1.0	47,219	
Senior HPS (Grants Manager)	0125 A	1.0	43,350	1.0	45,251	
Senior HPS (Architect)	0125 A	1.0	38,575	1.0	41,317	
Senior HPS (Archeologist)	0125 A	1.0	35,960	1.0	38,750	
Historic Preservation Specialist	0121 A	3.0	93,340	3.0	100,308	
Heritage Commission Aide	0118 A	2.0	54,351	2.0	57,027	
Historic Preservation Aide	0116 A	1.0	33,494	1.0	34,916	
Fiscal Clerk	0114 A	1.0	30,965	1.0	32,541	
Senior Clerk Typist	0109 A	0.6	15,761	0.6	16,079	
Subtotal		16.6	\$640,462	16.6	\$675,959	
Unclassified						
Executive Director	0835 A	1.0	76,931	1.0	80,210	
Subtotal		1.0	\$76,931	1.0	\$80,210	
Turnover			(24,812)		(20,003)	
<b>Total Salaries</b>		17.6	\$692,581	17.6	\$736,166	
Benefits						
Retirement			61,302		57,505	
Medical			129,052		145,197	
Medical Benefits Salary Disbursement			1,560		1,560	
FICA			52,984		56,658	
Payroll Accrual			-		3,520	
<b>Total Salaries and Benefits</b>		17.6	\$937,479	17.6	\$1,000,606	
Cost Per FTE Position			53,266		56,853	

#### **Rhode Island Historical Preservation and Heritage Commission**

	FY	FY 2002		
	Grade FTE	Cost	FTE	Cost
Statewide Benefit Assessment		21,748		23,099
Payroll Costs	17.6	959,227	17.6	1,023,705
Purchased Services				
Medical Services		2,000		-
Building and Grounds Maintenance Services		3,000		3,000
Legal Services		6,000		6,000
Special Clerical Services		3,000		1,000
Miscellaneous Special Services		2,200		-
Total		\$16,200		\$10,000
<b>Total Personnel</b>	17.6	\$975,427	17.6	\$1,033,705
Distribution by Source of Funds				
General Revenue	7.0	428,870	7.0	459,450
Federal Funds	8.6	426,394	8.6	447,365
Restricted Receipts	2.0	120,163	2.0	126,890
<b>Total: All Funds</b>	17.6	\$975,427	17.6	\$1,033,705

#### **Rhode Island Public Telecommunications Authority** WSBE/Channel 36

		F	'Y 2001	F	Y 2002
	<u>Grade</u>	FTE	Cost	FTE	Cost
Unclassified					
Administrative Assistant	320	1.0	34,354	1.0	35,826
Director Scheduling	323	1.0	44,986	1.0	46,570
Senior Administrative Aide	308	1.0	40,631	1.0	42,047
Subtotal		3.0	\$119,971	3.0	\$124,443
Nonclassified					
President & CEO		1.0	104,414	1.0	108,837
Director of Finance & Administration		1.0	76,111	1.0	79,553
Director of Broadcast Operations		1.0	83,724	1.0	87,271
Program Director		1.0	61,824	1.0	64,619
Producer/Director		2.0	99,283	2.0	103,490
Chief Engineer		1.0	68,006	1.0	70,710
ITV Director		1.0	54,153	1.0	57,257
Maintenance Engineer		1.0	45,075	1.0	46,985
TV Engineer		3.0	109,736	3.0	114,675
Director		1.0	34,097	1.0	35,639
TV Technician		4.0	93,766	4.0	98,006
Confidentital Secretary		1.0	31,882	1.0	33,233
Assistant Traffic Manager		1.0	29,094	1.0	30,251
Subtotal		19.0	\$891,165	19.0	\$930,526
Overtime			19,793		32,000
Turnover			-		(30,059)
<b>Total Salaries</b>		22.0	\$1,030,929	22.0	\$1,056,910
Benefits					
Retirement			89,486		80,252
Medical			139,485		149,244
Medical Benefits Salary Disbursement			1,560		1,560
FICA			77,392		79,671
Holiday Pay			7,617		5,436
Payroll Accrual			-		5,397
<b>Total Salaries and Benefits</b>		22.0	\$1,346,469	22.0	\$1,378,470

#### **Rhode Island Public Telecommunications Authority** WSBE/Channel 36

		FY 2001		FY 2002		
	<u>Grade</u>	FTE	Cost	FTE	Cost	
Cost Per FTE Position			61,203		62,658	
Statewide Benefit Assessment			31,750		32,182	
Payroll Costs		22.0	\$1,378,219	22.0	\$1,410,652	
Purchased Services Special Clerical Services Total			\$30,000 <b>\$30,000</b>		\$45,000 <b>\$45,000</b>	
<b>Total Personnel</b>		22.0	\$1,408,219	22.0	\$1,455,652	
<b>Distribution by Source of Funds</b> General Revenue Corporation for Public Broadcasting		12.0 10.0	910,955 497,264	12.0 10.0	931,179 524,473	
Total: All Funds		22.0	\$1,408,219	22.0	\$1,455,652	

# Attorney General Agency Summary

	FY 2001		FY 2002		
-	FTE Cost		FTE	Cost	
<b>Distribution by Category</b> Unclassified	228.0	10,133,624	228.0	10,767,161	
Turnover		(165,659)		(270,891)	
<b>Total Salaries</b>	228.0	9,967,965	228.0	10,496,270	
Benefits					
Retirement		880,987		821,855	
Medical		1,320,485		1,436,034	
Medical Benefits Salary Disbursement		30,856		30,700	
FICA		762,552		802,965	
-		· · · · · ·			
Payroll Accrual		-		50,546	
<b>Total Salaries and Benefits</b>	228.0	\$12,962,845	228.0	\$13,638,370	
Cost Per FTE Position		56,855		59,817	
Statewide Benefit Assessment		314,172		329,583	
Payroll Costs	228.0	\$13,277,017	228.0	\$13,967,953	
Purchased Services					
Medical Services		21,000		17,000	
Architect/Engineering Services		169,000		3,000	
Educational/Professional/Art Services		68,000		75,000	
Building and Grounds Maintenance		54,300		54,600	
Security Services		14,180		15,030	
Legal Services		34,933		114,637	
Management/Audit Services		537,377		531,160	
Special Clerical Services		53,890		51,300	
Miscellaneous Special Services		431,825		324,525	
Total		\$1,384,505		\$1,186,252	
<b>Total Personnel</b>	228.0	\$14,661,522	228.0	\$15,154,205	

# Attorney General Agency Summary

	F	FY 2001	FY 2002		
	FTE Cost		FTE	Cost	
Distribution by Source of Funds					
General Revenue	202.0	13,057,333	205.0	13,553,596	
Federal Funds	19.0	1,124,020	16.0	1,096,930	
Restricted Receipts	7.0	480,169	7.0	503,679	
Total: All Funds	228.0	\$14,661,522	228.0	\$15,154,205	

## Attorney General Criminal

		I	FY 2001	FY 2002		
	<b>Grade</b>	FTE	Cost	FTE	Cost	
Unclassified						
Assistant Attorney General	845	3.0	274,739	3.0	305,583	
Assistant Attorney General	840	4.0	331,305	4.0	352,401	
Staff Attorney VII	840	1.0	84,963	1.0	88,691	
Assistant Attorney General	838	3.0	214,288	3.0	229,617	
Staff Attorney VI	836	1.0	64,777	1.0	67,901	
Staff Attorney V	836	6.0	406,013	6.0	433,429	
Director of Investigations (Medicaid)	835	1.0	56,591	1.0	62,269	
Staff Attorney IV	834	8.0	497,314	8.0	529,321	
Supervisor Fiscal Affairs	833	1.0	61,321	1.0	64,016	
Staff Attorney III	832	8.0	452,235	8.0	465,612	
Supervising Accountant	831	1.0	63,090	1.0	65,799	
Staff Attorney II	830	8.0	382,246	8.0	394,476	
Special Assistant Attorney General	830	1.0	52,624	1.0	57,133	
Staff Attorney I	828	23.0	1,007,518	23.0	1,095,280	
Principal Auditor	828	1.0	44,401	1.0	48,042	
Senior Investigator	826	4.0	187,269	4.0	197,348	
Administrative Ass't. to AG	826	1.0	50,007	1.0	52,201	
Director Victim/Witness Program	824	1.0	45,115	1.0	47,094	
Senior Legal Assistant	824	3.0	118,657	3.0	124,903	
Special Prosecutor Investigator	824	2.0	72,435	2.0	76,552	
Sr. Economic Crime Investigator	824	3.0	123,238	3.0	129,735	
Crime Prevention Specialist	824	1.0	32,353	1.0	39,853	
Senior Auditor (AG)	822	1.0	33,418	1.0	35,987	
Investigator	822	1.0	32,986	1.0	35,521	
Principal Diversion Screener	822	1.0	33,457	1.0	36,029	
Administrative Assistant	822	1.0	39,342	1.0	42,916	
Legal Assistant (AG)	820	5.0	182,315	5.0	191,912	
Executive Administrative Aide	820	1.0	31,264	1.0	33,521	
Chief Bureau of Criminal Identification	820	1.0	32,543	1.0	36,125	
Assistant Clerk/Research	818	2.0	74,412	2.0	77,674	
Consumer Investigator	818	1.0	36,517	1.0	38,703	
Paralegal Clerk	817	13.2	407,760	13.2	430,830	
Case Intake Coordinator	816	3.0	97,482	3.0	102,003	
Administrative Aide	815	3.0	91,410	3.0	96,175	
Public Education Aide	815	1.0	29,993	1.0	31,312	
Family Crisis Aide	814	2.0	60,890	2.0	64,115	
Classification Clerk (AG)	814	5.6	151,819	5.6	161,840	

#### Attorney General Criminal

		FY 2001		FY 2002		
	<b>Grade</b>	FTE	Cost	FTE	Cost	
Paralegal Clerk	814	1.0	27,823	1.0	29,599	
Investigator/Clerk	814	6.0	159,973	6.0	169,767	
Consumer Specialist	814	1.0	29,209	1.0	30,493	
Senior Legal Secretary	813	1.0	31,493	1.0	32,861	
Legal Secretary	812	7.2	190,526	7.2	201,912	
Data Entry Operator	812	1.0	25,087	1.0	26,642	
Principal Clerk Stenographer	811	3.0	76,395	3.0	80,646	
Operation Clerk (AG)	809	1.0	23,966	1.0	25,468	
Subtotal		148.0	\$6,522,579	148.0	\$6,939,307	
Turnover			(84,570)		(190,163)	
<b>Total Salaries</b>		148.0	\$6,438,009	148.0	\$6,749,144	
Benefits						
Retirement			568,587		528,457	
Medical			854,270		931,465	
Medical Benefits Salary Disbursement			19,000		19,000	
FICA			492,509		516,310	
Payroll Accrual			-		32,516	
<b>Total Salaries and Benefits</b>		148.0	\$8,372,375	148.0	\$8,776,892	
Cost Per FTE Position			56,570		59,303	
Statement Benefit Assessment			203,331		211,923	
Payroll Costs		148.0	\$8,575,706	148.0	\$8,988,815	
Purchased Services						
Medical Services			21,000		17,000	
Architect/Engineering Services			85,500		1,900	
Educational/Professional/Art Services			20,000		20,000	
Building and Grounds Maintenance			40,000		40,000	
Security Services			8,900		9,830	
Legal Services			34,933		114,637	
Management/Audit Services			346,977		329,760	

### Attorney General Criminal

			FY 2001	FY 2002	
	<b>Grade</b>	FTE	Cost	FTE	Cost
Special Clerical Services			36,000		36,800
Miscellaneous Special Services			14,800		3,300
Total			\$608,110		\$573,227
<b>Total Personnel</b>		148.0	\$9,183,816	148.0	\$9,562,042
Distribution by Source of Funds					
General Revenue		130.0	8,082,933	131.0	8,395,153
Federal Funds		16.0	975,628	15.0	1,035,334
Restricted Receipts		2.0	125,255	2.0	131,555
Total: All Funds		148.0	\$9,183,816	148.0	\$9,562,042

## Attorney General Civil

			FY 2001	FY 2002		
	<b>Grade</b>	FTE	Cost	FTE	Cost	
Unclassified						
Assistant Attorney General	845	1.0	94,710	1.0	98,875	
Assistant Attorney General	840	1.0	78,770	1.0	84,930	
Assistant Attorney General	838	6.0	445,848	6.0	471,263	
Staff Attorney V	836	2.0	128,009	2.0	135,721	
Staff Attorney IV	834	4.0	241,755	4.0	257,554	
Staff Attorney III	832	6.0	326,974	6.0	346,565	
Staff Attorney II	830	4.0	193,329	4.0	207,587	
Staff Attorney I	828	2.0	84,724	2.0	91,871	
Supr. Employ. Relations Officer	828	1.0	42,978	1.0	46,920	
Associate Executive Assistant	826	1.0	40,318	1.0	44,257	
Investigator	822	1.0	43,562	1.0	45,472	
Legal Assistant (AG)	820	2.0	70,967	2.0	75,033	
Senior Administrative Aide	817	3.0	91,208	3.0	96,592	
Paralegal Clerk	817	1.0	33,405	1.0	34,872	
Case Intake Coordinator	816	1.0	25,203	1.0	26,784	
Administrative Aide	815	4.0	119,245	4.0	123,789	
Public Education Aide	815	1.0	26,798	1.0	28,543	
Consumer Specialist	814	1.0	26,320	1.0	27,986	
Classification Clerk (AG)	814	2.0	52,099	2.0	55,367	
Investigator/Clerk	814	1.0	25,861	1.0	27,516	
Senior Legal Secretary	813	1.0	26,039	1.0	27,702	
Legal Secretary	812	1.0	25,361	1.0	26,961	
Subtotal		47.0	\$2,243,483	47.0	\$2,382,160	
Turnover			(\$65,038)		(\$44,838)	
<b>Total Salaries</b>		47.0	\$2,178,445	47.0	\$2,337,322	
Benefits						
Retirement			192,792		183,011	
Medical			291,391		315,298	
Medical Benefits Salary Disbursement			6,500		6,500	
FICA			166,652		178,806	

# Attorney General Civil

			FY 2001	FY 2002		
	<u>Grade</u>	FTE	Cost	FTE	Cost	
Payroll Accrual			-		11,241	
<b>Total Salaries and Benefits</b>		47.0	\$2,835,780	47.0	\$3,032,178	
Cost Per FTE Position			60,336		64,514	
Statement Benefit Assessment			68,403		73,393	
Payroll Costs		47.0	\$2,904,183	47.0	\$3,105,571	
Purchased Services						
Architect/Engineering Services			83,500		1,100	
Building and Grounds Maintenance			8,200		8,200	
Security Services			600		3,020	
Management/Audit Services			189,000		200,000	
Special Clerical Services			10,000		14,000	
Miscellaneous Special Services			408,000		321,000	
Total			\$699,300		\$547,320	
<b>Total Personnel</b>		47.0	\$3,603,483	47.0	\$3,652,891	
Distribution by Source of Funds						
General Revenue		41.0	3,189,604	41.0	3,219,171	
Federal Funds		1.0	58,965	1.0	61,596	
Restricted Receipts		5.0	354,914	5.0	372,124	
Total: All Funds		47.0	\$3,603,483	47.0	\$3,652,891	

### Attorney General Bureau of Criminal Identification

		I	FY 2001	FY 2002		
	<b>Grade</b>	FTE	Cost	FTE	Cost	
Unclassified						
Director of Investigations	835	1.0	59,880	1.0	62,518	
Afis Operator/Fingerprint Expert	824	2.0	71,334	2.0	76,930	
Fingerprint Expert	818	1.0	34,461	1.0	36,668	
Classification Clerk (AG)	814	5.0	140,819	5.0	148,441	
Principal Clerk Stenographer	811	2.0	48,227	2.0	49,397	
Principal Clerk	811	1.0	24,247	1.0	25,773	
Subtotal		12.0	\$378,968	12.0	\$399,727	
Turnover			-		(\$13,051)	
<b>Total Salaries</b>		12.0	\$378,968	12.0	\$386,676	
Benefits						
Retirement			33,538		30,277	
Medical			45,022		45,118	
Medical Benefits Salary Disbursement			4,056		3,900	
FICA			28,991		29,581	
Payroll Accrual			-		1,864	
<b>Total Salaries and Benefits</b>		12.0	\$490,575	12.0	\$497,416	
Cost Per FTE Position			40,881		41,451	
Statement Benefit Assessment			11,900		12,141	
Payroll Costs		12.0	\$502,475	12.0	\$509,557	
Purchased Services						
Educational/Professional/Art Services			48,000		55,000	
Building and Grounds Maintenance			2,100		2,300	
Security Services			3,480		790	
Special Clerical Services			7,000		-	
Miscellaneous Special Services			8,700		-	
Total			\$69,280		\$58,090	

### Attorney General Bureau of Criminal Identification

		FY 2001		FY 2002	
	<u>Grade</u>	FTE	Cost	FTE	Cost
<b>Total Personnel</b>		12.0	\$571,755	12.0	\$567,647
Distribution by Source of Funds					
General Revenue		10.0	482,328	12.0	567,647
Federal Funds		2.0	89,427	-	-
<b>Total: All Funds</b>		12.0	\$571,755	12.0	\$567,647

## Attorney General General

			FY 2001	FY 2002		
	<u>Grade</u>	FTE	Cost	FTE	Cost	
Unclassified						
Assistant Attorney General	847	1.0	106,139	1.0	111,089	
Director of Public Affairs	839	1.0	70,354	1.0	73,714	
Executive Assistant for Administration	838	1.0	71,627	1.0	74,983	
Senior Policy Associate	838	1.0	65,081	1.0	70,386	
Policy Analyst	833	1.0	56,157	1.0	61,636	
Software Support Specialist	833	1.0	52,737	1.0	57,969	
Director of Operations	830	1.0	48,272	1.0	54,325	
Senior Legal Assistant	824	3.0	128,594	3.0	131,760	
Administrative Officer	822	1.0	31,999	1.0	34,481	
Legal Assistant (AG)	820	4.0	130,882	4.0	140,938	
Systems Analyst	818	1.0	28,410	1.0	30,413	
Administrative Aide	815	1.0	32,854	1.0	34,295	
Sr. Legal Secretary	813	1.0	25,481	1.0	27,093	
Data Entry Operator	812	1.0	25,167	1.0	26,736	
Principal Clerk Stenographer	811	1.0	29,840	1.0	31,149	
Attorney General	535	1.0	85,000	1.0	85,000	
Subtotal		21.0	\$988,594	21.0	\$1,045,967	
Turnover			(16,051)		(22,839)	
<b>Total Salaries</b>		21.0	\$972,543	21.0	\$1,023,128	
Benefits						
Retirement			86,070		80,110	
Medical			129,802		144,153	
Medical Benefits Salary Disbursement			1,300		1,300	
FICA			74,400		78,268	
Payroll Accrual			-		4,925	
<b>Total Salaries and Benefits</b>		21.0	\$1,264,115	21.0	\$1,331,884	
Cost Per FTE Position			60,196		63,423	
Statement Benefit Assessment			30,538		32,126	
Payroll Costs		21.0	\$1,294,653	21.0	\$1,364,010	

## Attorney General General

			FY 2001	FY 2002	
	<b>Grade</b>	FTE	Cost	FTE	Cost
Purchased Services					
Buildings and Grounds Maintenance			4,000		4,100
Security Services			1,200		1,390
Management/Audit Services			1,400		1,400
Special Clerical Services			890		500
Miscellaneous Special Services			325		225
Total			\$7,815		\$7,615
<b>Total Personnel</b>		21.0	\$1,302,468	21.0	\$1,371,625
<b>Distribution by Source of Funds</b> General Revenue		21.0	1,302,468	21.0	1,371,625
Total: All Funds		21.0	\$1,302,468	21.0	\$1,371,625

## Department of Corrections Agency Summary

		FY 2001	FY 2002			
	FTE	Cost	FTE	Cost		
Distribution by Category						
Classified	1,563.6	66,406,894	1,563.6	70,472,208		
Unclassified	33.0	2,371,135	33.0	2,493,678		
Overtime		15,574,718		15,146,626		
Turnover		(8,888,250)		(9,011,296)		
Total Salaries	1,596.6	\$75,464,497	1,596.6	\$79,101,216		
Benefits						
Retirement		5,306,945		5,046,908		
Medical		10,516,666		12,145,644		
Medical Benefits Salary Disbursement		59,156		60,918		
FICA		6,113,049		6,986,614		
Contract Stipends		2,231,379		7,796,385		
Holiday Pay		2,080,508		1,966,705		
Payroll Accrual		-		305,233		
<b>Total Salaries and Benefits</b>	1,596.6	\$101,772,200	1,596.6	\$113,409,623		
Cost Per FTE Position		63,743		71,032		
Temporary and Seasonal		72,665		175,500		
Statewide Benefit Assessment		1,978,866		2,016,903		
Workers' Compensation		106,506		106,546		
Payroll Costs	1,596.6	\$103,930,237	1,596.6	\$115,708,572		
Purchased Services						
Medical Services		1,228,600		1,214,777		
Architect/Engineering Services		1,018,742		1,024,230		
Educational/Professional/Art Services		2,530,850		3,194,419		
Buildings and Grounds Maintenance		328,466		330,486		
Security Services		10,200		7,147		
Legal Services		82,080		59,709		
Management/Audit Services		926,992		942,034		

# **Department of Corrections Agency Summary**

	FY 2001			Y 2002
	FTE	Cost	FTE	Cost
Special Clerical Services		163,532		163,915
Miscellaneous Special Services		1,355,552		1,400,133
University/College Services		107,872		108,483
Total		\$7,752,886		\$8,445,333
<b>Total Personnel</b>	1,596.6	\$111,683,123	1,596.6	\$124,153,905
Distribution by Source of Funds				
State Appropriations	1,542.6	101,162,886	1,544.6	113,628,347
Federal Grants	10.0	3,816,823	8.0	3,762,096
Restricted Receipts	-	3,539,944	-	3,412,635
Internal Service Funds	44.0	3,163,470	44.0	3,350,827
Total: All Funds	1,596.6	\$111,683,123	1,596.6	\$124,153,905

### Department of Corrections Central Management

		FY 2001		FY 2002	
	<b>Grade</b>	FTE	Cost	FTE	Cost
Classified					
Associate Director - Financial Resources	0142 A	1.0	88,350	1.0	92,136
Associate Director - Human Resources	0141 A	1.0	87,051	1.0	92,060
Associate Director - Legal Services	0141 A	1.0	84,736	1.0	88,351
Chief Inspector	0141 A	1.0	81,206	1.0	84,772
Associate Director - MIS	0139 A	1.0	73,320	1.0	80,155
Programmer/Analyst Manager	0138 A	1.0	76,242	1.0	79,507
Technical Support Manager	0138 A	1.0	59,933	1.0	64,668
Administrator - Financial Management	0137 A	1.0	70,832	1.0	73,826
Administrator - Physical Resources	0137 A	1.0	63,758	1.0	66,584
Deputy Chief - Legal Services	0137 A	1.0	62,908	1.0	65,696
Assistant to the Director	0136 A	1.0	69,067	1.0	72,031
Associate Director - Planning & Research	0136 A	1.0	58,802	1.0	63,914
Inspector	0136 A	3.0	196,764	3.0	205,228
Chief-Recruitment & Training	0135 A	1.0	63,844	1.0	68,946
Human Resources Coordinator	0135 A	3.0	201,269	3.0	210,143
Programmer/Analyst III	0135 A	1.0	62,673	1.0	65,349
Technical Support Specialist III	0135 A	1.0	50,325	1.0	54,463
Assistant Admin Financial Management	0134 A	2.0	127,415	2.0	134,782
Chief Program & Development	0134 A	1.0	62,392	1.0	65,098
Senior Legal Counsel	0134 A	2.6	150,902	2.6	156,402
Programmer/Analyst II	0132 A	2.0	94,435	2.0	103,576
Technical Support Specialist II	0132 A	2.0	94,515	2.0	103,166
Principal Planner	0131 A	1.0	47,877	1.0	49,987
Supervising Accountant	0331 C	1.0	60,791	1.0	64,692
Departmental Grievance Coordinator	0128 A	1.0	48,941	1.0	51,090
Principal Management & Methods Analyst	0128 A	1.0	38,303	1.0	41,417
Technical Support Specialist I	0128 A	3.0	125,775	3.0	133,446
Principal Research Technician	0327 A	1.0	36,916	1.0	39,807
Supervisor - Correctional Officer Training	0627 A	2.0	103,503	3.0	163,929
<b>Business Mangement Officer</b>	0326 B	1.0	52,724	1.0	55,248
Chief of Motor Pool & Maintenance	0626 A	1.0	54,486	1.0	56,888
Correctional Officer - Training Instructor	0624 A	5.0	225,775	6.0	283,154
Senior Research Technician	0323 A	1.0	41,134	1.0	42,882
Office Manager	0623 A	2.0	78,438	2.0	82,497
Senior Accountant	0623 A	1.0	42,567	1.0	44,401
Employee Relations Officer	0122 A	2.0	81,203	2.0	85,515

### Department of Corrections Central Management

		FY 2001		FY 2002	
	Grade	FTE	Cost	FTE	Cost
Implementation Aide	0122 A	1.0	39,626	1.0	41,722
Assistant Administrator Officer	0121 A	3.0	101,132	3.0	110,563
Supervising Pre-Audit Clerk	0121 A	1.0	38,637	1.0	40,659
Automotive Shp Supervisor (ACI)	0621 A	2.0	75,232	2.0	78,951
Correctional Officer	0621 A	1.0	48,349	1.0	50,457
Data Entry Unit Supervisor	0621 A	1.0	38,232	1.0	40,189
Personnel Aide	0119 A	3.0	97,716	3.0	104,247
Property Control & Supply Officer	0619 A	1.0	40,258	1.0	42,031
Executive Assistant	0118 A	2.0	66,386	2.0	69,219
Telecommunications Specialist	0318 A	1.0	29,796	1.0	32,980
Chief Clerk	0616 A	1.0	28,939	1.0	31,198
Data Control Clerk	0115 A	1.0	28,530	1.0	29,785
Senior Reconciliation Clerk	0114 A	1.0	25,215	1.0	26,792
Fiscal Clerk	0614 A	4.0	128,946	4.0	135,044
Fiscal Clerk	0314 A	1.0	31,165	1.0	32,495
Principal Clerk Stenographer	0113 A	2.0	56,086	2.0	59,025
Motor Equipment Operator	0613 A	2.0	56,515	2.0	59,461
Principal Clerk Stenographer	0613 A	1.0	31,722	1.0	33,127
Senior Word Processing Typist	0112 A	1.0	24,762	1.0	26,511
Principal Clerk Typist	0312 A	1.0	27,280	1.0	29,800
Principal Clerk Typist	0612 A	1.0	28,697	1.0	30,410
Senior Word Processing Typist	0612 A	3.0	80,047	4.0	110,928
Senior Clerk Stenographer	0110 A	1.0	28,959	1.0	30,242
Subtotal		89.6	\$4,171,399	92.6	\$4,531,642
Unclassified					
Director - Department of Corrections	0951 U	1.0	126,880	1.0	132,282
Assistant Director - Administration	0844 A	1.0	86,929	1.0	94,503
Grants Manager	0823 A	1.0	45,236	1.0	47,219
Confidential Secretary	0819 A	1.0	39,163	1.0	40,861
Subtotal		4.0	\$298,208	4.0	\$314,865
Overtime			301,408		349,443
Turnover			(314,868)		(174,608)
Briefing Time			33,398		32,523
<b>Total Salaries</b>		93.6	\$4,489,545	96.6	5,053,865

### Department of Corrections Central Management

		FY 2001		FY 2002	
	<u>Grade</u>	FTE	Cost	FTE	Cost
Benefits			274 112		201 012
Retirement Medical			374,113		381,812
Medical Benefits Salary Disbursement			569,605 8,915		681,848 8,831
FICA			351,246		401,901
Contract Stipends			18,995		19,184
Conduct Supends			10,995		19,101
Holiday Pay			8,075		7,515
Payroll Accrual			-		23,095
<b>Total Salaries and Benefits</b>		93.6	\$5,820,494	96.6	\$6,578,051
Cost Per FTE Position			62,185		68,096
			0_,100		
Temporary and Seasonal			72,665		175,500
Statewide Benefit Assessment			132,737		152,203
Payroll Costs		93.6	6,025,896	96.6	6,905,754
Purchased Services					
Medical Services			-		17,500
Educational/Professional/Art Services			30,400		123,722
Buildings & Grounds Services			2,433		2,457
Legal Services			57,180		59,709
Management/Consultant Services			728,113		744,097
Special Clerical Services			68,333		68,333
Miscellaneous Special Services			746		750
Total			\$887,205		\$1,016,568
<b>Total Personnel</b>		93.6	\$6,913,101	96.6	\$7,922,322
Distribution by Source of Funds					
General Revenue		93.6	6,878,101	96.6	7,922,322
Federal Funds		-	35,000	-	
			,		
<b>Total: All Funds</b>		93.6	\$6,913,101	96.6	\$7,922,322

# Department of Corrections Parole Board

		FY 2001		FY 2002		
	<u>Grade</u>	FTE	Cost	FTE	Cost	
Classified						
Executive Secretary	0034 C	1.0	68,888	1.0	71,855	
Special Projects Coordinator	0827 A	1.0	49,613	1.0	53,190	
Chief Field Investigator	0124 A	1.0	38,322	1.0	41,683	
Field Investigator	0120 A	1.0	29,638	1.0	31,814	
Principal Clerk Typist	0312 A	1.0	24,342	1.0	25,853	
Senior Word Processing Typist	0312 A	4.0	98,695	4.0	105,362	
Subtotal		9.0	309,498	9.0	329,757	
Unclassified						
Chairperson - Parole Board	0841 A	1.0	77,566	1.0	80,979	
Member - Parole Board	0810 F	-	88,334	-	92,249	
Subtotal		1.0	165,900	1.0	173,228	
Turnover			(11,451)		(18,060)	
<b>Total Salaries</b>		10.0	463,947	10.0	484,925	
Benefits						
Retirement			41,057		37,968	
Medical			72,413		80,346	
Medical Benefits Salary Disbursement			351		351	
FICA			35,491		37,096	
Payoll Accrual			-		2,308	
<b>Total Salaries and Benefits</b>		10.0	\$613,259	10.0	\$642,994	
Cost Per FTE Position			61,326		64,299	
Statewide Benefit Assessment			14,566		15,226	
Payroll Costs		10.0	\$627,825	10.0	\$658,220	

# Department of Corrections Parole Board

	FY 2001		FY 2002		
	<u>Grade</u>	FTE	Cost	FTE	Cost
Purchased Services					
Medical Services			40,000		40,000
			<i>,</i>		,
Educational/Professional Services			12,707		9,000
Management/ConsultantServices			26,000		10,000
Special Clerical Services			8,659		8,659
Miscellaneous Special Services			500		500
Total			\$87,866		\$68,159
<b>Total Personnel</b>		10.0	\$715,691	10.0	\$726,379
Distribution by Source of Funds					
General Revenue		10.0	703,984	10.0	718,379
Federal Funds		-	11,707	-	8,000
Total: All Funds		10.0	\$715,691	10.0	\$726,379

		FY 2001		FY 2	2002
	Grade	FTE	Cost	FTE	Cost
Classified					
Physician Extender	0659 A	1.0	82,039	1.0	85,653
Correctional Officer - Hospital Supervise	0655 A	3.0	190,429	3.0	202,289
Medical Program Director	0154 A	1.0	117,308	1.0	128,600
Correctional Officer - Hospital II	0651 A	18.0	896,111	18.0	952,282
Chief of Dental Services	0144 A	1.0	92,197	1.0	98,917
Associate Director - Special Projects	0143 A	1.0	92,337	1.0	97,881
Associate Director - Classification	0140 A	1.0	79,921	1.0	83,382
Deputy Warden	0140 A	10.0	774,059	10.0	801,704
Director - General Nursing Services	0140 A	1.0	80,169	1.0	83,627
Physician I	0740 A	1.0	83,536	1.0	88,139
Physician II	0740 A	4.0	324,383	4.0	339,848
Assoc. Director - Facilities & Maintenan	0139 A	1.0	75,435	1.0	78,645
Hospital Administrator	0139 A	1.0	77,945	1.0	81,302
Clinical Dental Services Coordinator	0138 A	1.0	75,005	1.0	78,348
Administrator - Education Services	0136 A	1.0	62,483	1.0	65,253
Marshal	0135 A	1.0	55,740	1.0	58,196
Associate Director - Food Services	0134 A	1.0	57,334	1.0	59,719
Professional Services Coordinator	0134 A	1.0	56,439	1.0	58,923
State Buildings & Grounds Coordinator	0134 A	1.0	50,502	1.0	52,741
Counseling Services Coordinator	0132 A	1.0	61,414	1.0	64,007
Substance Abuse Coordinator	0132 A	1.0	59,590	1.0	62,138
Principal Planner	0131 A	2.0	88,081	2.0	95,706
Public Health Education Specialist	0131 A	5.0	252,864	5.0	265,175
Chief Deputy Marshal	0631 A	1.0	81,122	1.0	84,679
Chief of Administrative Services	0130 A	1.0	56,189	1.0	58,686
Chief of Security	0130 A	1.0	48,318	1.0	52,016
Intake Services Coordinator	0130 A	1.0	55,183	1.0	57,540
Environmental Health Coordinator	0330 A	2.0	102,586	2.0	107,064
Correctional Officer - Captain	0630 A	22.0	1,405,387	22.0	1,469,018
Assistant Chief Distribution Officer	0128 A	1.0	51,420	1.0	53,654
Chief - Construction & Maintenance	0128 A	1.0	38,816	1.0	41,981
Project Manager	0128 A	1.0	49,643	1.0	53,298
Correctional Investigator II	0628 A	1.0	56,141	1.0	58,614
Medical Records Administrator	0628 A	1.0	56,989	1.0	59,499
Records & ID Officer - Captain	0628 A	3.0	154,753	3.0	161,522
Work Rehabilitation Program Supervisor	0628 A	2.0	99,922	2.0	104,258

$ \begin{array}{c c c c c c c c c c c c c c c c c c c $			FY 2001		FY	2002
$\begin{array}{c c c c c c c c c c c c c c c c c c c $		Grade	FTE	Cost	FTE	Cost
Clinical Social Worker 0327 J 5.0 222,710 5.0 234,488   Parole Coordinator 0327 C 1.0 52,382 1.0 54,660   Pharmacist 0327 A 1.0 39,406 1.0 42,869   Deputy Marshal - Captain 0627 A 1.0 55,499 1.0 59,812   Security Specialist 0126 A 4.0 170,570 4.0 181,515   Classification Counselor 0326 J 3.0 147,072 3.0 155,003   Chief of Motor Pool and Maintenance 0626 A 1.0 54,486 1.0 56,888   Correctional Officer - Lieutenant 0625 A 3.0 178,484 3.0 188,750   Correctional Investigator I 0624 A 7.0 32,0713 7.0 337,740   Correctional Officer - Hospital 0624 A 3.0 144,8193 32.0 1,515,637   Correctional Officer - Hospital 0624 A 3.0 137,272 3.0 145,864   Records & ID Officer - Lieutenant 0623 A	Adult Counselor	0327 J	28.0	1,261,160	28.0	1,336,762
Parole Coordinator 0327 C 1.0 52,382 1.0 54,660   Pharmacist 0327 A 1.0 39,406 1.0 42,869   Deputy Marshal - Captain 0627 A 1.0 57,499 1.0 59,711   Supervisor of Food Services 0627 A 1.0 57,333 1.0 59,812   Security Specialist 0126 A 4.0 170,570 4.0 181,515   Classification Counselor 0326 J 3.0 147,072 3.0 155,003   Chrief of Motor Pool and Maintenance 0626 A 1.0 54,486 1.0 56,888   Correctional Officer - Lieutenant 0625 A 3.0 178,484 3.0 188,750   Correctional Officer - Hospital 0624 A 32.0 1,443,193 32.0 1,515,637   Correctional Officer - Steward 0624 A 32.0 1,448,430 188,750   Maintenance Superintendent 0624 A 3.0 1443,193 32.0 1,515,637   Correctional Officer - Lieutenant 0624 A 3.0 </td <td>Clincial Psychologist</td> <td>0327 J</td> <td>5.0</td> <td>249,707</td> <td>5.0</td> <td>265,417</td>	Clincial Psychologist	0327 J	5.0	249,707	5.0	265,417
$\begin{array}{llllllllllllllllllllllllllllllllllll$	Clinical Social Worker	0327 J	5.0	222,710	5.0	234,488
$\begin{array}{llllllllllllllllllllllllllllllllllll$	Parole Coordinator	0327 C	1.0	52,382	1.0	54,660
$\begin{array}{cccccccccccccccccccccccccccccccccccc$	Pharmacist	0327 A	1.0	39,406	1.0	42,869
Security Specialist0126 A4.0170,5704.0181,515Classification Counselor0326 J3.0147,0723.0155,003Chief of Motor Pool and Maintenance0626 A1.054,4861.056,888Correctional Officer - Lieutenant0626 A65.03,395,82265.03,555,757Deputy Marshal - Lieutenant0624 A7.0320,7137.0337,740Correctional Investigator I0624 A7.0320,7137.0337,740Correctional Officer - Hospital0624 A32.01,443,19332.01,515,637Correctional Officer - Steward0624 A3.0137,2723.0145,864Records & ID Officer - Lieutenant0624 A3.0137,2723.0145,864Records & ID Officer - Lieutenant0623 A1.047,0731.049,684Electrician Supervisor0322 C1.035,2761.036,829Plumber Supervisor0322 G1.032,9861.035,449Assistant Administrative Officer0621 A1.038,7381.040,446Correctional Officer0621 A1.036,1531.038,776Deputy Marshal0621 A1.036,1531.038,776Correctional Officer0621 A1.036,1531.038,786Correctional Officer0621 A85.01.604,93935.01,721,852Building Maintenance Supervisor0320 A1.036,153 <td>Deputy Marshal - Captain</td> <td>0627 A</td> <td>1.0</td> <td>55,499</td> <td>1.0</td> <td>59,711</td>	Deputy Marshal - Captain	0627 A	1.0	55,499	1.0	59,711
$\begin{array}{llllllllllllllllllllllllllllllllllll$	Supervisor of Food Services	0627 A	1.0	57,333	1.0	59,812
$\begin{array}{c c c c c c c c c c c c c c c c c c c $	Security Specialist	0126 A	4.0	170,570	4.0	181,515
$\begin{array}{c} \mbox{Correctional Officer - Lieutenant} & 0626 A & 65.0 & 3,395,822 & 65.0 & 3,555,757 \\ \mbox{Deputy Marshal - Lieutenant} & 0625 A & 3.0 & 178,484 & 3.0 & 188,750 \\ \mbox{Correctional Investigator I} & 0624 A & 7.0 & 320,713 & 7.0 & 337,740 \\ \mbox{Correctional Officer - Hospital} & 0624 A & 32.0 & 1,443,193 & 32.0 & 1,515,637 \\ \mbox{Correctional Officer - Steward} & 0624 A & 25.0 & 1,189,831 & 25.0 & 1,248,430 \\ \mbox{Maintenance Superintendent} & 0624 A & 3.0 & 137,272 & 3.0 & 145,864 \\ \mbox{Records & ID Officer - Lieutenant} & 0624 A & 4.0 & 199,097 & 4.0 & 208,089 \\ \mbox{Deputy Marshal - Sergeant} & 0623 A & 1.0 & 47,073 & 1.0 & 49,684 \\ \mbox{Electrician Supervisor} & 0322 C & 1.0 & 35,276 & 1.0 & 36,829 \\ \mbox{Plumber Supervisor} & 0322 G & 1.0 & 32,986 & 1.0 & 35,449 \\ \mbox{Assistant Administrative Officer} & 0621 A & 1.0 & 38,738 & 1.0 & 40,446 \\ \mbox{Correctional Officer} & 0621 A & 1.0 & 38,738 & 1.0 & 40,446 \\ \mbox{Correctional Officer} & 0621 A & 35.0 & 1,604,939 & 35.0 & 1,721,852 \\ \mbox{Building Maintenance Supervisor} & 0320 A & 5.0 & 169,401 & 5.0 & 180,496 \\ \mbox{Carpenter Supervisor} & 0320 A & 1.0 & 30,922 & 1.0 & 33,348 \\ \mbox{Steamfitter Supervisor} & 0320 A & 1.0 & 30,922 & 1.0 & 33,348 \\ \mbox{Steamfitter Supervisor} & 0320 A & 1.0 & 30,922 & 1.0 & 33,348 \\ \mbox{Steamfitter Supervisor} & 0320 A & 1.0 & 28,612 & 1.0 & 30,607 \\ \mbox{Librarian} & 0620 A & 3.0 & 106,623 & 3.0 & 107,815 \\ \mbox{Senior X-Ray Technician} & 0620 A & 1.0 & 42,375 & 1.0 & 44,855 \\ \mbox{Deputy Marshal - Trainee} & 0619 A & 2.0 & 33,716 & 2.0 & 34,727 \\ \mbox{Executive Assistant} & 0118 A & 2.0 & 63,272 & 2.0 & 65,035 \\ \mbox{Electrician} & 0318 G & 3.0 & 88,815 & 3.0 & 92,733 \\ \mbox{Fire Safety Technician} & 0318 A & 1.0 & 34,667 & 1.0 & 36,188 \\ \mbox{Plumber} & 0318 G & 2.0 & 60,165 & 2.0 & 62,814 \\ \end{tabular}$	Classification Counselor	0326 J	3.0	147,072	3.0	155,003
$\begin{array}{c c c c c c c c c c c c c c c c c c c $	Chief of Motor Pool and Maintenance	0626 A	1.0	54,486	1.0	56,888
$\begin{array}{llllllllllllllllllllllllllllllllllll$	Correctional Officer - Lieutenant	0626 A	65.0	3,395,822	65.0	3,555,757
$\begin{array}{cccccccccccccccccccccccccccccccccccc$	Deputy Marshal - Lieutenant	0625 A	3.0	178,484	3.0	188,750
Correctional Officer - Steward $0624$ A $25.0$ $1,189,831$ $25.0$ $1,248,430$ Maintenance Superintendent $0624$ A $3.0$ $137,272$ $3.0$ $145,864$ Records & ID Officer - Lieutenant $0624$ A $4.0$ $199,097$ $4.0$ $208,089$ Deputy Marshal - Sergeant $0623$ A $3.0$ $146,676$ $3.0$ $153,136$ Office Manager $0623$ A $1.0$ $47,073$ $1.0$ $49,684$ Electrician Supervisor $0322$ C $1.0$ $35,276$ $1.0$ $36,829$ Plumber Supervisor $0322$ G $1.0$ $32,986$ $1.0$ $35,449$ Assistant Administrative Officer $0621$ A $1.0$ $38,738$ $1.0$ $40,446$ Correctional Officer $0621$ A $863.0$ $33,599,035$ $860.0$ $35,820,809$ Deputy Marshal $0621$ A $35.0$ $1,604,939$ $35.0$ $1,721,852$ Building Maintenance Supervisor $0320$ A $5.0$ $169,401$ $5.0$ $180,496$ Carpenter Supervisor $0320$ A $1.0$ $30,922$ $1.0$ $33,348$ Steamfitter Supervisor $0320$ A $1.0$ $28,612$ $1.0$ $30,607$ Librarian $0620$ A $3.0$ $106,623$ $3.0$ $107,815$ Senior X-Ray Technician $0620$ A $3.0$ $106,623$ $3.0$ $107,815$ Deputy Marshal - Trainee $0619$ A $2.0$ $33,716$ $2.0$ $63,0372$ Deputy Marshal - Trainee $0619$ A $2.0$ $33,716$ <	Correctional Investigator I	0624 A	7.0	320,713	7.0	337,740
Maintenance Superintendent $0624$ A $3.0$ $137,272$ $3.0$ $145,864$ Records & ID Officer - Lieutenant $0624$ A $4.0$ $199,097$ $4.0$ $208,089$ Deputy Marshal - Sergeant $0623$ A $3.0$ $146,676$ $3.0$ $153,136$ Office Manager $0623$ A $1.0$ $47,073$ $1.0$ $49,684$ Electrician Supervisor $0322$ C $1.0$ $35,276$ $1.0$ $36,829$ Plumber Supervisor $0322$ G $1.0$ $32,986$ $1.0$ $35,449$ Assistant Administrative Officer $0621$ A $1.0$ $38,738$ $1.0$ $40,446$ Correctional Officer $0621$ A $35.0$ $1,604,939$ $35.0$ $1,721,852$ Building Maintenance Supervisor $0320$ A $5.0$ $169,401$ $5.0$ $180,496$ Carpenter Supervisor $0320$ A $1.0$ $36,153$ $1.0$ $38,776$ Locksmith II $0320$ A $1.0$ $30,922$ $1.0$ $33,348$ Steamfitter Supervisor $0320$ A $1.0$ $28,612$ $1.0$ $30,607$ Librarian $0620$ A $3.0$ $106,623$ $3.0$ $107,815$ Senior X-Ray Technician $0620$ A $1.0$ $42,375$ $1.0$ $44,855$ Deputy Marshal - Trainee $0619$ A $2.0$ $33,716$ $2.0$ $34,727$ Executive Assistant $0118$ A $2.0$ $63,272$ $2.0$ $65,035$ Electrician $0318$ G $3.0$ $61,081$ $2.0$ $64,676$ L	Correctional Officer - Hospital	0624 A	32.0	1,443,193	32.0	1,515,637
Records & ID Officer - Lieutenant $0624$ A $4.0$ $199,097$ $4.0$ $208,089$ Deputy Marshal - Sergeant $0623$ A $3.0$ $146,676$ $3.0$ $153,136$ Office Manager $0623$ A $1.0$ $47,073$ $1.0$ $49,684$ Electrician Supervisor $0322$ C $1.0$ $35,276$ $1.0$ $36,829$ Plumber Supervisor $0322$ G $1.0$ $32,986$ $1.0$ $35,449$ Assistant Administrative Officer $0621$ A $1.0$ $38,738$ $1.0$ $40,446$ Correctional Officer $0621$ A $863.0$ $33,599,035$ $860.0$ $35,820,809$ Deputy Marshal $0621$ A $35.0$ $1,604,939$ $35.0$ $1,721,852$ Building Maintenance Supervisor $0320$ A $5.0$ $169,401$ $5.0$ $180,496$ Carpenter Supervisor $0320$ A $1.0$ $36,153$ $1.0$ $38,776$ Locksmith II $0320$ A $1.0$ $30,922$ $1.0$ $33,348$ Steamfitter Supervisor $0320$ A $1.0$ $28,612$ $1.0$ $30,607$ Librarian $0620$ A $3.0$ $106,623$ $3.0$ $107,815$ Senior X-Ray Technician $0620$ A $1.0$ $42,375$ $1.0$ $44,855$ Deputy Marshal - Trainee $0619$ A $2.0$ $33,716$ $2.0$ $34,727$ Executive Assistant $0118$ A $2.0$ $63,272$ $2.0$ $65,035$ Electrician $0318$ G $3.0$ $88,815$ $3.0$ $92,733$ Fir	Correctional Officer - Steward	0624 A	25.0	1,189,831	25.0	1,248,430
$\begin{array}{cccccccccccccccccccccccccccccccccccc$	Maintenance Superintendent	0624 A	3.0	137,272	3.0	145,864
Office Manager0623 A1.047,0731.049,684Electrician Supervisor0322 C1.035,2761.036,829Plumber Supervisor0322 G1.032,9861.035,449Assistant Administrative Officer0621 A1.038,7381.040,446Correctional Officer0621 A863.033,599,035860.035,820,809Deputy Marshal0621 A35.01,604,93935.01,721,852Building Maintenance Supervisor0320 A5.0169,4015.0180,496Carpenter Supervisor0320 A1.036,1531.038,776Locksmith II0320 A1.030,9221.033,348Steamfitter Supervisor0320 A1.028,6121.030,607Librarian0620 A3.0106,6233.0107,815Senior X-Ray Technician0619 A2.033,7162.034,727Executive Assistant0118 A2.063,2722.065,035Electrician0318 G3.088,8153.092,733Fire Safety Technician0318 A1.034,6671.036,188Plumber0318 G2.060,1652.062,814	Records & ID Officer - Lieutenant	0624 A	4.0	199,097	4.0	208,089
Electrician Supervisor0322 C1.035,2761.036,829Plumber Supervisor0322 G1.032,9861.035,449Assistant Administrative Officer0621 A1.038,7381.040,446Correctional Officer0621 A863.033,599,035860.035,820,809Deputy Marshal0621 A35.01,604,93935.01,721,852Building Maintenance Supervisor0320 A5.0169,4015.0180,496Carpenter Supervisor0320 A1.036,1531.038,776Locksmith II0320 A1.030,9221.033,348Steamfitter Supervisor0320 A1.028,6121.030,607Librarian0620 A3.0106,6233.0107,815Senior X-Ray Technician0620 A1.042,3751.044,855Deputy Marshal - Trainee0619 A2.033,7162.034,727Executive Assistant0118 A2.063,2722.065,035Electrician0318 G3.088,8153.092,733Fire Safety Technician0318 A2.061,0812.064,676Landscape Technician0318 G2.060,1652.062,814	Deputy Marshal - Sergeant	0623 A	3.0	146,676	3.0	153,136
Plumber Supervisor0322 G1.032,9861.035,449Assistant Administrative Officer0621 A1.038,7381.040,446Correctional Officer0621 A863.033,599,035860.035,820,809Deputy Marshal0621 A35.01,604,93935.01,721,852Building Maintenance Supervisor0320 A5.0169,4015.0180,496Carpenter Supervisor0320 A1.036,1531.038,776Locksmith II0320 A1.030,9221.033,348Steamfitter Supervisor0320 A1.028,6121.030,607Librarian0620 A3.0106,6233.0107,815Senior X-Ray Technician0620 A1.042,3751.044,855Deputy Marshal - Trainee0619 A2.033,7162.034,727Executive Assistant0118 A2.063,2722.065,035Electrician0318 G3.088,8153.092,733Fire Safety Technician0318 A1.034,6671.036,188Plumber0318 G2.060,1652.062,814	Office Manager	0623 A	1.0	47,073	1.0	49,684
Assistant Administrative Officer0621 A1.038,7381.040,446Correctional Officer0621 A863.033,599,035860.035,820,809Deputy Marshal0621 A35.01,604,93935.01,721,852Building Maintenance Supervisor0320 A5.0169,4015.0180,496Carpenter Supervisor0320 A1.036,1531.038,776Locksmith II0320 A1.030,9221.033,348Steamfitter Supervisor0320 A1.028,6121.030,607Librarian0620 A3.0106,6233.0107,815Senior X-Ray Technician0620 A1.042,3751.044,855Deputy Marshal - Trainee0619 A2.033,7162.034,727Executive Assistant0118 A2.063,2722.065,035Electrician0318 G3.088,8153.092,733Fire Safety Technician0318 A1.034,6671.036,188Plumber0318 G2.060,1652.062,814	Electrician Supervisor	0322 C	1.0	35,276	1.0	36,829
Correctional Officer0621 A863.033,599,035860.035,820,809Deputy Marshal0621 A35.01,604,93935.01,721,852Building Maintenance Supervisor0320 A5.0169,4015.0180,496Carpenter Supervisor0320 A1.036,1531.038,776Locksmith II0320 A1.030,9221.033,348Steamfitter Supervisor0320 A1.028,6121.030,607Librarian0620 A3.0106,6233.0107,815Senior X-Ray Technician0620 A1.042,3751.044,855Deputy Marshal - Trainee0619 A2.033,7162.034,727Executive Assistant0118 A2.063,2722.065,035Electrician0318 G3.088,8153.092,733Fire Safety Technician0318 A1.034,6671.036,188Plumber0318 G2.060,1652.062,814	Plumber Supervisor	0322 G	1.0	32,986	1.0	35,449
Deputy Marshal0621 A35.01,604,93935.01,721,852Building Maintenance Supervisor0320 A5.0169,4015.0180,496Carpenter Supervisor0320 A1.036,1531.038,776Locksmith II0320 A1.030,9221.033,348Steamfitter Supervisor0320 A1.028,6121.030,607Librarian0620 A3.0106,6233.0107,815Senior X-Ray Technician0620 A1.042,3751.044,855Deputy Marshal - Trainee0619 A2.033,7162.034,727Executive Assistant0118 A2.063,2722.065,035Electrician0318 G3.088,8153.092,733Fire Safety Technician0318 A1.034,6671.036,188Plumber0318 G2.060,1652.062,814	Assistant Administrative Officer	0621 A	1.0	38,738	1.0	40,446
Building Maintenance Supervisor0320 A5.0169,4015.0180,496Carpenter Supervisor0320 A1.036,1531.038,776Locksmith II0320 A1.030,9221.033,348Steamfitter Supervisor0320 A1.028,6121.030,607Librarian0620 A3.0106,6233.0107,815Senior X-Ray Technician0620 A1.042,3751.044,855Deputy Marshal - Trainee0619 A2.033,7162.034,727Executive Assistant0118 A2.063,2722.065,035Electrician0318 G3.088,8153.092,733Fire Safety Technician0318 A1.034,6671.036,188Plumber0318 G2.060,1652.062,814	Correctional Officer	0621 A	863.0	33,599,035	860.0	35,820,809
Carpenter Supervisor0320 A1.036,1531.038,776Locksmith II0320 A1.030,9221.033,348Steamfitter Supervisor0320 A1.028,6121.030,607Librarian0620 A3.0106,6233.0107,815Senior X-Ray Technician0620 A1.042,3751.044,855Deputy Marshal - Trainee0619 A2.033,7162.034,727Executive Assistant0118 A2.063,2722.065,035Electrician0318 G3.088,8153.092,733Fire Safety Technician0318 A2.061,0812.064,676Landscape Technician0318 G2.060,1652.062,814	Deputy Marshal	0621 A	35.0	1,604,939	35.0	1,721,852
Locksmith II0320 A1.030,9221.033,348Steamfitter Supervisor0320 A1.028,6121.030,607Librarian0620 A3.0106,6233.0107,815Senior X-Ray Technician0620 A1.042,3751.044,855Deputy Marshal - Trainee0619 A2.033,7162.034,727Executive Assistant0118 A2.063,2722.065,035Electrician0318 G3.088,8153.092,733Fire Safety Technician0318 A2.061,0812.064,676Landscape Technician0318 G2.060,1652.062,814	Building Maintenance Supervisor	0320 A	5.0	169,401	5.0	180,496
Steamfitter Supervisor0320 A1.028,6121.030,607Librarian0620 A3.0106,6233.0107,815Senior X-Ray Technician0620 A1.042,3751.044,855Deputy Marshal - Trainee0619 A2.033,7162.034,727Executive Assistant0118 A2.063,2722.065,035Electrician0318 G3.088,8153.092,733Fire Safety Technician0318 A2.061,0812.064,676Landscape Technician0318 G2.060,1652.062,814	Carpenter Supervisor	0320 A	1.0	36,153	1.0	38,776
Librarian0620 A3.0106,6233.0107,815Senior X-Ray Technician0620 A1.042,3751.044,855Deputy Marshal - Trainee0619 A2.033,7162.034,727Executive Assistant0118 A2.063,2722.065,035Electrician0318 G3.088,8153.092,733Fire Safety Technician0318 A2.061,0812.064,676Landscape Technician0318 G2.060,1652.062,814	Locksmith II	0320 A	1.0	30,922	1.0	33,348
Senior X-Ray Technician0620 A1.042,3751.044,855Deputy Marshal - Trainee0619 A2.033,7162.034,727Executive Assistant0118 A2.063,2722.065,035Electrician0318 G3.088,8153.092,733Fire Safety Technician0318 A2.061,0812.064,676Landscape Technician0318 A1.034,6671.036,188Plumber0318 G2.060,1652.062,814	Steamfitter Supervisor	0320 A	1.0	28,612	1.0	30,607
Deputy Marshal - Trainee0619 A2.033,7162.034,727Executive Assistant0118 A2.063,2722.065,035Electrician0318 G3.088,8153.092,733Fire Safety Technician0318 A2.061,0812.064,676Landscape Technician0318 A1.034,6671.036,188Plumber0318 G2.060,1652.062,814	Librarian	0620 A	3.0	106,623	3.0	107,815
Executive Assistant0118 A2.063,2722.065,035Electrician0318 G3.088,8153.092,733Fire Safety Technician0318 A2.061,0812.064,676Landscape Technician0318 A1.034,6671.036,188Plumber0318 G2.060,1652.062,814	Senior X-Ray Technician	0620 A	1.0	42,375	1.0	44,855
Electrician0318 G3.088,8153.092,733Fire Safety Technician0318 A2.061,0812.064,676Landscape Technician0318 A1.034,6671.036,188Plumber0318 G2.060,1652.062,814	Deputy Marshal - Trainee	0619 A	2.0	33,716	2.0	34,727
Fire Safety Technician0318 A2.061,0812.064,676Landscape Technician0318 A1.034,6671.036,188Plumber0318 G2.060,1652.062,814	Executive Assistant	0118 A	2.0	63,272	2.0	65,035
Landscape Technician0318 A1.034,6671.036,188Plumber0318 G2.060,1652.062,814	Electrician	0318 G	3.0	88,815	3.0	92,733
Plumber 0318 G 2.0 60,165 2.0 62,814	Fire Safety Technician	0318 A	2.0	61,081	2.0	64,676
	Landscape Technician	0318 A	1.0	34,667	1.0	36,188
	Plumber	0318 G	2.0	60,165	2.0	62,814
Senior Teller 0618 A 1.0 34,938 1.0 36,479	Senior Teller	0618 A	1.0	34,938	1.0	36,479

		FY 2001		FY	2002
	<u>Grade</u>	FTE	Cost	FTE	Cost
Storekeeper	0617 A	10.0	334,216	10.0	352,216
Clerk Secretary	0116 A	1.0	33,733	1.0	35,193
Clerk Secretary	0316 B	1.0	33,307	1.0	35,470
Senior Maintenance Technician	0316 G	18.0	517,272	18.0	549,787
Chief Clerk	0616 A	1.0	33,145	1.0	34,613
Clerk Secretary	0616 A	3.0	98,544	3.0	103,658
Pharmacy Aide	0616 A	1.0	32,656	1.0	34,094
Data Control Clerk	0615 A	6.0	178,802	6.0	189,110
Recreation Leader	0615 A	1.0	29,699	1.0	30,590
Fiscal Clerk	0614 A	5.0	163,876	5.0	171,103
Principal Clerk Stenographer	0113 A	3.0	88,303	3.0	92,400
Senior Word Processing Typist	0112 a	4.0	100,946	4.0	107,732
Maintenance Technician	0312 A	1.0	26,440	1.0	27,611
Senior Word Processing Typist	0312 A	1.0	24,298	1.0	25,803
Dental Assistant	0612 A	3.0	88,268	3.0	92,450
Senior Word Processing Typist	0612 A	4.0	115,091	4.0	121,591
Medical Records Clerk	0611 A	5.0	155,673	5.0	162,572
Data Entry Clerk	0610 A	1.0	29,315	1.0	30,607
Senior Clerk Typist	0609 A	1.0	32,298	1.0	33,781
Senior Clerk	0608 A	1.0	27,212	1.0	28,817
Clerk Typist	0607 A	2.0	55,602	2.0	58,030
Subtotal		1,289.0	\$53,710,686	1,286.0	\$56,995,678
Unclassified					
Assistant Director - Inst. & Operations	0844 A	1.0	99,331	1.0	107,747
Assistant Director - Rehabilitative Servic	0844 A	1.0	104,655	1.0	109,226
Coordinator of Education	0841 A	1.0	47,881	1.0	49,886
Warden	0815 F	5.0	439,623	5.0	461,998
Special Education Director	0837 A	1.0	67,283	1.0	70,244
School Psychologist	0002 A	1.0	60,445	1.0	65,950
Teacher - Academic	0001 A	13.0	782,252	13.0	818,696
Teacher - Academic/ESL	0001 A	1.0	66,228	1.0	68,823
Teacher - Industrial Arts	0001 A	2.0	105,849	2.0	114,052
Teacher - Special Education	0001 A	2.0	133,480	2.0	138,963
Subtotal		28.0	1,907,027	28.0	2,005,585

		FY 2001		FY	FY 2002		
	<u>Grade</u>	FTE	Cost	FTE	Cost		
Overtime			12 205 471		10 757 022		
Turnover			13,395,471		12,757,933		
			(7,910,229)		(8,516,297)		
Briefing Time			1,117,839		1,247,051		
<b>Total Salaries</b>		1,289.0	62,220,794	1,286.0	64,489,950		
Benefits							
Retirement			4,222,141		3,975,235		
Medical			8,758,992		10,087,126		
Medical Benefits Salary Disbursement			45,665		47,536		
FICA			5,093,243		5,854,851		
Contract Stipends			2,199,147		1,763,939		
Retroactive Payments			-		6,000,000		
Holiday Pay			2,046,201		1,934,413		
Payroll Accrual			_,0:0,201		240,020		
Total Salaries and Benefits		1,317.0	\$84,586,183	1,314.0	\$94,393,070		
Cost Per FTE Position			64,226		71,836		
Statewide Benefit Assessment			1,594,095		1,588,457		
Workers' Compensation			103,829		103,869		
Payroll Costs		1,317.0	\$86,284,107	1,314.0	\$96,085,396		
Purchased Services							
Medical Services			1,185,618		1,154,266		
Architect/Engineering Services			1,018,742		1,024,230		
Educational/Professional/Art Services			2,013,783		2,233,512		
Buildings and Grounds Maintenance			303,919		305,695		
Security Services			9,685		6,627		
Legal and Stenographic Services			24,900		-		
Management/Audit Services			32,250		46,102		

		FY	FY 2001		Y 2002	
	<u>Grade</u>	FTE	Cost	FTE	Cost	
Special Clerical Services			86,540		86,923	
University/College Services			68,377		68,988	
Miscellaneous Special Services			1,157,214		1,198,757	
Total			5,901,028		6,125,100	
<b>Total Personnel</b>		1,317.0	92,185,135	1,314.0	102,210,496	
Distribution by Source of Funds						
General Revenue		1,311.0	85,151,646	1,310.0	95,368,207	
Federal Funds		6.0	3,493,545	4.0	3,429,654	
Restricted Receipts		-	3,539,944	-	3,412,635	
<b>Total: All Funds</b>		1,317.0	\$92,185,135	1,314.0	\$102,210,496	

## **Department of Corrections Community Corrections**

		FY 2001		F	Y 2002
	<u>Grade</u>	FTE	Cost	FTE	Cost
Classified					
Associate Director - Community Correc.	0141 A	1.0	76,551	1.0	83,504
Administrator - Community Confinement	0139 A	1.0	63,846	1.0	66,676
Assistant Admin Probation and Parole	0138 A	2.0	147,924	2.0	154,366
Furlough Coordinator	0636 A	1.0	83,500	1.0	87,129
Home Confinement Coordinator	0133 A	1.0	60,682	1.0	63,277
Probation & Parole Supervisor	0032 C	9.0	590,542	9.0	615,706
Deputy Compact Administrator	0031 C	1.0	62,203	1.0	64,851
Senior Probation and Parole Counselor	0031 C	13.0	787,136	13.0	822,803
Principal Planner	0131 A	3.0	137,277	3.0	143,361
Intern Volunteer Coordinator	0029 C	1.0	56,483	1.0	58,948
Probation and Parole Counselor II	0028 C	58.0	3,063,536	58.0	3,213,038
Community Program Counselor	0327 A	5.0	231,063	5.0	243,170
Furlough Officer	0627 A	1.0	56,310	1.0	58,754
Correctional Officer	0621 A	5.0	211,618	5.0	221,103
Probation and Parole Aide	0318 A	10.0	321,664	10.0	341,673
Executive Assistant	0118 A	1.0	31,615	1.0	33,016
Fiscal Clerk	0314 A	1.0	32,193	1.0	33,584
Senior Word Processing Typist	0312 A	16.0	427,802	16.0	450,268
Senior Word Processing Typist	0612 A	2.0	60,800	2.0	63,911
Subtotal		132.0	6,502,745	132.0	6,819,138
Overtime			164,950		172,628
Turnover			(593,135)		(269,217)
Briefing Time			10,065		10,519
<b>Total Salaries</b>		132.0	6,084,625	132.0	6,733,068
Benefits					
Retirement			522,996		513,588
Medical			840,529		983,640
Medical Benefits Salary Disbursement			2,223		2,198
FICA			464,343		513,802
Contract Stipends			2,550		2,575
Holiday Pay			13,930		13,088
Payroll Accrual			-		31,428

## **Department of Corrections Community Corrections**

		]	FY 2001		TY 2002
	<u>Grade</u>	FTE	Cost	FTE	Cost
<b>Total Salaries and Benefits</b>		132.0	7,931,196	132.0	8,793,387
Cost Per FTE Position			60,085		66,617
Statewide Benefit Assessment			185,532		205,663
Workers' Compensation			2,677		2,677
Payroll Costs		132.0	8,119,405	132.0	9,001,727
Purchased Services					
Educational/Professional/Art Services			473,960		828,185
Management/Consultant Services			20,000		20,000
Miscellaneous Special Services			52,866		54,474
University/College Contracted Services			39,495		39,495
Total			\$586,321		\$942,154
<b>Total Personnel</b>		132.0	8,705,726	132.0	9,943,881
Distribution by Source of Funds					
General Revenue		128.0	8,429,155	128.0	9,619,439
Federal Funds		4.0	276,571	4.0	324,442
<b>Total: All Funds</b>		132.0	\$8,705,726	132.0	\$9,943,881

### Department of Corrections Internal Service Programs

		FY 2001		FY 2002	
	<u>Grade</u>	FTE	Cost	FTE	Cost
Classified					
Associate Director - Industries	0137 A	1.0	65,032	1.0	67,915
Chief Distribution Officer	0833 A	1.0	59,004	1.0	61,619
Chief of Administrative Services	0130 A	1.0	54,648	1.0	56,946
Industries General Supervisor	0628 A	3.0	146,964	3.0	154,291
<b>Business Management Officer</b>	0326 B	1.0	42,743	1.0	46,509
Marketing/Sales Manager	0626 A	1.0	44,852	1.0	48,024
Manager Food Processing Plant	0323 C	1.0	41,792	1.0	43,581
Office Manager	0623 A	1.0	46,326	1.0	48,950
Printing Shop Supervisor	0623 A	1.0	46,645	1.0	48,950
Food Service Administrator	0322 C	1.0	40,671	1.0	42,434
Auto Body Shop Supervisor	0622 A	1.0	44,460	1.0	46,474
Furniture/Upholstery Shop Supervisor	0622 A	4.0	174,990	4.0	182,922
Graphic Make Ready Supervisor	0622 A	2.0	83,582	2.0	87,266
Horticulture Shop Supervisor	0622 A	2.0	87,771	2.0	92,177
Garment Shop Supervisor	0621 A	1.0	30,367	1.0	32,593
Janitorial Services Supervisor	0621 A	1.0	43,426	1.0	45,269
Printer	0621 A	1.0	37,124	1.0	38,759
Accountant	0620 A	1.0	41,648	1.0	43,495
Metal Stamp Shop Supervisor	0619 A	1.0	38,740	1.0	40,456
Senior Inspector	0318 A	1.0	34,667	1.0	36,188
Telecommunications Specialist	0318 A	1.0	32,584	1.0	34,028
Storekeeper	0315 A	1.0	31,929	1.0	33,331
Warehouse Supervisor	0315 A	1.0	32,609	1.0	34,040
Fiscal Clerk	0314 A	3.0	88,365	3.0	92,925
Motor Equipment Operator	0613 A	1.0	28,455	1.0	30,155
Warehouse Worker	0311 C	7.0	215,420	7.0	224,185
Data Entry Operator	0610 A	1.0	24,697	1.0	26,421
Senior Clerk Typist	0309 C	2.0	53,055	2.0	56,090
Subtotal		44.0	\$1,712,566	44.0	\$1,795,993
Overtime			551,587		576,529
Turnover			(58,567)		(33,114)
<b>Total Salaries</b>		44.0	\$2,205,586	44.0	\$2,339,408

### **Department of Corrections Internal Service Programs**

		F	Y 2001	FY 2002		
	<u>Grade</u>	FTE	Cost	FTE	Cost	
Domo@4a						
Benefits Retirement			146,638		138,305	
Medical			275,127		312,684	
Medical Benefits Salary Disbursement			2,002		2,002	
FICA			168,726		178,964	
Contract Stipends			10,687		10,687	
Holiday Pay			12,302		11,689	
Accrual			-		8,382	
<b>Total Salaries and Benefits</b>		44.0	\$2,821,068	44.0	\$3,002,121	
Cost Per FTE Position			48,964		68,230	
Statewide Benefit Assessment			51,936		55,354	
Payroll Costs		44.0	\$2,873,004	44.0	\$3,057,475	
Purchased Services						
Medical Services			2,982		3,011	
Buildings and Grounds Maintenance			22,114		22,334	
Security Services			515		520	
Management/Consultant Services			120,629		121,835	
Miscellaneous Special Services			144,226		145,652	
Total			\$290,466		\$293,352	
<b>Total Personnel</b>		44.0	\$3,163,470	44.0	\$3,350,827	
Distribution by Source of Funds						
Internal Service Funds		44.0	3,163,470	44.0	3,350,827	
Total: All Funds		44.0	\$3,163,470	44.0	\$3,350,827	

## Judicial Department Agency Summary

	FY 2001			FY 2002		
	FTE	Cost	FTE	Cost		
Distribution by Category						
Classified	26.5	956,889	26.5	1,015,585		
Unclassified	673.5	33,671,549	673.5	35,349,534		
Overtime		213,132		137,386		
Turnover		(1,348,144)		(1,814,186)		
Total Salaries	700.0	\$33,493,426	700.0	\$34,688,319		
Benefits						
Retirement		3,559,745		3,486,895		
Medical		4,643,844		5,070,552		
Medical Benefits Salary Disbursement		42,276		42,666		
FICA		2,367,803		2,440,628		
Payroll Accrual		-		166,767		
<b>Total Salaries and Benefits</b>	700.0	\$44,107,094	700.0	\$45,895,827		
Cost Per FTE Position		63,010		65,565		
Statewide Benefit Assessment		1,044,986		1,084,903		
Payroll Costs	700.0	\$45,152,080	700.0	\$46,980,730		
Purchased Services						
Medical Services		165,144		165,144		
Architect/Engineering Services		15,000		15,000		
Educational/Professional/Art Services		91,000		91,000		
Buildings and Grounds Maintenance		620,000		620,000		
Security Services		90,767		90,116		
Legal Services		1,572,200		1,574,200		
Management/Audit Services		272,501		1,590,178		
Special Clerical Services		258,374		261,051		
Miscellaneous Special Services		679,442		360,325		
Total		\$3,764,428		\$4,767,014		

## Judicial Department Agency Summary

	FY 2001		FY 2002	
	FTE	Cost	FTE	Cost
Total Personnel	700.0	\$48,916,508	700.0	\$51,747,744
Distribution by Source of Funds				
General Revenue	594.0	41,337,656	608.9	43,588,238
Federal Funds	40.6	2,675,867	26.5	3,059,297
Restricted Receipts	65.4	4,902,985	64.6	5,100,209
Total: All Funds	700.0	\$48,916,508	700.0	\$51,747,744

		FY 2001		FY 2002	
	<b>Grade</b>	FTE	Cost	FTE	Cost
Classified					
Asst. Building & Grounds Officer	824	1.0	41,507	1.0	45,523
Building Superintendent	318	4.0	125,024	4.0	133,487
Building Maintenance Supervisor	318G	1.0	28,649	1.0	29,945
Sr. Janitor	312	4.0	117,146	4.0	125,094
Janitor	309	4.0	95,896	4.0	101,173
Elevator Operator	305	0.5	12,905	0.5	13,488
Subtotal		14.5	\$421,127	14.5	\$448,710
Unclassified					
Chief Justice	840F	1.0	158,966	1.0	166,155
Associate Justice	839F	4.0	553,979	4.0	579,030
General Magistrate	834F	1.0	101,659	1.0	106,257
State Court Administrator	847	1.0	116,896	1.0	122,133
Associate Administrator, State Courts	844	1.0	104,857	1.0	109,566
Chief Disciplinary Counsel	844	1.0	99,971	1.0	104,493
Executive Director RIJSS	842	1.0	95,248	1.0	99,508
Admin. Assistant to Chief Justice	841	1.0	90,631	1.0	94,729
Director (Warrant Squad)	841	1.0	84,846	1.0	92,714
Asst. Director Policy Office	839	1.0	83,898	1.0	89,500
Finance Administration (Mgr)	839	1.0	81,195	1.0	84,867
Asst Admin/Human Resources	838	1.0	82,016	1.0	85,652
Assistant Director Policy Office	838	1.0	74,075	1.0	77,425
Sr. Policy Associate	838	1.0	79,882	1.0	85,224
Executive Assistant for Administration	838	1.0	90,883	1.0	94,859
Assistant Administrator Policy & Programs	837	1.0	77,522	1.0	80,990
General Counsel	837	1.0	73,498	1.0	76,641
Clerk (Providence City)	837	1.0	79,327	1.0	82,768
Deputy Disciplinary Counsel	837	1.0	67,279	1.0	70,322
Executive Assistant	136	1.0	74,447	1.0	79,367
Director of Consumer Protection/Educ. Prgm	835	1.0	67,923	1.0	70,871
Chief, Staff Attorney	835	1.0	71,619	1.0	74,692
Deputy Administrator/Clerk	834	1.0	70,279	1.0	73,403
Policy Analyst	133	1.0	69,182	1.0	72,173
Software Support Specialist	833	3.0	178,136	3.0	198,836
Software Support Specialist	133	1.0	55,741	1.0	58,261
Exec. Director/Executive Administrator	831	1.0	61,362	1.0	64,103

		FY 2001		FY 2002	
	<b>Grade</b>	FTE	Cost	FTE	Cost
Principal Programmer	G31	1.0	67,365	1.0	70,382
Sr. Policy Analyst/Public Info	131	1.0	60,409	1.0	62,931
Confidential Investigator	831	1.0	56,921	1.0	59,496
Asst. Disc. Counsel	831	3.0	170,754	3.0	178,322
Court Facilities Coordinator	130	1.0	61,538	1.0	64,211
Projects Manager	830	1.0	56,805	1.0	59,250
Projects Manager	130	2.0	109,674	2.0	118,646
Staff Attorney II	830	0.6	30,065	0.6	32,572
Staff Attorney	829	1.2	73,733	1.2	77,067
Operations Maintenance Coord.	829	2.0	108,922	2.0	113,847
Special Assistant	829	1.0	55,060	1.0	57,549
Special Projects Coordinator	G27	2.0	111,450	2.0	116,267
Program Manager	828	2.0	104,326	2.0	110,706
Task Force Agent/Inspector	828	6.0	291,045	6.0	304,207
Prn Plnng & Programming Specialist	G28	1.0	58,763	1.0	61,402
Supv. Employee Relations Officer	828	1.0	55,630	1.0	58,121
Coordiantor, Special Projects	827	1.0	52,008	1.0	54,294
Special Projects Coordinator	127	1.0	48,711	1.0	53,228
Deputy Law Librarian	126	2.0	103,175	2.0	107,523
Associate Executive Assistant	826	5.0	222,311	5.0	238,196
Project Coordinator	126	1.0	49,998	1.0	52,259
Project Coordinator	826	1.0	50,340	1.0	52,595
Principal Project Manager	126	1.0	48,457	1.0	52,847
Research Attorney	825	2.0	85,737	2.0	91,878
Principal Administrative Clerk	125	2.0	94,037	2.0	100,197
Office Manager	124	2.0	89,341	2.0	95,516
Office Manager	824	1.0	46,088	1.0	48,172
Executive Secretary	823	1.0	45,575	1.0	47,615
Sr. Management Analyst	123	1.0	44,981	1.0	46,917
Confidential Secretary	822	1.0	32,517	1.0	35,052
Sr. Administrative Aide	121	4.0	150,223	4.0	159,814
Law Clerk	821	21.0	717,420	21.0	749,863
Executive Secretary	821	2.0	81,670	2.0	85,341
Operations Technician	121	2.0	67,479	2.0	71,436
Legal Assistant	120	1.0	41,466	1.0	43,221
Prod. Systems Specialist	120	1.0	36,246	1.0	39,628
Records Custodian/Documents Dist (St Lbry)	118	1.0	34,457	1.0	37,652

		F	Y 2001	FY 2002	
	<b>Grade</b>	FTE	Cost	FTE	Cost
Senior Administrative Aide	117	2.0	68,993	2.0	72,072
Senior Administrative Aide	817	1.0	33,401	1.0	36,497
Confidential Secretary	817	2.0	62,245	2.0	66,647
Administrative Aide	116	1.0	32,706	1.0	35,236
Investigator	115	1.0	32,847	1.0	34,333
Investigator	815	1.0	27,170	1.0	30,382
Archives & Records Management Aide	115	1.0	27,683	1.0	29,855
Administrative Assistant II	815	1.0	32,271	1.0	33,679
Administrative Assistant II	115	1.5	48,823	1.4	52,512
Central Registry Clerk	114	2.0	54,348	2.0	57,334
Gen. Operations Assistant	114	1.0	26,071	1.0	27,732
Secretary	114	1.0	30,024	1.0	31,332
Data Entry Supervisor	G12	2.0	58,060	2.0	61,166
Principal Clerk Typist	110	1.5	45,201	1.5	47,224
Administrative Aide	110	1.0	24,762	1.0	26,541
Rec. Clerk/Data Entry Operator	110	1.0	23,961	1.0	25,444
Clerk Typist	805	1.0	22,654	1.0	23,677
Clerical (summer)		-	-	0.1	1,100
Subtotal		134.8	\$7,111,234	134.8	\$7,495,522
Overtime			45,950		45,271
Turnover			(466,154)		(518,400)
<b>Total Salaries</b>		149.3	\$7,112,157	149.3	\$7,471,103
Benefits					
Retirement			737,116		753,511
Medical			964,171		1,069,934
Medical Benefits Salary Disbursement			17,680		17,680
FICA			530,846		557,105
Payroll Accrual			-		36,211
<b>Total Salaries and Benefits</b>		149.3	\$9,361,970	149.3	\$9,905,544
Cost Per FTE Position			62,706		66,347

		FY 2001		FY 2002	
	<u>Grade</u>	FTE	Cost	FTE	Cost
Statewide Benefit Assessment			221,878		233,172
Payroll Costs		149.3	\$9,583,848	149.3	\$10,138,716
Purchased Services					
Medical Services			104,144		104,144
Architect/Engineering Services			15,000		15,000
Educational/Professional/Art Services			8,500		8,500
Building and Grounds Maintenance			620,000		620,000
Security Services			57,000		57,000
Legal Services			1,562,000		1,564,000
Management/Audit Services			2,000		2,000
Special Clerical Services			85,874		87,000
Miscellaneous Special Services			57,470		30,000
Total			\$2,511,988		\$2,487,644
<b>Total Personnel</b>		149.3	\$12,095,836	149.3	\$12,626,360
Distribution by Source of Funds					
General Revenue		139.4	11,295,173	139.7	11,817,627
Federal Funds		2.0	158,488	1.6	134,144
Restricted Receipts		7.9	642,175	8.0	674,589
<b>Total: All Funds</b>		149.3	\$12,095,836	149.3	\$12,626,360

## Judicial Department Superior Court

		FY 2001		FY 2002	
	<b>Grade</b>	FTE	Cost	FTE	Cost
Unclassified					
Presiding Justice	0838F	1.0	143,123	1.0	149,595
Associate Justice	0837F	21.0	2,504,658	21.0	2,640,590
Special Magistrate	0834F	1.0	106,742	1.0	111,569
Magistrate	0834F	1.0	116,908	1.0	122,195
Administration/Clerk	846	1.0	116,052	1.0	121,066
Deputy Superior Court Administrator Clerk	844	1.0	87,851	1.0	95,406
Administrator Arbitrator Program	839	1.0	82,256	1.0	87,779
Clerk (Prov. City)	839	1.0	84,930	1.0	88,547
Gen. Chief Clerk	835	1.0	74,175	1.0	77,301
Jury Commissioner	835	1.0	70,359	1.0	73,541
Assistant Administrator/Mgmt & Finance	834	1.0	70,761	1.0	73,791
Clerk-Kent County	834	1.0	66,488	1.0	69,494
Associate Jury Commissioner	833	1.0	65,496	1.0	68,458
Clerk-Newport County	832	1.0	63,970	1.0	66,814
Clerk-Washington County	832	1.0	56,437	1.0	58,989
Program Manager	828	1.0	55,218	1.0	57,715
Administrator Clerk Office Services	827	1.0	53,927	1.0	56,319
Court Reporter	127	27.0	1,365,401	27.0	1,426,750
Admin. Assistant to Chief Superv. Clerk	826	1.0	49,998	1.0	52,259
Supervisory Clerk	826	3.0	155,271	3.0	165,500
Supervising Deputy Clerk	826	1.0	52,669	1.0	56,019
Assoc. Executive Assistant	826	1.0	52,535	1.0	54,823
Project Coordinator	126	1.0	50,713	1.0	54,091
Security & Operations Mgr	826	1.0	50,303	1.0	52,560
Supervising Clerk	126	1.0	49,335	1.0	51,566
Manager Calendar Services (Prov City)	124	1.0	47,639	1.0	49,759
Manager Calendar Services (Out City)	124	1.0	46,583	1.0	48,660
Deputy Clerk I	124	2.0	101,931	2.0	106,074
Asst. Mgr. Calendar Services (Prov. City)	123	1.0	44,919	1.0	48,477
Asst. Mgr. Calendar Services (Out City)	123	1.0	44,749	1.0	46,745
Court Secretary/Judicial Superior	823	1.0	46,662	1.0	48,685
Assistant Supervisory Clerk	122	2.0	91,353	2.0	95,229
Administrative Officer	122	1.0	42,224	1.0	44,104
Assistant Court Secretary	821	4.0	150,497	4.0	158,984
Sr. Administrative Aide	121	1.0	42,150	1.0	44,045
Assistant Administrative Officer	121	1.0	36,716	1.0	38,375

## Judicial Department Superior Court

		FY 2001		FY 2002		
	<b>Grade</b>	FTE	Cost	FTE	Cost	
Deputy Clerk	120	26.0	1,017,961	26.0	1,071,038	
Administrative Assistant	119	1.0	38,000	1.0	39,718	
Electronic Court Reporter	119	2.0	73,209	2.0	78,193	
Assistant Clerk (Superior Court)	118	8.0	251,736	8.0	277,638	
Paralegal Clerk	117	1.0	28,609	1.0	30,621	
Sr. Administrative Aide	117	2.0	69,628	2.0	74,355	
Administrative Assistant/Secretary	816	1.0	32,449	1.0	33,916	
Administrative Assistant II	815	1.0	33,324	1.0	34,803	
Administrative Assistant	815	1.0	26,661	1.0	28,398	
Jury Investigator	115	1.0	31,844	1.0	33,258	
Investigator/Clerk	114	1.0	26,532	1.0	28,261	
Gen. Operations Assistant	114	10.0	296,082	10.0	317,263	
Calendar Secretary	112	2.0	60,143	2.0	62,836	
Administrative Aide	112	1.0	26,662	1.0	28,380	
Data Entry Operator	112	1.0	27,859	1.0	29,119	
Fiscal Clerk	111	2.0	52,089	2.0	54,882	
RecClk/Data Entry Aide	110	6.0	151,266	6.0	160,744	
Data Entry Aide	110	3.0	77,455	3.0	83,604	
Subtotal		159.0	\$8,662,508	159.0	\$9,128,901	
Overtime			50,425		49,680	
Turnover			(283,234)		(355,000)	
<b>Total Salaries</b>		159.0	\$8,429,699	159.0	\$8,823,581	
Benefits						
Retirement			886,256		877,751	
Medical			1,060,050		1,177,019	
Medical Salary Disbursements			8,970		8,970	
FICA			569,900		593,393	
Payroll Accrual			-		42,089	
<b>Total Salaries and Benefits</b>		159.0	\$10,954,875	159.0	\$11,522,803	
Cost Per FTE Position			68,899		72,470	

## Judicial Department Superior Court

		FY 2001		FY 2002	
	<b>Grade</b>	FTE	Cost	FTE	Cost
Statewide Benefit Assessment			263,108		275,502
Payroll Costs		159.0	\$11,217,983	159.0	\$11,798,305
Purchased Services					
Medical			6,000		6,000
Educational/Professional/Art Services			10,500		10,500
Security Services			10,050		8,500
Legal Services			200		200
Special Clerical Services			61,500		63,051
Miscellaneous Special Services			27,000		27,000
Total			\$115,250		\$115,251
<b>Total Personnel</b>		159.0	\$11,333,233	159.0	\$11,913,556
<b>Distribution by Source of Funds</b> General Revenue		159.0	11,333,233	159.0	11,913,556
Total: All Funds		159.0	\$11,333,233	159.0	\$11,913,556

## Judicial Department Family Court

		FY 2001		FY 2002	
	<b>Grade</b>	FTE	Cost	FTE	Cost
Classified					
Family Counselor	822	1.0	41,174	1.0	42,985
I malage field					
Unclassified Chief Judge	838 F	1.0	137,160	1.0	143,362
Associate Justice	838 F 837 F	11.0	1,342,225	11.0	1,402,896
General Magistrate	834 F	1.0	122,498	1.0	128,007
Magistrate	834 F	4.5	487,965	4.5	456,213
Administrator/Clerk	843	1.0	93,334	1.0	101,431
Dir of Intergovernment Relations	840	1.0	73,869	1.0	30,884
Staff Attorney V	836	1.0	65,036	1.0	71,214
Executive Assistant	836	1.0	70,366	1.0	73,414
Executive Director	836	1.0	69,282	1.0	74,931
Director/CASA/GAL	834	1.0	67,933	1.0	71,005
Deputy Dir., Community Affairs	834	1.0	57,553	1.0	62,153
Case Manager/Mediator	833F	2.8	148,967	2.8	153,436
Deputy Director	832	1.0	59,125	1.0	61,798
Staff Attorney III	832	9.0	511,282	9.0	548,328
Principal Supervisory Clerk	830	1.0	56,660	1.0	62,396
Deputy Admin/Clk Accounting Manager	830	1.0	47,217	1.0	54,597
Staff Attorney II	830	1.0	49,747	1.0	51,239
Special Assistant	829	0.5	26,226	0.5	29,766
Asst. Intake Supervisor	828	5.0	254,400	5.0	214,698
Supervising Accountant	828	1.0	43,684	1.0	50,501
Court Reporter	127	16.0	793,203	16.0	835,625
Principal Supervisory Clerk	826	4.0	199,513	4.0	210,197
Associate Executive Assistant	826	2.0	80,756	2.0	87,368
Principal Deputy Clerk/Systems	825	2.0	86,042	2.0	91,105
Social Caseworker II (CASA)	824	7.0	303,085	7.0	324,279
Principal Deputy Clerk/Systems	824	1.0	43,452	1.0	47,693
CASA Coordinator	822	1.0	39,924	1.0	43,626
Supervising Deputy Clerk	822	4.0	169,288	4.0	178,622
Principal Deputy Clerk/Systems	822	5.0	209,749	5.0	224,861
Confidential Secretary	822	1.0	43,151	1.0	45,018
Volunteer Coordinator	822	1.0	33,536	1.0	34,542
Asst. Court Secretary/Judicial	821	2.0	78,992	2.0	80,342

## Judicial Department Family Court

		]	FY 2001		FY 2002	
	<b>Grade</b>	FTE	Cost	FTE	Cost	
	001	1.0	29,205	1.0	20.840	
Juvenile Hearing Board Coordinator	821F	1.0	38,205	1.0	20,849	
Mediation Counselor	820	3.0	109,186	3.0	115,880	
Deputy Clerk	820	19.5	701,417	19.5	736,307	
Youth Div Worker/Turancy Clerk	820	1.0	32,891	1.0	35,306	
Electronic Ct. Reporter	119	4.5	162,304	4.5	160,207	
Domestic Violence Liaison	818	1.0	28,757	1.0	30,780	
Sr. Administrative Aide	817	1.0	35,506	1.0	37,076	
Asst. Chief Investigator	816	1.0	34,787	1.0	36,309	
Principal Accounting Clerk	816	1.0	34,661	1.0	36,228	
Family Aide	815	7.0	217,849	7.0	230,640	
Administrative Assistant	815	1.0	26,071	1.0	27,250	
Clerk/Secretary	814	2.0	58,988	2.0	62,509	
Sr. Data Entry Operator	812	3.0	90,059	3.0	94,102	
Principal Clerk Stenographer	811	1.0	30,483	1.0	31,862	
Principal Clerk Typist	810	1.0	25,392	1.0	27,868	
Data Entry Aide	810	27.5	731,591	27.5	762,614	
Calendar Secretary	810	1.0	25,392	1.0	27,868	
Fiscal Clerk	810	3.0	79,824	3.0	83,834	
Principal Clerk Typist III	810	1.0	30,456	1.0	32,470	
Subtotal		173.3	\$8,359,039	173.3	\$8,635,506	
Overtime			35,525		-	
Turnover			(275,064)		(596,286)	
<b>Total Salaries</b>		174.3	8,160,674	174.3	8,082,205	
Benefits						
Retirement			810,753		759,002	
Medical			1,182,541		1,228,680	
Medical Benefits Salary Disbursement			4,446		4,446	
FICA			580,317		579,731	
Payroll Accrual			-		38,819	
<b>Total Salaries and Benefits</b>		174.3	\$ 10,738,731	174.3	\$ 10,692,883	

## Judicial Department Family Court

		FY 2001		FY 2002		
	<b>Grade</b>	FTE	Cost	FTE	Cost	
Cost Per FTE Position			61,611		61,348	
Statewide Benefit Assessment			255,130		253,781	
Payroll Costs		174.3	\$10,993,861	174.3	\$10,946,664	
Purchased Services						
Educational/Professional/Art Services			57,500		57,500	
Security Services			7,000		7,000	
Management/Audit Services			45,702		45,702	
Special Clerical Services			71,500		71,500	
Miscellaneous Special Services			462,272		231,875	
Total			\$643,974		\$413,577	
<b>Total Personnel</b>		174.3	\$11,637,835	174.3	\$11,360,241	
Distribution by Source of Funds						
General Revenue		135.2	9,025,770	145.8	9,501,157	
Federal Funds		35.6	2,375,543	24.9	1,625,153	
Restricted Receipts		3.5	236,522	3.6	233,931	
<b>Total: All Funds</b>		174.3	\$11,637,835	174.3	\$11,360,241	

#### Judicial Department District Court

		F	'Y 2001	F	Y 2002
	<u>Grade</u>	FTE	Cost	FTE	Cost
Unclassified					
Chief Judge	838F	1.0	143,123	1.0	149,595
Associate Judge	834F	11.0	1,265,498	11.0	1,322,583
Administrative Judge	968F	1.0	128,091	1.0	133,883
Magistrate	834F	1.0	116,908	1.0	122,195
Clerk/Magistrate	979F	1.0	94,396	1.0	98,665
Chief Clerk/District Court	840	1.0	88,642	1.0	92,651
Asst. Admin/Finance Management	835	2.0	144,139	2.0	150,541
Administrative Clk/Office Services	127	1.0	53,550	1.0	55,948
Supervisory Clerk	126	2.0	101,061	2.0	105,631
Executive Secretary to Chief Judge	125	1.0	49,785	1.0	51,993
Principal Administrative Clerk	125	1.0	41,245	1.0	44,635
Deputy Clerk I	124	3.6	159,584	3.6	169,124
Intragovt. Policy Specialist	823	1.0	43,343	1.0	45,302
Sr. Administrative Aide	121	1.0	40,211	1.0	42,030
Deputy Clerk	120	9.0	325,339	9.0	345,239
Electronic Court Reporter	119	4.0	146,668	4.0	153,231
Administrative Secretary	118	1.0	38,765	1.0	40,448
General Operations Assistant	114	2.0	61,195	2.0	63,963
Data Entry Operator	112	14.0	402,625	14.0	420,832
Rec. Clk/Data Entry Aide	110	7.2	194,061	7.2	203,453
Senior Clerk	108	14.0	328,559	14.0	348,080
Subtotal		79.8	\$3,966,788	79.8	\$4,160,022
Overtime			43,072		42,435
Turnover			(154,788)		(169,000)
<b>Total Salaries</b>		79.8	\$3,855,072	79.8	\$4,033,457
Benefits					
Retirement			471,537		476,428
Medical			563,695		625,990
Medical Benefits Salary Disbursement			1,300		1,300
FICA			266,521		267,928
Payroll Accrual			-		19,358

#### Judicial Department District Court

		FY 2001		FY 2002	
	<u>Grade</u>	FTE	Cost	FTE	Cost
Total Salaries and Benefits		79.8	\$5,158,125	79.8	\$5,424,461
Cost Per FTE Position			64,638		67,976
Statewide Benefit Assessment			119,696		125,318
Payroll Costs		79.8	\$5,277,821	79.8	\$5,549,779
Purchased Services					
Educational/Professional/Art Services			5,000		5,000
Security Services			8,500		9,000
Special Clerical Services			34,000		34,000
Miscellaneous Special Services			131,000		69,750
Total			\$178,500		\$117,750
<b>Total Personnel</b>		<b>79.8</b>	\$5,456,321	79.8	\$5,667,529
Distribution by Source of Funds					
General Revenue		77.8	5,319,746	78.8	5,599,241
Restricted Receipts		2.0	136,575	1.0	68,288
Total: All Funds		79.8	\$5,456,321	79.8	\$5,667,529

#### Judicial Department Traffic Tribunal

		FY 2001		FY 2002		
	<u>Grade</u>	FTE	Cost	FTE	Cost	
Unclassified	70.45	1.0		4.0	110 007	
Judge, Administrative Adj. Court	704F	4.0	392,676	4.0	410,307	
Magistrate, Traffic Tribunal	979F	3.0	243,857	3.0	254,885	
Administrator, AAC	838	1.0	74,075	1.0	80,944	
Sr. Policy Associate	838	1.0	76,772	1.0	84,165	
Business Mgmt. Officer (Courts)	135	1.0	62,731	1.0	70,806	
Information Systems Coordinator	131	1.0	53,992	1.0	59,495	
Supervisor of Management Serv.	129	1.0	55,190	1.0	60,149	
Administrative Assistant	129	1.0	57,723	1.0	60,318	
Supervising Deputy Clerk	126	3.0	131,946	3.0	142,560	
Policy Specialist	124	1.0	36,716	1.0	39,624	
Executive Secretary	123	1.0	39,574	1.0	41,363	
Assistant Legal Counsel	822	0.6	41,739	0.6	43,626	
Deputy Clerk	120	7.0	230,419	7.0	253,634	
Mgmt. & Methods Analyst	120	1.0	37,801	1.0	41,260	
Administrative Assistant	119	8.0	258,756	8.0	276,171	
Administrative Secretary	118	2.0	61,828	2.0	66,177	
Data Entry Coordinator	116	2.0	64,150	2.0	68,549	
General Operations Assistant	114	7.0	218,499	7.0	248,143	
Conf. Stenographic Secretary	112	1.0	24,973	1.0	26,541	
Data Entry Operator	112	8.0	204,721	8.0	218,581	
Rec. Clerk/Data Entry Aide	110	4.0	107,968	4.0	116,087	
Sr. Clerk	108	24.0	560,215	24.0	593,334	
Subtotal		82.6	\$3,036,321	82.6	\$3,256,719	
Overtime			30,450		-	
Turnover			(116,629)		(134,500)	
<b>Total Salaries</b>		82.6	2,950,142	82.6	3,122,219	
Benefits						
Retirement			350,996		318,993	
Medical			499,715		554,400	
Medical Benefits Salary Disbursement			7,800		7,800	
FICA			220,887		234,777	
Payroll Accrual			-		15,282	

#### Judicial Department Traffic Tribunal

		FY 2001		FY 2002	
	<b>Grade</b>	FTE	Cost	FTE	Cost
Total Salaries and Benefits		82.6	\$4,029,540	82.6	\$4,253,471
Total Salaries and Delicitis		02.0	ψ <b>-,0</b> 27,5 <b>-</b> 0	02.0	ψ <b>-,2</b> 33, <b>-</b> 71
Cost Per FTE Position			48,784		51,495
Statewide Benefit Assessment			91,678		98,038
Payroll Costs		82.6	\$4,121,218	82.6	\$4,351,509
Purchased Services					
Educational/Professional/Art Services			1,000		1,000
Security Services			8,217		8,616
Legal Services			5,000		5,000
Special Clerical Services			2,500		2,500
Miscellaneous Special Services			1,000		1,000
Total			\$17,717		\$18,116
<b>Total Personnel</b>		82.6	\$4,138,935	82.6	\$4,369,625
Distribution by Source of Funds					
General Revenue		82.6	4,138,935	82.6	4,369,625
Total: All Funds		82.6	\$4,138,935	82.6	\$4,369,625

### Judicial Department Workers' Compensation Court

		F	Y 2001	F	Y 2002
	<b>Grade</b>	FTE	Cost	FTE	Cost
Classified					
Hearing Reporter	329	8.0	397,172	8.0	419,287
Unclassified					
Chief Judge	836F	1.0	131,396	1.0	137,338
Associate Judge	834F	9.0	1,019,461	9.0	1,068,048
Administrator	841	1.0	96,456	1.0	100,585
Medical Advisory Board Administrator	840	1.0	90,170	1.0	94,045
Deputy Administrator	837	1.0	70,690	1.0	73,682
Associate Deputy Administrator/Systems	833	1.0	69,312	1.0	72,217
Executive Secretary to Chief Judge	825	1.0	48,040	1.0	50,213
Principal Assistant Administrator	325	1.0	42,415	1.0	46,579
Senior Assistant Administrator	323	2.0	82,474	2.0	88,162
Sr. Management Analyst	323	1.0	37,601	1.0	43,102
Confidential Secretary	822	1.0	40,792	1.0	42,584
Law Clerk	821	3.0	102,273	3.0	107,964
Court Secretary	820	2.0	64,121	2.0	67,857
Deputy Clerk	320	9.0	331,474	9.0	354,965
Administrative Assistant	820	1.0	40,315	1.0	42,138
Medical Advisory Board Coordinator	818	3.0	91,805	3.0	97,900
Administrative Assistant	816	1.0	31,596	1.0	32,987
Data Entry Operator	312	5.0	145,268	5.0	152,498
Subtotal		44.0	\$2,535,659	44.0	\$2,672,864
Turnover			(52,275)		(41,000)
<b>Total Salaries</b>		52.0	2,880,556	52.0	3,051,151
Benefits					
Retirement			294,501		293,019
Medical			356,016		394,946
Medical Benefits Salary Disbursement			2,080		2,080
FICA			191,910		199,692
Payroll Accrual			-		14,506
<b>Total Salaries and Benefits</b>		52.0	\$3,725,063	52.0	\$3,955,394

### Judicial Department Workers' Compensation Court

		FY 2001		FY 2002	
	<b>Grade</b>	FTE	Cost	FTE	Cost
Cost Per FTE Position			71,636		76,065
Statewide Benefit Assessment			90,450		95,807
Payroll Costs		52.0	\$3,815,513	52.0	\$4,051,201
Purchased Services					
Medical Services			55,000		55,000
Educational/Professional/Art Services			8,500		8,500
Legal Services			5,000		5,000
Special Clerical Services			3,000		3,000
Miscellanous Special Services			700		700
Total			\$72,200		\$72,200
<b>Total Personnel</b>		52.0	\$3,887,713	52.0	\$4,123,401
Distribution by Source of Funds					
Restricted Receipts		52.0	3,887,713	52.0	4,123,401
<b>Total: All Funds</b>		52.0	\$3,887,713	52.0	\$4,123,401

#### Judicial Department Justice Link

		FY	Z <b>2001</b>	F	Y 2002
	<u>Grade</u>	FTE	Cost	FTE	Cost
Classified					
Operations Technician	121	3.0	97,416	3.0	104,603
Overtime			7,710		-
<b>Total Salaries</b>		3.0	\$105,126	3.0	\$104,603
Benefits					
Retirement			8,586		8,191
Medical			17,656		19,583
Medical Benefits Salary Disbursement			-		390
FICA			7,422		8,002
Payroll Accrual			-		502
<b>Total Salaries and Benefits</b>		3.0	\$138,790	3.0	\$141,271
Cost Per FTE Position			46,263		47,090
Statewide Benefit Assessment			3,046		3,285
Payroll Costs		3.0	\$141,836	3.0	\$144,556
Purchased Services					
Management/Audit Services			224,799		1,542,476
			<b>,</b>		7- 7
<b>Total Personnel</b>		3.0	\$366,635	3.0	\$1,687,032
Distribution by Source of Funds					
General Revenue		-	224,799	3.0	387,032
Federal Funds		3.0	141,836	-	1,300,000
<b>Total: All Funds</b>		3.0	\$366,635	3.0	\$1,687,032

# Military Staff Agency Summary

	FY 2001		FY 2002		
	FTE	Cost	FTE	Cost	
Distribution by Category					
Classified	12.0	482,850	12.0	501,286	
Unclassified	82.0	2,718,206	82.0	2,899,000	
Overtime		55,691		54,868	
Total Salaries	94.0	\$3,256,747	94.0	\$3,455,154	
Benefits					
Retirement		288,200		270,566	
Medical		584,302		648,249	
Medical Benefits Salary Disbursement		7,202		7,202	
FICA		294,341		289,143	
Holiday Pay		12,079		11,900	
Payroll Accrual		-		16,523	
<b>Total Salaries and Benefits</b>	94.0	\$4,442,871	94.0	\$4,698,737	
Cost Per FTE Position		47,265		49,987	
Temporary and Seasonal		336,498		155,165	
Statewide Benefit Assessment		76,381		81,010	
Cost Allocation from Transportation		35,702		37,552	
Payroll Costs	94.0	\$4,891,452	94.0	\$4,972,464	
Purchased Services					
Medical Services		2,500		2,500	
Architect/Engineering Services		43,680		43,680	
Educational/Professional/Art Services		15,000		15,000	
Buildings and Grounds Maintenance		119,172		118,283	
Security Services		24,360		24,360	
Legal Services		1,450		1,450	
Management/Audit Services		-		100,000	
Miscellaneous Special Services		752,577		1,051,651	
Total		\$958,739		\$1,356,924	

# Military Staff Agency Summary

	FY 2001		FY 2002	
	FTE	Cost	<u>FTE</u>	Cost
Total Personnel	94.0	\$5,850,191	94.0	\$6,329,388
Distribution by Source of Funds				
General Revenue	20.4	1,422,624	20.4	1,370,364
Federal Funds	72.7	4,251,499	72.7	4,749,818
Restricted Receipts	0.9	46,888	0.9	80,026
Other Funds	-	129,180	-	129,180
Total: All Funds	94.0	\$5,850,191	94.0	\$6,329,388

# **Military Staff**

		FY 2001		FY 2002		
	Grade	FTE	Cost	FTE	Cost	
Classified						
Janitor	0309 A	1.0	25,101	1.0	27,184	
Unclassified						
Adjutant General	0942 A	1.0	80,490	1.0	84,557	
Senior Environmental Planner	0827 A	1.0	48,765	1.0	50,727	
Environmental Planner	0824 A	1.0	41,232	1.0	42,999	
Engineer Building Auditor	0324 A	1.0	45,804	1.0	47,767	
Fiscal Management Officer	0324 A	4.0	204,141	4.0	211,722	
Senior Accountant	0322 A	2.0	79,852	2.0	85,484	
Executive Secretary	0821 A	1.0	42,515	1.0	44,308	
Assistant Chief	0321 A	2.0	81,957	2.0	85,643	
Crew Chief	0319 A	10.0	349,183	10.0	373,358	
Construction Supervisor	0317 A	1.0	35,454	1.0	36,944	
Firefighter	0317 A	12.0	373,553	12.0	399,701	
Administrative Assistant	0316 A	1.0	34,986	1.0	36,958	
Principal Engineer Aide	0315 A	1.0	33,601	1.0	35,040	
Administrative Assistant	0312 A	1.0	27,891	1.0	30,259	
Aide De Camp	0813 A	1.0	31,864	1.0	33,331	
Administrative Aide	0312 A	2.0	59,505	2.0	63,205	
Security Specialist	0310 A	12.0	316,350	12.0	340,484	
Senior Maintenance Person	0312 A	4.0	114,606	4.0	121,195	
Supervisor Janitor/Watchman	0309 A	1.0	30,206	1.0	31,480	
Maintenance Repair Person	0309 A	1.0	27,364	1.0	29,186	
Administrative Aide	0310 A	1.0	29,151	1.0	30,487	
Maintenance Person	0309 A	8.0	196,297	8.0	206,932	
Clerk	0306 A	1.0	27,931	1.0	29,108	
Janitor-Watchman	0306 A	6.0	145,993	6.0	162,241	
Subtotal		76.0	\$2,458,691	76.0	\$2,613,116	
Overtime			55,691		54,868	
Cost Allocation to Emergency Management			(32,204) (1)		(27,844)	
Total Salaries		77.0	2,507,279	77.0	2,667,324	
Benefits						
			001 004		• • • • • • •	
Retirement			221,804		208,818	

(1)

#### Military Staff National Guard

		F	Y 2001	FY 2002		
	<u>Grade</u>	FTE	Cost	FTE	Cost	
Medical Benefits Salary Disbursement			6,464		6,481	
FICA			236,185		228,076	
11011			230,103		220,070	
Holiday Pay			12,079		11,900	
Payroll Accrual			-		12,741	
<b>Total Salaries and Benefits</b>		77.0	\$3,458,350	77.0	\$3,661,979	
Cost Per FTE Position			44,914		47,558	
Temporary and Seasonal			335,733		154,400	
Statewide Benefit Assessment			52,823		56,247	
Cost Allocation from Transportation			35,702		37,552	
Payroll Costs		77.0	\$3,882,608	77.0	\$3,910,178	
Purchased Services						
Medical Services			2,500		2,500	
Architect/Engineering Services			43,680		43,680	
Buildings and Grounds Maintenance			119,172		118,283	
Security Services			24,360		24,360	
Legal Services			1,450		1,450	
Management/Audit Services			-		100,000	
Miscellaneous Special Services			713,205		1,012,261	
Total			\$904,367		\$1,302,534	
<b>Total Personnel</b>		77.0	\$4,786,975	77.0	\$5,212,712	
Distribution by Source of Funds						
General Revenue		14.5	1,079,310	14.5	1,024,220	
Federal Funds		62.5	3,578,485	62.5	4,059,312	
Other Funds		-	129,180	-	129,180	
Total: All Funds		77.0	\$4,786,975	77.0	\$5,212,712	

## Military Staff Emergency Management

		FY 2001		F	FY 2002		
	<u>Grade</u>	FTE	Cost	FTE	Cost	-	
Classified							
Supv. Administrative & Technical Services	0329 A	1.0	52,891	1.0	55,136		
State Radio Defense Off (EMA)	0328 A	1.0	47,263	1.0	49,237		
Coord. Civil Protection and Relocation	0326 A	2.0	90,514	2.0	94,160		
Emer Mgt Survival Crisis Mgt Spec	0325 A	1.0	40,828	1.0	44,054		
Training & Public Information Officer	0325 A	1.0	42,544	1.0	44,294		
Administrative Officer	0324 A	1.0	43,015	1.0	44,831		
Asst. Coord. Civil Protection & Relocation	0324 A	1.0	44,243	1.0	46,093		
Assistant Communications Officer	0318 A	1.0	35,287	1.0	36,937		
Electronics Technician	0318 A	1.0	33,354	1.0	34,733		
Assistant EMA Communications Officer	0318 A	1.0	27,810	1.0	24,627		
Subtotal		11.0	\$457,749	11.0	\$474,102		
Unclassified							
Executive Assistant	0836 A	1.0	68,475	1.0	74,346		
Special Projects Coordinator	0027 G	1.0	52,726	1.0	54,985		
Administrative Assistant	0825 A	1.0	28,285	1.0	39,142		
Senior Planning and Program Dev Spec	0324 A	1.0	45,842	1.0	48,783		
Federal Disaster Planner	0321 A	1.0	38,137	1.0	41,491		
Clerk Typist	0308 A	1.0	26,050	1.0	27,137		
Subtotal		6.0	\$259,515	6.0	\$285,884		
Cost Allocation from National Guard			32,204	(1)	27,844	(1)	
<b>Total Salaries</b>		17.0	\$749,468	17.0	\$787,830		
Benefits							
Retirement			66,396		61,748		
Medical			109,763		121,610		
Medical Benefits Salary Disbursement			738		721		
FICA			58,156		61,067		
Payroll Accrual			-		3,782		
<b>Total Salaries and Benefits</b>		17.0	\$984,521	17.0	\$1,036,758		
Cost Per FTE Position			57,913		60,986		

### Military Staff Emergency Management

		FY 2001		F	Y 2002
	<u>Grade</u>	FTE	Cost	FTE	Cost
<b>T</b> 10 1					7.5
Temporary and Seasonal			765		765
Statewide Benefit Assessment			23,558		24,763
Total Payroll		17.0	\$1,008,844	17.0	\$1,062,286
Purchased Services					
Educational/Professional/Art Services			15,000		15,000
Miscellaneous Special Services			39,372		39,390
Total			\$54,372		\$54,390
<b>Total Personnel</b>		17.0	\$1,063,216	17.0	\$1,116,676
Distribution by Source of Funds					
General Revenue		5.9	343,314	5.9	346,144
Federal Funds		10.2	673,014	10.2	690,506
Restricted Receipts		0.9	46,888	0.9	80,026
Total: All Funds		17.0	\$1,063,216	17.0	\$1,116,676

# **E-911 Emergency Telephone System**

		FY 2001		FY 2002		
	<b>Grade</b>	FTE	Cost	FTE	Cost	
Unclassified						
Executive Director Telecommunicator Auth.	0839 A	1.0	73,491	1.0	74,021	
Project Manger	0830A	1.0	46,987	1.0	50,907	
Legal Counsel	0835 F	0.6	37,015	0.6	38,868	
Public Education & Information Coordinator	0124A	1.0	47,906	1.0	49,901	
911 Shift Supervisor	0123 A	3.0	125,124	3.0	131,772	
911 Assistant Shift Supervisor	0120 A	4.0	142,454	4.0	151,713	
Master Street Address Guide Coordinator	0117 A	1.0	33,405	1.0	35,400	
Senior Administrative Aide	0117A	1.0	36,381	1.0	37,935	
911 Telecommunicator	0117 A	35.0	1,148,356	36.0	1,240,713	
Subtotal		47.6	\$1,691,119	48.6	\$1,811,230	
Overtime			96,425		30,235	
			,			
Turnover			(21,191)		(37,761)	
<b>Total Salaries</b>		47.6	\$1,766,353	48.6	\$1,803,704	
Benefits						
Retirement			147,802		138,867	
Medical			309,910		358,337	
Medical Benefits Salary Disbursement			3,770		3,770	
FICA			139,835		143,701	
Holiday Pay			78,520		74,547	
Payroll Accrual			-		8,528	
Total Salaries and Benefits		47.6	\$2,446,190	48.6	\$2,531,454	
Cost Per FTE Position			51,391		52,088	
Statewide Benefit Assessment			51,819		55,703	
Payroll Costs		47.6	\$2,498,009	48.6	\$2,587,157	

# **E-911 Emergency Telephone System**

		F	Y 2001	F	Y 2002
	<u>Grade</u>	FTE	Cost	FTE	Cost
Purchased Services					
Buildings and Grounds Maintenance			9,000		9,000
Management/Audit Services			34,252		500,000
Total			\$43,252		\$509,000
<b>Total Personnel</b>		47.6	\$2,541,261	48.6	\$3,096,157
Distribution by Source of Funds					
General Revenue		47.6	2,541,261	48.6	3,096,157
Total: All Funds		47.6	\$2,541,261	48.6	\$3,096,157

### Fire Safety Code Board of Appeal and Review

		FY	<b>Z 2001</b>	FY	2002
	<u>Grade</u>	FTE	Cost	FTE	Cost
Classified					
Executive Director	0140 A	1.0	80,324	1.0	83,681
Unclassified					
Administrative Aide	0114 A	1.0	31,373	2.0	65,520
Overtime			4,079		-
<b>Total Salaries</b>		2.0	\$115,776	3.0	\$149,201
Benefits					
Retirement			9,886		11,683
Medical			14,765		23,039
Medical Benefits Salary Disbursement			390		390
FICA			8,545		11,088
Payroll Accrual			-		683
<b>Total Salaries and Benefits</b>		2.0	\$149,362	3.0	\$196,084
Cost Per FTE Position			74,681		65,361
Statewide Benefit Assessment			3,508		4,685
Payroll Costs		2.0	\$152,870	3.0	\$200,769
Distribution by Source of Funds					
General Revenue		2.0	152,870	3.0	200,769
<b>Total: All Funds</b>		2.0	\$152,870	3.0	\$200,769

#### **Rhode Island State Fire Marshal**

		FY 2001		FY 2002		
	<u>Grade</u>	FTE	Cost	FTE	Cost	
Classified						
Chief Deputy Fire Marshal	0132 A	1.0	48,385	1.0	51,939	
Chief Plan Review Officer - Fire Safety	0127 A	1.0	44,508	1.0	46,955	
Chief of Technical Services - Fire Safety	0127 A	1.0	36,895	1.0	38,248	
Chief of Fire Safety Inspections	0127 A	1.0	50,182	1.0	52,317	
Chief of Fire Investigations	0127 A	1.0	50,003	1.0	52,140	
Fire Safety Training Officer	0327 A	1.0	41,284	1.0	45,681	
Explosives and Flammable Liquids Tech.	0326 A	1.0	40,886	1.0	42,685	
Coord Spec Investigations & Tech Srvs	0126 A	1.0	34,340	1.0	38,248	
Senior Fire Investigator	0323 A	1.0	42,389	1.0	44,219	
Fire Investigator	0321 A	3.0	95,787	3.0	102,056	
Senior Fire Safety Inspector	0319 A	1.0	34,866	1.0	36,457	
Fire Safety Inspector	0323 A	2.0	53,362	2.0	55,485	
Clerk Secretary	0H16 A	1.0	34,978	1.0	36,494	
Principal Clerk Stenographer	0313 A	1.0	24,670	1.0	26,196	
Word Processing Typist	0310 A	2.0	46,741	2.0	49,472	
Subtotal		19.0	\$679,276	19.0	\$718,592	
Unclassified						
State Fire Marshal		1.0	63,746	1.0	66,550	
Clerk Assistant		0.5	10,131	0.5	10,580	
Director of Fire Training		1.0	42,154	1.0	43,613	
Subtotal		2.5	\$116,031	2.5	\$120,743	
Overtime			31,516		31,050	
Turnover			(20,679)		(24,948)	
<b>Total Salaries</b>		21.5	\$806,144	21.5	\$845,437	
Benefits						
Retirement			67,765		63,603	
Medical			120,115		135,415	
Medical Benefits Salary Disbursement			5,066		5,200	
FICA			61,670		63,966	
Contract Stipends			20,376		20,376	
Payroll Accrual			-		3,741	

#### **Rhode Island State Fire Marshal**

		FY 2001		I	FY 2002
	<u>Grade</u>	FTE	Cost	FTE	Cost
<b>Total Salaries and Benefits</b>		21.5	\$1,081,136	21.5	\$1,137,738
Cost Per FTE Position			50,285		52,918
Statewide Benefit Assessment			24,012		25,572
Payroll Costs		21.5	\$1,105,148	21.5	\$1,163,310
Purchased Services					
Educational/Professional/Art Services			20,763	(1)	-
Building/Grounds Maintenance			10,764		10,500
Miscellaneous Special Services			37,678		-
Subtotal			\$69,205		\$10,500
<b>Total Personnel</b>		21.5	\$1,174,353	21.5	\$1,173,810
Distribution by Source of Funds					
General Revenue		20.5	1,090,405	20.5	1,119,306
Federal Funds		1.0	83,948	1.0	54,504
Total: All Funds		21.5	\$1,174,353	21.5	\$1,173,810

### **Commission on Judicial Tenure and Discipline**

		F	FY 2001		FY 2002		
	<b>Grade</b>	FTE	Cost	FTE	Cost		
Unclassified							
Executive Assistant to the Chairperson	829A	1.0	56,613	1.0	58,952		
<b>Total Salaries</b>		1.0	\$56,613	1.0	\$58,952		
Benefits							
Retirement			5,010		4,616		
Medical			8,074		8,961		
FICA			4,331		4,510		
Payroll Accrual			-		236		
<b>Total Salaries and Benefits</b>		1.0	\$74,028	1.0	\$77,275		
Cost Per FTE Position			74,028		77,275		
Statewide Benefit Assessment			1,777		1,851		
Payroll Costs		1.0	\$75,805	1.0	\$79,126		
Purchased Services							
Legal Services			14,000		10,000		
Special Clerical Services			3,182		3,182		
Subtotal			17,182		13,182		
<b>Total Personnel</b>		1.0	\$92,987	1.0	\$92,308		
Distribution by Source of Funds							
General Revenue		1.0	92,987	1.0	92,308		
<b>Total: All Funds</b>		1.0	\$92,987	1.0	\$92,308		

#### **Rhode Island Justice Commission**

		FY 2001		FY	FY 2002		
	<u>Grade</u>	FTE	Cost	FTE	Cost		
Unclassified							
Executive Director (Justice Comm.)	0832 A	1.0	56,440	1.0	58,923		
Supervisor of Management Services	0829 A	1.0	55,196	1.0	57,472		
Principal Technical Support Analyst	0G29 A	1.0	59,015	1.0	62,724		
Sr. Plng. & Program Development Specialist	0G23 A	4.0	174,855	4.0	184,237		
Administrative Assistant	0319 A	1.0	35,043	1.0	37,634		
Administrative Assistant	0819 A	1.0	33,960	1.0	35,453		
Subtotal		9.0	\$414,509	9.0	\$436,443		
<b>Total Salaries</b>		9.0	\$414,509	9.0	\$436,443		
Benefits							
Retirement			36,685		34,174		
Medical			54,528		60,478		
Medical Benefits Salary Disbursement			2,600		2,600		
FICA			31,710		33,388		
Payroll Accrual			-		2,002		
<b>Total Salaries and Benefits</b>		9.0	\$540,032	9.0	\$569,085		
Cost Per FTE Position			60,004		63,232		
Statewide Benefit Assessment			13,016		13,705		
Payroll Costs		9.0	\$553,048	9.0	\$582,790		
Purchased Services							
Miscellaneous Special Services			135,801		50,000		
<b>Total Personnel</b>		9.0	\$688,849	9.0	\$632,790		

#### **Rhode Island Justice Commission**

		FY 2001		FY 2002	
	Grade	FTE	Cost	FTE	Cost
Distribution by Source of Funds					
General Revenue		3.0	121,686	3.0	121,463
Federal Funds		6.0	567,163	6.0	511,327
<b>Total: All Funds</b>		9.0	\$688,849	9.0	\$632,790

### **Municipal Police Training Academy**

		FY 2001		FY 2002		
	Grade	FTE	Cost	FTE	Cost	
Unclassified						
Director	0830 A	1.0	49,747	1.0	54,597	
Administrative Assistant	0325 A	1.0	49,292	1.0	51,412	
Coordinator of Instruction and Testing	0322 A	1.0	39,792	1.0	43,477	
Principal Clerk Stenographer	0311 A	1.0	25,945	1.0	28,474	
Subtotal		4.0	\$164,776	4.0	\$177,960	
Overtime			4,857		9,000	
<b>Total Salaries</b>		4.0	\$169,633	4.0	\$186,960	
Benefits						
Retirement			14,583		13,935	
Medical			27,112		30,090	
FICA			13,261		14,584	
Payroll Accrual			-		852	
<b>Total Salaries and Benefits</b>		4.0	\$224,589	4.0	\$246,421	
Cost Per FTE Position			56,147		61,605	
Temporary and Seasonal			3,730		3,675	
Statewide Benefit Assessment			5,291		5,703	
Payroll Costs		4.0	\$233,610	4.0	\$255,799	
Purchased Services						
Educational/Professional/Art Services			87,850		43,000	
Miscellaneous Special Services			35		39	
Total			\$87,885		\$43,039	
<b>Total Personnel</b>		4.0	\$321,495	4.0	\$298,838	
Distribution by Source of Funds						
General Revenue		4.0	260,645	4.0	282,838	
Federal Funds		-	60,850	-	16,000	
Total: All Funds		4.0	\$321,495	4.0	\$298,838	

#### **State Police**

		FY 2001		FY 2002	
	Grade	FTE	Cost	FTE	Cost
Unclassified					
Colonel	0952 K	1.0	118,165	1.0	128,259
Major	0074 F	2.0	214,635	2.0	226,702
Division Staff Inspector	0901 F	2.0	193,726	2.0	202,487
Captain	0072 F	3.0	275,569	3.0	290,127
Assistant Detective Commander	0073 F	1.0	90,975	1.0	95,090
Lieutenant	0071 A	21.0	1,765,645	21.0	1,870,377
Sergeant	0070 A	20.0	1,246,446	20.0	1,324,452
Corporal	0069 A	22.0	1,195,709	22.0	1,282,706
Trooper	0080 A	147.0	6,541,173	147.0	6,975,790
Legal Consultant	0898 F	1.0	72,591	1.0	77,040
Witness Protection Coordinator	0880 F	-	-	1.0	62,031
Fraud Manager	840 A	2.0	163,710	2.0	173,180
Director of Radio Communications	840 A	1.0	81,256	1.0	84,930
Director of Finance	838 A	1.0	79,374	1.0	82,963
Data Processing Systems Manager	836 A	1.0	62,774	1.0	67,977
Director of Telecommunications	835 A	1.0	68,969	1.0	75,856
Project Manager	330 A	1.0	44,177	1.0	46,969
Investigator	326 A	2.0	89,359	2.0	93,400
Network Technical Specialist	326 A	2.0	78,572	2.0	82,125
Senior Monitoring and Evaluation Spec	G25 A	1.0	50,718	1.0	53,229
Criminal Case Coordinator	G25 A	1.0	45,667	1.0	51,083
Executive Secretary to the Colonel	824 A	1.0	39,042	1.0	43,034
Administrative Support Specialist	324 A	1.0	40,884	1.0	42,733
Police Communications Supervisor	824 A	1.0	42,334	1.0	45,879
Administrative Officer	322 A	1.0	42,048	1.0	44,422
Radio Technician	320 A	1.0	39,218	1.0	41,260
Administrative Assistant	320 A	1.0	38,635	1.0	40,382
Administrative Assistant	820 A	1.0	35,275	1.0	36,870
Production Systems Specialist	320 A	1.0	37,907	1.0	39,622
Assistant Shift Supervisor	318 A	1.0	34,102	1.0	36,645
Utility Maintenance Supervisor	317 A	1.0	38,008	1.0	39,726
Administrative Assistant/Secretary	316 A	1.0	35,172	1.0	37,055
Principal Confidential Transcriber	316 A	3.0	96,474	3.0	101,491
Data Entry Coordinator	316 A	2.0	61,931	2.0	65,228
Telecommunicator	317 A	8.0	245,163	8.0	260,554
Fiscal Clerk	314 A	1.0	26,019	1.0	27,250
Clerk Secretary	G14 A	1.0	29,499	1.0	30,833

#### **State Police**

		FY 2001		FY 2002		
	<b>Grade</b>	FTE	Cost	FTE	Cost	
Clerical/Telephone Operator	G12 A	1.0	30,597	1.0	31,981	
Utility Maintenance Technician	311 A	6.0	157,324	6.0	164,948	
Subtotal		266.0	\$13,548,842	267.0	\$14,476,686	
Overtime			1,603,861		1,683,860	
RIDOT Reimbursements			1,461,600 (1)		1,440,000	
Turnover			(74,580)		(174,257)	
Retroactive Payments			529,320		-	
<b>Total Salaries</b>		266.0	\$17,069,043	267.0	\$17,426,289	
Benefits						
Retirement			1,950,580		2,152,415	
Medical			1,848,167		2,037,693	
Medical Benefits Salary Disbursement			8,606		7,670	
FICA			317,865		340,585	
Contractual Obligations/Out of Rank Pay			253,943		250,843	
Holiday Pay			820,436		801,739	
Payroll Accrual			-		61,936	
Total Salaries and Benefits		266.0	\$22,268,640	267.0	\$23,079,170	
Cost Per FTE Position			83,717		86,439	
Statewide Benefit Assessment			148,954		158,110	
Payroll Costs		266.0	\$22,417,594	267.0	\$23,237,280	
Purchased Services						
Medical Services			17,507		18,500	
Educational/Professional/Art Services			500		500	
Buildings and Grounds Maintenance			16,883		17,205	
Legal Services			15,765		-	
Special Clerical Services			2,250		2,250	
Miscellaneous Special Services			13,000		13,000	
*						

#### **State Police**

		FY 2001		FY 2002	
	<u>Grade</u>	FTE	Cost	FTE	Cost
Total Personnel		266.0	\$22,483,499	267.0	\$23,288,735
Distribution by Source of Funds					
General Revenue		255.0	20,226,554	256.0	21,074,526
Federal Funds		10.0	524,617	10.0	520,985
Restricted Receipts		-	407	-	-
Other Funds		1.0	1,731,921	1.0	1,693,224
Total: All Funds		266.0	\$22,483,499	267.0	\$23,288,735

### **Office of the Public Defender**

		FY 2001		2001 FY 2002		
	Grade	FTE	FTE Cost		Cost	
Unclassified						
Public Defender	845	1.0	94,338	1.0	102,530	
Deputy Public Defender	843	1.0	98,309	1.0	103,091	
Chief/Trial Division	840	1.0	84,949	1.0	80,311	
Director of Training	839	1.0	82,111	1.0	86,712	
Assistant Public Defender	838	1.0	77,442	1.0	80,944	
Assistant Public Defender	837	1.0	75,290	1.0	78,694	
Assistant Public Defender I	836	3.0	212,976	3.0	224,568	
Assistant Public Defender II	834	4.0	261,074	4.0	276,467	
Executive Assistant	833	1.0	66,380	1.0	69,329	
Assistant Public Defender III	832	3.0	170,633	4.0	238,543	
Staff Attorney II	830	6.0	317,830	6.0	337,979	
Assistant Public Defender IV	828	19.0	844,925	19.0	903,225	
Chief Investigator	G26	1.0	56,099	1.0	57,393	
Director, MIS (System Analyst)	G26	1.0	50,202	1.0	55,087	
Social Casework Supervisor	826	1.0	41,313	1.0	44,904	
Deputy Chief Investigator	126	1.0	51,986	1.0	54,282	
Administrative Assistant	825	1.0	37,033	1.0	40,151	
Senior Social Service Caseworker	125	0.0	-	1.0	40,846	
Investigator I	123	2.0	89,656	2.0	94,058	
Social Service Caseworker	G21	2.0	72,281	2.0	78,088	
Case Management Coordinator	121	4.0	165,667	4.0	173,080	
Investigator II	121	4.0	148,205	4.0	155,329	
Interpreter	118	1.0	29,476	1.0	31,567	
Confidential Secretary	117	1.0	28,609	1.0	30,621	
Administrative Secretary	117	4.0	135,903	5.0	180,856	
Intake Coordinator	116	1.0	27,888	1.0	29,781	
Legal Secretary I	115	4.0	127,240	4.0	127,524	
Legal Secretary II	113	4.0	121,670	4.0	115,009	
Data Entry Aide	110	1.5	39,484	1.5	39,963	
Subtotal		75.5	\$3,608,969	78.5	<b>\$3,930,932</b> (1)	
Overtime			16,258		16,994	
Turnover			(47,495)		(51,016)	
<b>Total Salaries</b>		75.5	\$3,577,732	78.5	\$3,896,910	

## **Office of the Public Defender**

		F	Y 2001	FY 2002		
	<u>Grade</u>	FTE	Cost	FTE	Cost	
Benefits			215 100		202 005	
Retirement			315,188		303,885	
Medical Medical Deposite Solarra Disburgement			485,470		557,772	
Medical Benefits Salary Disbursement FICA			6,642 274,472		6,642 297,561	
TICA			274,472		297,501	
Payroll Accrual			-		17,894	
<b>Total Salaries and Benefits</b>		75.5	\$4,659,504	78.5	\$5,080,664	
Cost Per FTE Position			61,715		64,722	
Statewide Benefit Assessment			111,829		118,111	
Payroll Costs		75.5	\$4,771,333	78.5	\$5,198,775	
Purchased Services						
Medical Services			30,000		23,000	
Educational/Professional/Art Services			69,923		25,000	
Security Services			460		460	
Legal Services			82,500		1,000	
Management/Audit Services			6,000		6,000	
Special Clerical Services			61,000		52,000	
Miscellaneous Special Services			37,876		5,747	
Total			\$287,759		\$113,207	
<b>Total Personnel</b>		75.5	\$5,059,092	78.5	\$5,311,982	
Distribution by Source of Funds						
General Revenue		74.5	4,864,579	74.5	5,070,058	
Federal Funds		1.0	194,513	4.0	241,924	
Total: All Funds		75.5	\$5,059,092	78.5	\$5,311,982	

### **Sheriffs of the Several Counties**

		FY 2001		FY 2002	
	<b>Grade</b>	FTE	Cost	FTE	Cost
Unclassified					
High Sheriff - Providence County	0826A	1.0	51,924	1.0	54,174
High Sheriff - Bristol County	0828A	1.0	45,006	1.0	49,069
High Sheriff - Kent County	0823A	1.0	43,350	1.0	45,857
High Sheriff - Washington County	0823A	1.0	43,350	1.0	45,251
High Sheriff - Newport County	0823A	1.0	39,577	1.0	41,392
Deputy Sheriff-Captain	0325A	3.0	150,448	3.0	156,777
Deputy High Sheriff - Providence	0823A	1.0	43,350	1.0	45,993
Deputy Sheriff-Lieutenant	0323A	6.0	276,779	6.0	289,258
Deputy Sheriff Sergeant	0321A	9.0	377,933	9.0	394,558
Deputy Sheriff Clerk	0318A	5.0	152,660	5.0	160,277
Deputy Sheriff II	0318A	137.0	4,635,789	137.0	4,894,658
Principal Clerk Typist	0309A	1.0	26,093	1.0	27,390
Subtotal		167.0	\$5,886,259	167.0	\$6,204,654
Overtime			155,551		145,533
Turnover			(150,331)		(388,411)
<b>Total Salaries</b>		167.0	\$5,891,479	167.0	\$5,961,776
Benefits					
Retirement			507,630		455,412
Medical			1,079,525		1,161,076
Medical Benefits Salary Disbursement			8,580		8,043
FICA			450,698		456,074
Special Contractual Stipends			66,050		61,915
Payroll Accrual			-		27,731
<b>Total Salaries and Benefits</b>		167.0	\$8,003,962	167.0	\$8,132,027
Cost Per FTE Position			47,928		48,695
Statewide Benefit Assessment			180,108		182,631
Payroll Costs		167.0	\$8,184,070	167.0	\$8,314,658

### **Sheriffs of the Several Counties**

		F	Y 2001	FY 2002	
	<u>Grade</u>	FTE	Cost	FTE	Cost
Purchased Services					
Security Services			128,000		119,239
Total			<b>\$128,000</b>		\$119,239
			. ,		. ,
<b>Total Personnel</b>		167.0	\$8,312,070	167.0	\$8,433,897
Distribution by Source of Funds					
General Revenue		167.0	8,312,070	167.0	8,433,897
			, ,		
<b>Total: All Funds</b>		167.0	\$8,312,070	167.0	\$8,433,897

# **Department of Environmental Management Agency Summary**

	F	'Y 2001	FY 2002		
	FTE	Cost	FTE	Cost	
Distribution by Category					
Classified	577.5	\$24,446,848	577.5	\$25,767,793	
Unclassified	7.0	520,506	7.0	544,403	
Overtime		855,250		593,351	
Turnover		(1,051,213)		(1,214,047)	
Total Salaries	584.5	\$24,771,391	584.5	\$25,691,500	
Benefits					
Retirement		2,127,678		2,008,791	
Medical		3,724,927		4,093,994	
Medical Benefits Salary Disbursement		31,495		31,776	
FICA		2,060,498		2,131,277	
Holiday Pay		251,065		223,250	
Payroll Accrual		-		108,915	
<b>Total Salaries and Benefits</b>	584.5	\$32,967,054	584.5	\$34,289,503	
Cost Per FTE Position		56,402		58,665	
Temporary and Seasonal		2,080,195		2,117,512	
Statewide Benefit Assessment		810,012		849,420	
Payroll Costs	584.5	\$35,857,261	584.5	\$37,256,435	
Purchased Services					
Medical Services		8,064		7,500	
Architect/Engineering Services		2,648,259		1,925,392	
Educational/Professional/Art Services		33,028		-	
Buildings and Grounds Maintenance		366,196		372,000	
Security Services		14,282		15,067	
Legal Services		2,091		2,500	
Management/Audit Services		2,796,781		1,434,400	
Special Clerical Services		2,334		6,500	
Miscellaneous Special Services		313,756		162,881	

# **Department of Environmental Management Agency Summary**

	I	FY 2001	FY 2002	
	FTE	Cost	FTE	Cost
University/College Services Total		285,000 <b>\$6,469,791</b>		200,000 <b>\$4,126,240</b>
Total Personnel	584.5	\$42,327,052	584.5	\$41,382,675
Distribution by Source of Funds				
General Revenue	368.0	25,998,546	334.0	25,081,685
Federal Funds	143.0	10,699,386	155.0	9,975,182
Restricted Receipts	71.5	5,487,377	93.5	6,149,522
Other Funds	2.0	141,743	2.0	176,286
Total: All Funds	584.5	\$42,327,052	584.5	\$41,382,675

# **Department of Environmental Management Bureau of Policy and Administration**

		FY 2001		FY 2002	
	<u>Grade</u>	FTE	Cost	FTE	Cost
Classified					
Assoc. Director, Planning & Administration	0143A	1.0	88,717	1.0	92,610
Administrator of Environmental Response	0138A	1.0	72,792	1.0	76,732
Chief, Planning & Development	0138A	1.0	68,141	1.0	71,134
Chief, Strategic Planning & Policy	0138A	1.0	72,732	1.0	75,985
Chief, Human Resources	0138A	1.0	72,071	1.0	76,697
Chief, Management Services	0138A	1.0	64,087	1.0	67,901
Information Systems Group Coordinator	0138A	1.0	59,910	1.0	62,567
Chief, Office of Criminal Investigation	0137A	1.0	72,239	1.0	75,212
Deputy Chief Legal Services	0137A	3.0	164,619	3.0	200,911
Assistant to the Director	0136A	3.0	183,096	3.0	197,334
Supervising Civil Engineer	0135A	1.0	66,800	1.0	69,654
Assistant Administrator, Financial Mgmt.	0134A	1.0	57,269	1.0	61,815
Deputy Chief, Planning & Development	0134A	1.0	64,109	1.0	66,867
Departmental Budget Administrator	0134A	1.0	61,822	1.0	64,534
Senior Legal Counsel	0134A	2.0	115,720	2.0	123,237
Supervising Environmental Scientist	0134A	1.0	64,595	1.0	67,267
Principal Civil Engineer	0133A	3.0	175,739	3.0	187,531
Legal Counsel	0132A	3.0	139,761	3.0	150,302
Spv. Land Conserv. and Acq. Program	0132A	1.0	54,719	1.0	56,980
Manager, Geographic Information Systems	0132A	1.0	45,555	1.0	47,561
Programmer/Analyst II	0332A	1.0	58,507	1.0	60,943
Senior Civil Engineer	0331A	1.0	51,800	1.0	53,944
Programming Services Officer	0131A	3.0	156,424	3.0	165,763
Principal Systems Analyst	0B29A	2.0	120,225	2.0	103,629
Principal Environmental Planner	0329A	1.0	52,070	1.0	54,848
Prin. Hazardous Waste Investigator	0329A	2.0	107,244	2.0	113,273
Chief Information & Public Relations	0129A	1.0	47,808	1.0	53,168
Programmer/Analyst I SQL-Unix	0328A	2.0	104,981	2.0	90,871
Tech Support Specialist I	0328A	1.0	46,161	1.0	50,183
Senior Environmental Planner	0327A	1.0	46,005	1.0	48,504
Engineer Tech IV	0327A	2.0	95,654	2.0	100,273
Fiscal Management Officer	0B26A	1.0	46,006	1.0	50,102
Senior Planner	0326A	1.0	46,908	1.0	48,898
Senior Hazardous Waste Investigator	0325A	2.0	92,690	2.0	96,921
Assistant Chief Employee Relations Officer	0124A	1.0	44,516	1.0	46,489
Administrative Officer	0124A	1.0	39,928	1.0	41,683

# **Department of Environmental Management Bureau of Policy and Administration**

		FY 2001		FY 2002	
	<b>Grade</b>	FTE	Cost	FTE	Cost
Recruitment Specialist	0324A	1.0	39,792	1.0	41,540
Environmental Planner	0324A	8.0	251,233	8.0	283,930
Computer Programmer	0324A	-	-	1.0	33,958
Office Manager	0123A	2.0	82,589	2.0	86,136
Senior Accountant	0323A	1.0	42,160	1.0	43,993
Senior Natural Resource Specialist	0323A	1.0	41,168	1.0	43,744
Employee Relations Officer	0322A	1.0	39,611	1.0	42,090
Assistant Administration Officer	0321A	4.0	139,237	4.0	149,709
Technical Staff Assistant	0320A	1.0	28,757	1.0	29,947
Accountant	0320A	1.0	28,970	1.0	30,973
Legal Assistant	0119A	2.0	61,177	2.0	64,523
Personnel Aide	0119A	3.0	103,283	3.0	108,744
Senior Computer Operator	0318A	2.0	63,645	2.0	67,809
Property Control & Supply Officer	0317A	1.0	34,630	1.0	36,165
Chief Clerk	0316A	1.0	34,787	1.0	36,524
Clerk Secretary	0116A	1.0	26,373	1.0	28,047
Boat Registration & License Service Clerk	0315A	4.0	118,284	4.0	127,060
Data Control Clerk	0315A	1.0	26,798	1.0	27,907
Fiscal Clerk	0314A	4.0	114,353	4.0	121,004
Clerk-Typist	0307A	1.0	22,201	1.0	23,487
Subtotal		92.0	\$4,220,465	93.0	\$4,499,613
Unclassified					
Director of Environmental Management	0948F	1.0	98,343	1.0	102,676
Executive Assistant	0839A	1.0	60,806	1.0	63,502
Executive Assistant	0836A	1.0	75,247	1.0	78,672
Hearing Officer	0914F	1.0	94,287	1.0	98,518
Chief Hearing Officer	0711F	1.0	95,567	1.0	99,762
Office Manager	0824A	1.0	41,188	1.0	43,788
Administrative Assistant	0829A	1.0	55,068	1.0	57,485
Subtotal		7.0	\$520,506	7.0	\$544,403
Overtime			2,779		1,500
Turnover			(230,564)		(150,754)
Cost Allocations: To Natural Resources		(1.0)	(48,931)	(2.0)	(85,217)

# **Department of Environmental Management Bureau of Policy and Administration**

		FY 2001		FY 2002		
	<u>Grade</u>	FTE	Cost	FTE	Cost	
Cost Allocations: To Env. Protection		(3.5)	(151,348)	(8.0)	(370,193)	
Cost Allocations: From Env. Protection		3.0	163,421	3.0	174,707	
<b>Total Salaries</b>		97.5	\$4,476,329	93.0	\$4,614,059	
Benefits						
Retirement			397,439		364,382	
Medical			589,595		623,915	
Medical Benefits Salary Disbursement			4,622		6,257	
FICA			342,374		349,798	
Payroll Accrual			-		20,186	
<b>Total Salaries and Benefits</b>		97.5	\$5,810,359	93.0	\$5,978,597	
Cost Per FTE Position			59,593		64,286	
Statewide Benefit Assessment			140,040		144,518	
Temporary and Seasonal			52,326		39,450	
Payroll Costs		97.5	\$6,002,725	93.0	\$6,162,565	
Purchased Services						
Architect/Engineering Services			338,410		362,500	
Management/Audit Services			2,466,955		1,213,050	
Miscellaneous Special Services			64,229		45,350	
Total			\$2,869,594		\$1,620,900	
<b>Total Personnel</b>		97.5	\$8,872,319	93.0	\$7,783,465	
Distribution by Source of Funds						
General Revenue		76.0	6,183,521	66.0	4,881,896	
Federal Funds		2.0	332,057	2.0	317,262	
Restricted Receipts		18.5	2,267,964	24.0	2,463,379	
Other Funds		1.0	88,777	1.0	120,928	
Total: All Funds		97.5	\$8,872,319	93.0	\$7,783,465	

		FY 2001		FY	2002
	Grade	FTE	Cost	FTE	Cost
Classified					
Assoc. Director. for Natural Resources	0143A	1.0	95,031	1.0	99,053
Asst. Director, Natural Res. Dev. & Prot.	0140A	1.0	81,398	1.0	84,933
Chief, Div. of Parks & Recreation	0138A	1.0	73,071	1.0	76,260
Chief, Div. of Fish and Wildlife	0138A	1.0	74,975	1.0	78,225
Chief, Division of Forest Environment	0138A	1.0	75,130	1.0	78,378
Chief, Div. of Agriculture & Res. Marketing	0138A	1.0	71,777	1.0	76,316
Chief, Division of Enforcement	0138A	1.0	65,040	1.0	67,901
Chief, Div. of Coastal Resources (Acting)	0137A	1.0	62,406	1.0	65,173
Public Health Veterinarian	0136A	1.5	80,090	1.5	83,637
Deputy Chief, Parks & Recreation	0134A	1.0	64,252	1.0	67,007
Supervising Environmental Scientist	0134A	1.0	58,383	1.0	60,837
Deputy Chief	0134A	1.0	62,347	1.0	65,067
Environmental Police Officer 4	0133A	1.0	63,502	1.0	66,204
Principal Environmental Scientist	0132A	1.0	55,969	1.0	57,088
Deputy Chief, Freshwater Fish.	0132A	1.0	61,066	1.0	63,664
Deputy Chief, Wildlife	0132A	1.0	59,708	1.0	62,326
Deputy Chief, Marine Fish	0132A	1.0	44,937	1.0	46,930
Deputy Chief, Forest Environment	0132A	1.0	60,497	1.0	63,103
Deputy Chief, Agriculture & Res. Marketing	0132A	1.0	57,266	1.0	62,102
Programming Services Officer	0131A	1.0	52,671	1.0	54,985
Supervisor, State Parks	0330A	1.0	55,150	1.0	57,527
Supervising Biologist	0130A	4.0	213,262	4.0	222,529
Senior Environmental Biologist	0130A	2.0	107,607	2.0	112,205
Environmental Police Officer 3	0130A	3.0	167,358	3.0	174,777
Regional Park Manager	0329A	5.0	259,901	5.0	273,059
Principal Environmental Planner	0329A	1.0	52,169	1.0	55,214
Supervising Forester	0329A	4.0	205,937	4.0	217,087
Research Vessel Captain	0329A	1.0	50,302	1.0	52,510
Chief Implementation Aide	0328A	1.0	47,093	1.0	51,546
Environmental Police Officer 2	0328A	5.0	255,900	5.0	267,244
Administrative Court Officer	0328A	1.0	44,202	1.0	46,162
Principal Biologist	0327A	13.0	602,049	13.0	631,641
Senior Environmental Planner	0327A	1.0	45,350	1.0	48,642
State Hunter Safety Coordinator	0326A	2.0	91,102	2.0	95,614
Environmental Police Officer 1	0326A	26.0	1,178,439	26.0	1,231,798
Principal Forester	0326A	1.0	44,388	1.0	46,247
Assistant Regional Park Manager	0325A	3.0	133,653	3.0	139,968

		FY 2001		FY 2002	
	Grade	FTE	Cost	FTE	Cost
Senior Biologist	0325A	4.0	159,601	4.0	166,783
Administrative Officer	0124A	1.0	43,910	1.0	45,815
Superintendent of State Piers	0124A	2.0	80,875	2.0	87,691
Research Vessel 1st Mate	0124A	1.0	32,079	1.0	34,563
Superintendent of Property Control/Supplies	0323A	1.0	41,775	1.0	44,455
Senior Natural Resource Specialist	0323A	1.0	41,907	1.0	43,744
Senior Plan Pathologist	0323A	2.0	68,144	2.0	71,152
Biologist	0322A	3.0	99,745	3.0	107,910
Veterinary Paramedic	0322A	2.0	65,866	2.0	71,261
Assistant Superindent of State Piers	0322A	1.0	37,598	1.0	39,246
Assistant Administrative Officer	0321A	1.0	35,876	1.0	38,007
District Resource Manager	0321A	3.0	115,805	3.0	121,082
Principal Forest Ranger	0321A	2.0	77,762	2.0	81,116
Electrician Supervisor	0320A	1.0	34,835	1.0	36,363
Park Ranger Program Coordinator	0320A	1.0	32,893	1.0	34,907
Park Manager	0320A	4.0	141,822	4.0	152,484
Golf Course Maintenance Supervisor	0320A	1.0	28,757	1.0	30,032
Technical Staff Assistant	0320A	2.0	70,615	2.0	76,359
Supervisor, Inspection Ps & Pt Dis Control	0320A	1.0	34,461	1.0	35,975
Agricultural Products Inspector	0320A	2.0	68,157	2.0	71,016
Plant Pathologist	0320A	2.0	68,426	2.0	72,904
Assistant Business Management Officer	0319A	1.0	33,932	1.0	36,443
Senior Forest Ranger	0318A	7.0	243,520	7.0	255,815
Marine Maintenance Supervisor	0317G	2.0	62,759	2.0	66,747
Chief Clerk	0B16A	1.0	33,581	1.0	36,686
Assistant District Resource Manager	0316A	5.0	160,124	5.0	168,299
Communication Systems Operator	0316A	7.0	206,939	7.0	218,386
Park Construction & Repair Supervisor	0315A	1.0	32,662	1.0	34,147
Data Control Clerk	0315A	1.0	31,362	1.0	33,566
Park Caretaker Supervisor	0314G	11.0	336,755	11.0	353,318
Heavy Motor Equipment Operator	0314G	8.0	232,182	8.0	243,659
Carpenter	0314G	4.0	122,028	4.0	128,580
Senior Reconciliation Clerk	0314A	2.0	56,695	2.0	60,357
Senior Maintenance Technician	0314G	2.0	61,444	2.0	64,454
Senior Gardener	0313G	1.0	31,320	1.0	32,692
Fish Hatchery Supervisor	0313G	4.0	106,026	4.0	111,700
Laborer Supervisor	0313G	2.0	55,715	2.0	60,127
Pier Supervisor	0313G	2.0	60,107	2.0	63,185

		I	FY 2001	FY 2002	
	<b>Grade</b>	FTE	Cost	FTE	Cost
Supervising Word Processing Typist	0313G	1.0	30,866	1.0	32,198
Utility Motor Equipment Operator	0312G	3.0	88,501	3.0	92,466
Senior Janitor	0312A	1.0	27,935	1.0	29,315
Senior Word Processing Typist	0312A	4.0	105,119	4.0	111,376
Groundskeeper	0311G	2.0	57,814	2.0	60,626
Motor Equipment Operator	0311G	1.0	27,476	1.0	28,683
Semi-Skilled Laborer	0310G	18.0	502,635	18.0	526,646
Word Processing Typist	0310G	1.0	23,338	1.0	24,716
Laborer	0308G	16.0	410,173	16.0	430,621
Senior Clerk	0308G	2.0	44,128	2.0	46,084
Clerk Typist	0307A	1.0	24,275	1.0	25,436
Subtotal		243.5	\$9,463,706	243.5	\$9,942,152
Overtime			768,446		549,851
Turnover			(420,971)		(664,767)
Cost Allocations: From Policy & Admin.		1.0	48,931	2.0	85,217
<b>Total Salaries</b>		244.5	\$9,860,112	245.5	\$9,912,453
Benefits					
Retirement			814,561		752,602
Medical			1,614,655		1,771,519
Medical Benefits Salary Disbursement			14,549		12,912
FICA			921,667		928,935
Holiday Pay			250,415		223,250
Payroll Accrual			-		43,328
Total Salaries and Benefits		244.5	\$13,475,959	245.5	\$13,644,999
Cost Per FTE Position			55,116		55,580
Statewide Benefit Assessment			344,972		355,637
Temporary and Seasonal			1,992,455		2,078,062
Payroll Costs		244.5	\$15,813,386	245.5	\$16,078,698

		F	FY 2001	FY 2002		
	<b>Grade</b>	FTE	Cost	FTE	Cost	
Purchased Services						
Medical Services			6,000		6,000	
Architect/Engineering Services			380,116		300,664	
Lect/Ed/Prof/Art Services			3,028		-	
Buildings and Grounds Maintenance			366,196		372,000	
Security Services			14,282		15,067	
Legal Services			500		1,000	
Management/Audit Services			277,904		221,350	
Special Clerical Services			550		500	
Miscellaneous Special Services			249,019		107,250	
University/College Services			61,000		65,000	
Total			\$1,358,595		\$1,088,831	
<b>Total Personnel</b>		244.5	\$17,171,981	245.5	\$17,167,529	
Distribution by Source of Funds						
General Revenue		154.0	11,418,145	143.0	11,462,818	
Federal Funds		61.0	4,074,125	67.0	3,978,709	
Restricted Receipts		29.5	1,679,711	35.5	1,726,002	
<b>Total: All Funds</b>		244.5	\$17,171,981	245.5	\$17,167,529	

### **Department of Environmental Management Bureau of Environmental Protection**

		FY 2001		FY 2002	
	<u>Grade</u>	FTE	Cost	FTE	Cost
Classified					
Asst. Director, Air, Waste & Compliance	0140A	1.0	74,955	1.0	79,923
Assistant Director of Water Resources	0140A	1.0	78,154	1.0	81,543
Chief of Waste Management	0138A	1.0	64,523	1.0	69,596
Chief, Air Resources	0138A	1.0	75,756	1.0	78,994
Chief, Compliance & Inspection	0138A	1.0	72,792	1.0	75,985
Chief, Technical & Customer Assistance	0138A	1.0	68,141	1.0	71,134
Chief, Permitting	0138A	1.0	69,088	1.0	74,716
Chief, Watersheds & Standards	0138A	1.0	70,778	1.0	73,733
Deputy Chief Watersheds & Standards	0136A	1.0	69,533	1.0	71,331
Supervising Sanitary Engineer	0135A	7.0	439,835	7.0	462,545
Associate Supervising Sanitary Engineer	0134A	4.0	226,972	4.0	236,733
Supervising Environmental Scientist	0134A	8.0	490,177	8.0	517,388
Supervising Air Quality Specialist	0134A	2.0	119,456	2.0	127,135
Principal Sanitary Engineer	0333A	11.0	619,365	11.0	650,206
Principal Civil Engineer	0333A	2.0	116,395	2.0	121,735
Principal Environmental Scientist	0332A	13.0	710,672	13.0	749,852
Principal Air Quality Specialist	0332A	4.0	220,464	4.0	232,126
Senior Sanitary Engineer	0331A	17.0	838,246	17.0	884,691
Senior Air Quality Specialist	0330A	7.0	359,221	7.0	378,510
Senior Enviornmental Scientist	0330A	15.0	761,056	15.0	800,807
Supervising Biologist	0330A	1.0	50,622	1.0	55,066
Principal Environmental Planner	0329A	1.0	52,189	1.0	54,641
Civil Engineer	0327A	1.0	38,416	1.0	42,064
Engineering Technician IV	0327A	3.0	148,206	3.0	155,344
Principal Natural Resource Specialist	0327A	1.0	42,541	1.0	45,389
Sanitary Engineer	0327A	11.0	443,362	11.0	473,039
Senior Environmental Planner	0327A	6.0	242,614	6.0	254,685
Air Quality Specialist	0326A	13.0	509,664	13.0	540,839
Environmental Scientist	0326A	21.0	875,602	21.0	921,375
Junior Sanitary Engineer	0326A	18.0	644,465	18.0	679,659
Administrative Officer	0324A	3.0	124,007	3.0	131,975
Senior Information & Public Relations Spec.	0324A	1.0	39,384	1.0	42,344
Engineering Technician III	0323A	8.0	317,936	8.0	334,718
Senior Natural Resource Specialist	0323A	12.0	381,016	12.0	405,817
Senior Sanitarian	0323A	1.0	38,412	1.0	40,098
Office Manager	0123A	1.0	36,718	1.0	38,613

### **Department of Environmental Management Bureau of Environmental Protection**

		FY 2001		FY 2002	
	<b>Grade</b>	FTE	Cost	FTE	Cost
Data Entry Unit Supervisor	0321A	2.0	83,233	2.0	87,493
Technical Staff Assistant	0320A	6.0	199,213	6.0	209,533
Environmental Quality Technician	0319A	7.0	218,936	7.0	229,028
Natural Resource Specialist	0319A	1.0	28,166	1.0	29,415
Information Services Technician I	0316A	3.0	87,643	3.0	93,818
Chief Clerk	0316A	1.0	29,986	1.0	31,978
Data Control Clerk	0315A	8.0	222,890	7.0	210,348
Electronic Computer Operator	0315A	3.0	89,157	3.0	93,525
Paralegal Aide	0314A	1.0	29,188	1.0	30,471
Principal Clerk Stenographer	0313A	1.0	28,542	1.0	29,795
Sr. Word Processing Typist	0312A	2.0	57,749	2.0	60,736
Word Processing Typist	0310A	4.0	107,887	4.0	112,946
Senior Clerk Typist	0309A	2.0	49,354	2.0	52,593
Subtotal		242.0	\$10,762,676	241.0	\$11,326,028
			04.005		12 000
Overtime			84,025		42,000
Turnover			(399,678)		(398,526)
Cost Allocations: To Policy & Admin.		(3.0)	(163,421)	(3.0)	(174,707)
Cost Allocations: From Policy & Admin.		3.5	151,348	8.0	370,193
<b>Total Salaries</b>		242.5	\$10,434,950	246.0	\$11,164,988
Benefits					
Retirement			915,678		891,807
Medical			1,520,677		1,698,560
Medical Benefits Salary Reimbursement			12,324		12,607
FICA			796,457		852,544
Holiday Pay			650		-
Payroll Accrual			-		45,401
<b>Total Salaries and Benefits</b>		242.5	\$13,680,736	246.0	\$14,665,907
Cost Per FTE Position			56,415		59,618

### **Department of Environmental Management Bureau of Environmental Protection**

	]	FY 2001	FY 2002		
	Grade FTE	Cost	FTE	Cost	
States in Dan St. A second		225 000		240.265	
Statewide Benefit Assessment		325,000		349,265	
Temporary and Seasonal		35,414		-	
Payroll Costs	242.5	\$14,041,150	246.0	\$15,015,172	
Purchased Services					
Medical Services		2,064		1,500	
Architect/Engineering Services		1,929,733		1,262,228	
Educational/Professional Services		30,000		-	
Legal Services		1,591		1,500	
Management/Audit Services		51,922		-	
Special Clerical Services		1,784		6,000	
Miscellaneous Special Services		508		10,281	
University/College Services		224,000		135,000	
Total		\$2,241,602		\$1,416,509	
<b>Total Personnel</b>	242.5	\$16,282,752	246.0	\$16,431,681	
Distribution by Source of Funds					
General Revenue	138.0	8,396,880	125.0	8,736,971	
Federal Funds	80.0	6,293,204	86.0	5,679,211	
Restricted Receipts	23.5	1,539,702	34.0	1,960,141	
Other Funds	1.0	52,966	1.0	55,358	
<b>Total: All Funds</b>	242.5	\$16,282,752	246.0	\$16,431,681	

# **Coastal Resources Management Council**

		]	FY 2001	FY 2002	
	<u>Grade</u>	FTE	Cost	FTE	Cost
Classified					
Supervising Civil Engineer (Water Resrcs)	0335	1.0	62,783	1.0	65,548
Supervising Environmental Scientist	0334	1.0	57,189	1.0	60,528
Principal Civil Engineer (NR)	0333	2.0	113,599	2.0	118,497
Technical Support Specialist	0332	1.0	57,063	1.0	59,529
Chief Resource Specialist	0131	1.0	57,382	1.0	60,696
Supervising Environmental Planner	0331	1.0	49,505	1.0	53,391
Senior Environmental Scientist	0330	4.0	182,148	4.0	193,114
Marine Resources Specialist	0327	1.0	38,126	1.0	41,592
Fiscal Management Officer	0B26	1.0	49,596	1.0	53,107
Engineering Tech IV	0327	1.0	42,992	1.0	46,502
Coastal Geologist	0326	1.0	37,841	1.0	42,140
Environmental Scientist	0326	3.0	103,777	3.0	111,828
Administrative Officer	0324	1.0	39,626	1.0	42,589
Engineering Technician III	0323	1.0	38,634	1.0	41,633
Applications Coordinator	0320	1.0	33,468	1.0	35,782
Chief Clerk	0B16	1.0	34,129	1.0	36,541
Data Control Clerk	0315	1.0	28,545	1.0	30,336
Information Aide	0315	1.0	30,956	1.0	32,920
Senior Word Processing Typist	0312	1.0	25,307	1.0	27,411
Subtotal		25.0	\$1,082,666	25.0	\$1,153,684
Unclassified					
Director	0845	1.0	100,774	1.0	108,291
Aquaculture Coordinator	0829	1.0	43,882	1.0	47,519
Clerk-Secretary	0814	1.0	29,399	1.0	32,391
Subtotal		3.0	\$174,055	3.0	\$188,201
Overtime			2,365		-
<b>Total Salaries</b>		28.0	\$1,259,086	28.0	\$1,341,885
Benefits					
Retirement			111,218		105,071
Medical			184,736		209,084
Medical Benefits Salary Disbursements			1,690		390
FICA			95,119		101,161

# **Coastal Resources Management Council**

		]	FY 2001	FY 2002		
	<u>Grade</u>	FTE	Cost	FTE	Cost	
Payroll Accrual			-		6,427	
<b>Total Salaries and Benefits</b>		28.0	\$1,651,849	28.0	\$1,764,018	
Cost Per FTE Position			58,995		63,001	
Statewide Benefit Assessment			39,517		42,135	
Payroll Costs		28.0	\$1,691,366	28.0	\$1,806,153	
Purchased Services						
Educational/Professional Services			51,663		40,500	
Legal Services			127,500		126,000	
Management/Audit Services			3,573		-	
Special Clerical Services			17,800		13,800	
Miscellaneous Special Services			82,926		42,924	
University/College Services			33,656		-	
Total			\$317,118		\$223,224	
<b>Total Personnel</b>		28.0	\$2,008,484	28.0	\$2,029,377	
Distribution by Source of Funds						
General Revenue		15.0	1,069,458	15.0	1,122,709	
Federal Funds		13.0	939,026	13.0	906,668	
<b>Total: All Funds</b>		28.0	\$2,008,484	28.0	\$2,029,377	

## **State Water Resources Board**

		FY	2001	FY	2002
	<b>Grade</b>	FTE	Cost	FTE	Cost
Classified					
Staff Director	137A	1.0	72,319	1.0	75,395
Supervising Civil Engineer	135A	1.0	61,385	1.0	64,016
Chief Business Mgmt. Officer	134A	1.0	60,558 <sup>(2)</sup>	1.0	62,173 <sup>(4)</sup>
Programming Services Officer	131A	2.0	92,789 <sup>(1)</sup>	2.0	98,988 <sup>(3)</sup>
Supervising Planner	131A	1.0	48 <b>,</b> 771 <sup>(1)</sup>	1.0	53,098 <sup>(3)</sup>
Real Estate Appraisal I	327A	1.0	46,643	1.0	48,642
Personnel Aide	319A	1.0	31,250 <sup>(1)</sup>	1.0	33,754 <sup>(3,5)</sup>
Subtotal		8.0	\$413,715	8.0	\$436,066
Unclassified					
General Manager	897F	1.0	85,233	1.0	89,662 <sup>(5)</sup>
Turnover			(9,881)		(19,069)
<b>Total Salaries</b>		9.0	\$489,067	9.0	\$506,659
Benefits					
Retirement			43,282		38,900
Medical			53,838		56,225
FICA			37,195		38,525
Payroll Accrual			-		2,322
<b>Total Salaries and Benefits</b>		9.0	\$623,382	9.0	\$642,631
Cost Per FTE Position			69,265		71,403
Statewide Benefit Assessment			15,364		15,910
Payroll Costs		9.0	\$638,746	9.0	\$658,541
Purchased Services					
Architect/Engineering Services			75,000		75,000
Buildings and Grounds Maintenance			5,511		5,511
Security Services			4,200		4,200
·					

### **State Water Resources Board**

		FY 2001		FY 2002	
	<u>Grade</u>	FTE	Cost	FTE	Cost
Management/Audit Services			2,000		2,000
Special Clerical Services			632		632
Miscellaneous Special Services			292		292
Total			\$87,635		\$87,635
<b>Total Personnel</b>		9.0	\$726,381	9.0	\$746,176
Distribution by Source of Funds					
General Revenue		9.0	726,381	9.0	746,176
Total: All Funds		9.0	\$726,381	9.0	\$746,176

# Department of Transportation Agency Summary

	FY 2001		FY 2002		
	FTE	Cost	FTE	Cost	
Distribution by Category					
Classified	859.8	34,938,562	859.8	36,869,857	
Unclassified	4.5	298,046	4.5	311,977	
Overtime		3,616,865		3,613,414	
Turnover		(195,813)		-	
<b>Total Salaries</b>	864.3	\$38,657,660	864.3	\$40,795,248	
Benefits					
Retirement		3,099,948		2,908,397	
Medical		5,937,004		6,632,960	
Medical Benefits Salary Disbursement		39,702		40,196	
FICA		2,954,581		3,117,964	
Holiday Pay		26,390		26,000	
Payroll Accrual		-		176,564	
<b>Total Salaries and Benefits</b>	864.3	\$50,715,285	864.3	\$53,697,329	
Cost Per FTE Position		58,678		62,128	
Statewide Benefit Assessment		1,099,162		1,166,328	
Cost Allocation to Military Staff		(35,702)		(37,552)	
Payroll Costs	864.3	\$51,778,745	864.3	\$54,826,105	
Purchased Services					
Architect/Engineering Services		22,660,000		21,629,073	
Educational/Professional/Art Services		500,000		500,000	
Buildings and Grounds Maintenance		20,975		20,975	
Security Services		300		300	
Legal Services		10,000		10,000	
Management/Audit Services		5,000		5,000	
Special Clerical Services		10,500		10,500	
Miscellaneous Special Services		172,247		178,600	
Total		\$23,379,022		\$22,354,448	

# Department of Transportation Agency Summary

	F	Y 2001	FY 2002		
	<u>FTE</u>	Cost	FTE	Cost	
<b>Total Personnel</b>	864.3	\$75,157,767	864.3	\$77,180,553	
Distribution by Source of Funds					
Federal Funds	498.0	51,881,836	498.0	53,507,747	
Restricted Receipts	-	2,560,000	-	1,529,073	
Other Funds	366.3	20,715,931	366.3	22,143,733	
<b>Total: All Funds</b>	864.3	\$75,157,767	864.3	\$77,180,553	

# Department of Transportation Central Management

		FY 2001		FY 2002		
	<u>Grade</u>	FTE	Cost	FTE	Cost	
Classified						
Deputy Director (DOT)	0148 A	1.0	86,932	1.0	88,216	
Assistant Director for Legal Services (DOT)	0141 A	1.0	83,081	1.0	86,617	
Human Resources Administrator (DOT)	0141 A	1.0	84,741	1.0	88,457	
Admin. for Policy & Com Aff (DOT)	0139 A	1.0	73,684	1.0	78,211	
Administrator for Prop Mgmt & Real Estate	0139 A	1.0	66,299	1.0	70,244	
Chief of Legal Services	0139 A	2.0	140,778	2.0	152,594	
Chief, State Highway Safe Programs (DOT)	0136 A	1.0	70,623	1.0	73,647	
Chief, Office of Communication (DOT)	0135 A	1.0	58,601	1.0	61,014	
Human Resources Coordinator	0135 A	2.0	133,583	2.0	139,373	
Senior Legal Counsel	0134 A	2.0	115,337	2.0	120,764	
Investigative Auditor	0133 A	1.0	57,333	1.0	63,382	
Legal Counsel	0132 A	1.5	72,976	1.5	77,670	
Programming Services Officer	0131 A	1.0	50,275	1.0	54,507	
Chief of Administrative Services	0030 A	1.0	54,890	1.0	57,251	
Assistant Ind Rep (Ec Dev)	0128 A	1.0	48,351	1.0	50,514	
Superv. Employee Relations Officer	0128 A	1.0	44,920	1.0	48,514	
Coordinator State & Local Hwy Sfty Prg	0027 A	1.0	49,118	1.0	51,209	
Principal Information & Pulic Relations Spec.	0126 A	1.0	46,841	1.0	48,795	
Sr. Real Estate Specialist (DOT)	0126 A	1.0	44,482	1.0	48,145	
Administrative Officer	0124 A	1.0	43,706	1.0	45,509	
Assistant Chief, Empl Relations Officer	0124 A	1.0	42,395	1.0	44,952	
Sr. Information & Public Relations Spec.	0124 A	2.0	69,438	2.0	75,407	
Senior Accountant	0023 A	1.0	32,576	1.0	35,497	
Employee Relations Officer	0122 A	1.0	30,772	1.0	32,977	
Assistant Adminstratvie Officer	0121 A	1.0	32,386	1.0	36,052	
Highway Safety Field Rep	0020 A	1.0	34,176	1.0	36,474	
Technical Staff Assistant	0K20 A	1.0	38,738	1.0	41,214	
Legal Assistant	0019 A	1.0	36,062	1.0	37,622	
Executive Assistant	0118 A	4.0	121,859	4.0	129,127	
Clerk Secretary	0K16 A	1.0	34,614	1.0	36,092	
Sr. Word Processing Typist	0012 A	1.0	26,664	1.0	27,836	
Subtotal		38.5	\$1,926,231	38.5	\$2,037,883	
Unclassified						
Director, Department of Transportation	0947KF	1.0	106,393	1.0	114,073	
Staff Attorney VII	0840 A	1.0	77,561	1.0	79,090	

# Department of Transportation Central Management

		FY 2001		FY 2002		
	<u>Grade</u>	FTE	Cost	FTE	Cost	
Administrative Assistant	0825 A	1.0	37,495	1.0	39,395	
Assistant Legal Counsel	0822 A	0.5	38,111	0.5	39,788	
Special Projects Manager	0822 A	1.0	38,486	1.0	39,631	
Subtotal		4.5	\$298,046	4.5	\$311,977	
Turnover			(26,994)		-	
<b>Total Salaries</b>		43.0	\$2,197,283	43.0	\$2,349,860	
Benefits						
Retirement			194,734		183,994	
Medical			292,851		330,198	
Medical Benefits Salary Disbursement			1,300		1,300	
FICA			168,094		179,764	
Payroll Accrual			-		10,942	
<b>Total Salaries and Benefits</b>		43.0	\$2,854,262	43.0	\$3,056,058	
Cost Per FTE Position			66,378		71,071	
Statewide Benefit Assessment			68,997		73,785	
Payroll Costs		43.0	\$2,923,259	43.0	\$3,129,843	
Purchased Services						
Educational/Professional/Art Services			500,000		500,000	
Legal Services			10,000		10,000	
Special Clerical Services			6,500		6,500	
Miscellaneous Special Services			115,647		122,000	
Total			\$632,147		\$638,500	
<b>Total Personnel</b>		43.0	\$3,555,406	43.0	\$3,768,343	

# Department of Transportation Central Management

		FY 2001		FY 2002	
	<u>Grade</u>	FTE	Cost	FTE	Cost
Distribution by Source of Funds		1.0	000 5 10	1.0	
Federal Funds Other Funds		4.0 39.0	809,548 2,745,858	4.0 39.0	820,474 2,947,869
Total: All Funds		43.0	\$3,555,406	43.0	\$3,768,343

# Department of Transportation Management and Budget

		FY 2001		FY 2002		
	<u>Grade</u>	FTE	Cost	FTE	Cost	
Classified						
Transportation Support Administrator (DOT)	0145 A	1.0	99,579	1.0	105,755	
Associate Director (Financial Management)	0144 A	1.0	87,482	1.0	92,335	
Asst Dir for Adiminstrative Srvs (DOT)	0143 A	1.0	84,701	1.0	93,724	
Chief, External Audit and Review (DOT)	0140 A	1.0	80,705	1.0	84,153	
Chief, Data Mgmt Operations (DOT)	0139 A	1.0	75,828	1.0	79,123	
Contracts/Specs & Administrator (DOT)	0139 A	1.0	75,237	1.0	81,468	
Deputy Chief Program Support (DOT)	0136 A	1.0	69,352	1.0	72,311	
Chief Facilities Mgmt. Oficer (DOT)	0135 A	1.0	66,915	1.0	70,596	
Programmer/Analyst III (Oracle)	0135 A	1.0	59,332	1.0	64,476	
Asst. Admin. Financial Mgmt.	0134 A	1.0	58,849	1.0	65,996	
Programmer/Analyst II (oracle)	0032 A	1.0	53,815	1.0	57,079	
Tech Support Spec.II (Unix/Ntwk)	0032 A	1.0	53,053	1.0	57,428	
Programmer/Analyst I (Oracle)	0028 A	1.0	46,812	1.0	49,724	
Tech Support Spec I (Unix/Ntwrk)	0028 A	1.0	48,855	1.0	50,881	
Fiscal Management Officer	0K26 A	1.0	52,697	1.0	55,135	
Asst. Chf Emp. Relations Officer	0124 A	1.0	43,910	1.0	45,815	
Implementation Aide	0122 A	1.0	33,582	1.0	35,057	
Engr. Tech. II (Administatv svs)	0019 A	1.0	35,910	1.0	37,427	
Executive Assistant	0118 A	1.0	27,623	1.0	29,456	
Payroll Office Supervisor	0017 A	1.0	32,327	1.0	33,694	
Clerk Secretary	0K16 A	3.0	93,844	3.0	99,318	
Sr. Word Processing Typist	0012 A	2.0	47,844	2.0	50,773	
Subtotal		25.0	\$1,328,252	25.0	\$1,411,724	
<b>Total Salaries</b>		25.0	\$1,328,252	25.0	\$1,411,724	
Benefits						
Retirement			117,548		110,538	
Medical			156,759		173,907	
Medical Benefits Salary Disbursement			1,690		1,690	
FICA			101,611		107,997	
Payroll Accrual			-		6,720	
<b>Total Salaries and Benefits</b>		25.0	\$1,705,860	25.0	\$1,812,576	

# Department of Transportation Management and Budget

		FY 2001		FY 2002	
	Grade	FTE	Cost	FTE	Cost
Cost Per FTE Position			68,234		72,503
Statewide Benefit Assessment			41,707		44,327
<b>Total Personnel</b>		25.0	\$1,747,567	25.0	\$1,856,903
<b>Distribution by Source of Funds</b> Other Funds		25.0	1,747,567	25.0	1,856,903
<b>Total: All Funds</b>		25.0	\$1,747,567	25.0	\$1,856,903

## **Department of Transportation Infrastructure (Maintenance)**

		FY 2001		FY 2002	
	<b>Grade</b>	FTE	Cost	FTE	Cost
Classified					
Admin Highway & Bridge Maint Oper.	0145 A	1.0	97,079	1.0	104,073
Managing Engineer (DOT)	0141 A	1.0	79,653	1.0	83,327
Chief Civil Engineer (Const & Maint)	0138 A	1.0	68,141	1.0	71,134
Chief Civil Engineer (Tran Planning)	0138 A	1.0	75,107	1.0	78,355
Chief Highway Maint Field Operat (DOT)	0135 A	1.0	67,409	1.0	70,335
Supervisor Civil Eng. (Const. & Main.)	0135 A	1.0	65,579	1.0	69,725
Chief Business Management Officer	0134 A	1.0	60,724	1.0	66,070
Chief Highway Maintenance Supervisor	0331 A	5.0	282,024	5.0	296,650
Programming Services Officer	0131 A	1.0	55,296	1.0	60,644
Programmer/Analyst I (Oracle)	0028 A	1.0	38,940	1.0	41,519
Engineering Tech IV (Const & Maint)	0327 A	1.0	49,252	1.0	51,375
Chief of Motor Pool & Maintenance	0326 A	1.0	48,644	1.0	50,665
Fiscal Management Officer	0H26 A	1.0	44,389	1.0	47,231
Sr. Landscapte Architect	0026 A	1.0	46,141	1.0	48,105
Highway Maintenance Supv. (Bridge)	0325 A	1.0	42,787	1.0	45,902
Highway Maintenance Supv. (Landscape)	0325 A	1.0	39,298	1.0	43,076
Highway Maintenance Supv. (Roads)	0325 A	7.0	304,364	7.0	324,271
Electrical Inspector (Transportation)	0323 A	8.0	307,983	8.0	326,542
Office Manager	0123 A	1.0	38,111	1.0	41,181
Employee Relations Officer	0122 A	1.0	36,773	1.0	38,303
Supervising Preaudit Clerk	0321 A	1.0	38,882	1.0	40,861
Road Maintenance Supervisor (Bridge)	0319 G	3.0	98,816	3.0	104,502
Road Maintenance Supervisor (Roads)	0319 A	20.0	692,166	20.0	730,660
Automotive Service Specialist	0318 A	1.0	35,360	1.0	37,307
Billing Specialist (DOT)	0318 A	5.0	173,947	5.0	182,964
Carpenter Supervisor	0318 G	1.0	30,748	1.0	32,062
Diesel Truck & Heavy Equip. Mechanic	0318 A	3.0	102,527	3.0	107,202
Electronics Technician	0318 A	1.0	30,579	1.0	32,338
Mason Supervisor	0318 G	1.0	31,518	1.0	32,902
Traffic Sign Technician	0317 G	2.0	60,777	2.0	64,013
Chief Clerk	0A16 A	1.0	31,798	1.0	34,665
Communications Systems Operator (DOT)	0316 A	10.0	289,290	10.0	305,917
Landscape Technician	0316 A	1.0	26,895	1.0	28,538
Plumber	0316 G	1.0	27,510	1.0	28,721
Power Shovel Operator	0315 G	1.0	33,033	1.0	34,671
Automotive Mechanic	0314 G	6.0	188,019	6.0	198,008

## **Department of Transportation Infrastructure (Maintenance)**

		FY 2001		FY 2002	
	<b>Grade</b>	FTE	Cost	FTE	Cost
Bridge Maintenance Worker	0314 G	13.0	354,174	13.0	380,136
Carpenter	0314 G	1.0	26,665	1.0	28,000
Fiscal Clerk	0314 A	1.0	30,965	1.0	32,298
Heavy Motor Equipment Operator	0314 G	24.0	726,202	24.0	766,404
Mason	0314 G	10.0	294,225	10.0	312,112
Laborer Supervisor	0313 G	2.0	61,711	2.0	64,703
Sr. Word Processing Typist	0312 A	2.0	49,041	2.0	52,262
Utility Motor Equipment Operator	0312 G	2.0	60,682	2.0	63,343
Motor Equipment Operator	0311 G	104.0	2,743,730	104.0	2,892,619
Sr. Clerk-Stenographer	0310 A	1.0	26,732	1.0	27,906
Motorist Aide Clerk	0309 G	1.0	28,186	1.0	29,421
Clerk-Dispatcher	0308 G	6.0	162,475	6.0	170,982
Laborer	0308 G	4.0	113,120	4.0	118,076
Cleaner (Public Buildings)	0301 W	0.3	7,482	0.3	7,584
Subtotal		266.3	\$8,424,949	266.3	\$8,899,660
Overtime			1,549,757		1,576,854
Turnover			(168,819)		-
<b>Total Salaries</b>		266.3	\$9,805,887	266.3	\$10,476,514
Benefits					
Retirement			732,390		696,844
Medical			1,801,047		2,034,925
Medical Benefits Salary Disbursement			17,082		17,082
FICA			750,150		801,453
			26.200		2 < 0.00
Holiday Pay			26,390		26,000
Payroll Accrual			-		42,362
Total Salaries and Benefits		266.3	\$13,132,946	266.3	\$14,095,180
Cost Per FTE Position			49,316		52,930
Statewide Benefit Assessment			259,242		279,449
Payroll Costs		266.3	\$13,392,188	266.3	\$14,374,629

## **Department of Transportation Infrastructure (Maintenance)**

		F	<b>FY 2001</b>	F	TY 2002
	<b>Grade</b>	FTE	Cost	FTE	Cost
Purchased Services					
Architect/Engineering Services			100,000		100,000
Buildings and Grounds Maintenance			20,975		20,975
Security Services			300		300
Miscellaneous Special Services			56,600		56,600
Total			\$177,875		\$177,875
<b>Total Personnel</b>		266.3	\$13,570,063	266.3	\$14,552,504
<b>Distribution by Source of Funds</b> Other Funds		266.3	13,570,063	266.3	14,552,504
Total: All Funds		266.3	\$13,570,063	266.3	\$14,552,504

		FY 2001		FY 2002	
	<u>Grade</u>	FTE	Cost	FTE	Cost
Classified					
Chief Engineer (DOT)	0149 A	2.0	232,894	2.0	243,063
Chief Design Engineer (DOT)	0144 A	1.0	97,429	1.0	101,646
Asst. Director for Policy & Planning (DOT)	0143 A	1.0	89,135	1.0	95,436
Chief, Transportation Projects Eng (DOT)	0143 A	2.0	177,154	2.0	184,353
Managing Engineer (DOT)	0141 A	4.0	334,474	4.0	349,951
Administrator Highway & Bridge Cons. Oper	0140 A	1.0	79,961	1.0	84,004
Chief, Special Projects Engineer (DOT)	0140 A	1.0	72,920	1.0	77,339
Administrator Mass Transit Programs (DOT)	0139 A	1.0	76,443	1.0	79,729
Asst Motor Vehicle Admin Fld Services	0139 A	1.0	78,863	1.0	82,113
Chief Civil Engineer (Bridge Design)	0138 A	2.0	140,332	2.0	149,468
Chief Civil Engineer (Construction & Maint)	0138 A	3.0	198,113	3.0	218,653
Chief Civil Engineer (Materials)	0138 A	1.0	72,519	1.0	75,626
Chief Civil Engineer (Road Design)	0138 A	3.0	211,405	3.0	223,975
Chief Civil Engineer (Trans./Planning)	0138 A	1.0	72,969	1.0	76,070
Chief Civil Engineer (Traffic Design)	0138 A	1.0	73,580	1.0	76,673
Administr Extnl Cvl Rights Program (DOT)	0136 A	1.0	54,218	1.0	59,400
Mgr. Of Survey Operations (DOT)	0135 A	1.0	54,739	1.0	59,897
Mgr.St. Traffic Operation Center (DOT)	0135 A	1.0	63,684	1.0	70,022
Tech Support Spec. III (Unix/Ntw)	0135 A	1.0	59,596	1.0	64,736
Asst Chief Highway & Bridge Const Oper	0133 A	5.0	304,786	5.0	319,213
Chief of Elec & Traf Construction Project	0133 A	1.0	55,624	1.0	57,626
Fleet Mngmt.Officer (DOT)	0133 A	1.0	61,471	1.0	64,706
Investigative Auditor	0133 A	1.0	60,734	1.0	63,328
Principal Civil Engineer (Design)	0033 A	19.0	1,133,930	19.0	1,194,164
Principal Civil Engineer (Materials)	0033 A	4.0	230,975	4.0	240,071
Principal Civil Engineer (Trans Plan)	0033 A	1.0	62,426	1.0	65,144
Chief Real Estate Specialist (DOT)	0032 A	1.0	59,120	1.0	61,674
Manager Georgraphic Info. Sys	0132 A	1.0	60,025	1.0	62,638
Professional Land Surveyor	0032 A	7.0	404,664	7.0	422,345
Programmer/Analyst II (Oracle)	0032 A	2.0	105,539	2.0	114,611
Programmer/Analyst II (Oracle)	0132 A	1.0	52,238	1.0	54,535
Real Estate Appraiser III	0032 A	1.0	58,867	1.0	61,425
Sprvg. Landscape Architect	0032 A	1.0	60,516	1.0	63,122
Tech. Support Spec. II (Unix/ntwk)	0032 A	1.0	48,641	1.0	53,043
Industrial Rep (Bus & Induct)	0131 A	1.0	62,109	1.0	64,832
Programming Services Officer	0131 A	1.0	44,374	1.0	48,309

		F	Y 2001	FY	Y 2002
	<b>Grade</b>	FTE	Cost	FTE	Cost
Senior Civil Engineer (Constr. & Maint)	0031 A	11.0	600,877	11.0	633,842
Senior Civil Engineer (Constr. & Maint)	0331 A	1.0	56,116	1.0	58,468
Senior Civil Engineer (Design)	0031 A	10.0	511,242	10.0	545,294
Senior Civil Engineer (Materials)	0031 A	6.0	305,337	6.0	318,080
Senior Civil Engineer (Trans Planning)	0031 A	2.0	107,360	2.0	114,526
Supervising Accountant	0131 A	2.0	109,830	2.0	117,684
Supervising Historic Presevation Spec.	0031 A	1.0	55,068	1.0	57,485
Supervisor, Materials Standard Compliance	0031 A	2.0	115,373	2.0	120,404
Supervising Engineer Tech (Const Mgmt)	0031 A	1.0	55,505	1.0	57,916
Supervising Planner	0131 A	5.0	283,779	5.0	296,978
Sr Environmental Scientist	0030 A	2.0	91,869	2.0	97,678
Chief Comm Liaison Officer	0129 A	1.0	49,138	1.0	53,209
Prin Real Estate Specialist	0029 A	3.0	156,116	3.0	163,155
Principal Chemist	0029 A	1.0	52,488	1.0	54,700
Principal Planner	0029 A	3.0	151,153	3.0	159,002
Real Estate Appraiser II	0029 A	4.0	197,963	4.0	206,478
Monitor Advocate/Chp Coord (DOT)	0028 A	1.0	38,509	1.0	41,643
Principal Program Analyst	0K28 A	1.0	54,644	1.0	57,007
Principal Auditor	0028 A	1.0	47,700	1.0	51,730
Programmer/Analyst I (Oracle)	0028 A	4.0	176,813	4.0	189,046
Supervising Electrical Inspector	0028 A	1.0	46,679	1.0	50,352
Technical Support Specialst (Unix./Ntwrk)	0028 A	1.0	42,966	1.0	47,554
Civil Engineer	0027 A	25.0	1,046,756	25.0	1,113,765
Civil Engineer	0327 A	1.0	37,004	1.0	39,908
Engineer Technician IV (Materials)	0027 A	6.0	290,703	6.0	306,292
Engineer Technician IV (Adm. Services)	0027 A	5.0	245,203	5.0	255,725
Engineer Technician IV (Const & Main)	0027 A	35.0	1,619,418	35.0	1,715,781
Engineer Technician IV (Const & Main)	0327 A	1.0	49,163	1.0	51,287
Real Estate Appraiser I	0027 A	6.0	273,003	6.0	284,456
Supervising Bridge Safety Inspector	0027 A	4.0	196,829	4.0	205,190
Sr External Equal Opp Compliance Officer	0027 A	2.0	97,278	2.0	102,124
Environmental Scientist	0026 A	2.0	72,466	2.0	78,134
Geographic Information Systems Specialist	0026 A	5.0	195,765	5.0	207,850
Senior Chemist	0026 A	1.0	46,886	1.0	48,839
Senior Landscape Architect	0026 A	1.0	34,631	1.0	37,376
Senior Planner	0026 A	3.0	138,116	3.0	144,946
Senior Real Estate Specialist (DOT)	0026 A	12.0	539,279	12.0	570,879

		F	Y 2001	F	Y 2002
	<b>Grade</b>	FTE	Cost	FTE	Cost
Survey Party Chief	0026 A	4.0	184,717	4.0	192,742
Highway Maintenance Supervisor (Traffic Co	0325 A	2.0	88,909	2.0	92,707
Senior Auditor	0025 A	4.0	160,193	4.0	167,235
Senior Historic Preservation Specialst (Ar.H)	0025 A	2.0	70,804	2.0	73,920
Administrative Officer	0024 A	1.0	43,910	1.0	45,815
Chief Field Investigator (Gen)	0K24 A	2.0	89,912	2.0	95,611
Community Liaison Officer	0024 A	2.0	78,836	2.0	83,681
Senior Photographic Specialist	0024 A	2.0	79,856	2.0	83,366
Systems Analyst	0024 A	1.0	33,851	1.0	36,505
Systems Support Technician III	0024 A	1.0	35,688	1.0	38,004
Bridge Safety Inspector	0023 A	6.0	236,287	6.0	249,415
Chemist	0023 A	1.0	41,454	1.0	43,486
Electrical Inspector (Trans)	0023 A	5.0	195,870	5.0	206,796
Electrical Inspector (Trans)	0323 A	1.0	41,735	1.0	43,473
Engineering Tech III (Constr. Re.)	0023 A	3.0	122,803	3.0	129,677
Engineer Technician III (Adm. Services)	0023 A	11.0	452,697	11.0	476,245
Engineer Technician III (Const & Main)	0023 A	22.0	853,958	22.0	903,752
Engineer Technician III (Materials)	0023 A	24.0	967,049	24.0	1,015,045
Engineer Technician III (Surveyor-in-Trng)	0023 A	2.0	79,286	2.0	84,867
Ext Equal Opportunity Officer	0023 A	2.0	78,249	2.0	82,860
Landscape Architect	0023 A	2.0	77,861	2.0	82,553
Office Manager	0123 A	1.0	34,074	1.0	35,512
Office Manager	0K23 A	2.0	83,785	2.0	88,954
Real Estate Specialist	0023 A	1.0	36,718	1.0	39,668
Senior Accountant	0023 A	3.0	118,033	3.0	124,129
Senior Draftsperson	0023 A	2.0	81,528	2.0	86,615
Auditor	0K22 A	4.0	156,987	4.0	163,889
Implementation Aide	0122 A	1.0	37,773	1.0	40,924
Planner	0022 A	7.0	271,815	7.0	285,218
Senior Building Construction Inspector	0022 A	1.0	38,641	1.0	40,945
Assistant Adm Officer	0121 A	1.0	38,642	1.0	40,299
Systems Support Technician II	0021 A	1.0	38,386	1.0	40,047
Accountant	0020 A	1.0	28,811	1.0	30,418
Assistant Business Management Officer	0119 A	1.0	29,494	1.0	31,065
Draftsperson Civil Engineer	0019 A	1.0	36,445	1.0	38,042
Engineering Tech II (Constr Rec)	0019 A	5.0	166,782	5.0	177,284
Engineer Technician II (Const & Maint.)	0019 A	32.0	1,130,606	32.0	1,185,328

		FY 2001		FY 2002	
	<b>Grade</b>	FTE	Cost	FTE	Cost
Engineer Technician II (Const & Maint.)	0319 A	2.0	70,443	2.0	74,794
Engineer Technician II (Materials)	0019 A	14.0	482,333	14.0	503,069
Engineer Technician II (Survey)	0019 A	21.0	718,374	21.0	757,948
Engineer Technician II (Survey)	0319 A	1.0	32,585	1.0	34,794
Engineer Technician II (Administr Sv.)	0019 A	13.0	459,390	13.0	482,545
Road Maintenance Supervisor (Traffic)	0319 A	1.0	33,405	1.0	36,214
Automotive Service Specialist	0018 A	1.0	27,180	1.0	29,002
Billing Specialist (DOT)	0018 A	5.0	165,672	5.0	173,576
Executive Assistant	0018 A	1.0	29,357	1.0	31,343
Systems Support Tech I	0018 A	1.0	27,602	1.0	29,489
Clerk Secretary	0K16 A	3.0	98,012	3.0	103,102
Data Control Clerk	0015 A	4.0	122,573	4.0	128,290
Data Control Clerk	0315 A	1.0	30,629	1.0	32,545
Fiscal Clerk	0014 A	1.0	29,188	1.0	31,856
Heavy Motor Equipment Operator	0314 G	1.0	31,336	1.0	32,711
Engineer Tech I	0013 A	30.0	856,447	30.0	899,022
Mechanical Parts Sorekeeper	0013 A	1.0	24,247	1.0	25,773
Principal Clerk-Stenographer	0013 A	1.0	30,790	1.0	32,399
Principal Clerk-Typist	0012 A	1.0	30,038	1.0	31,813
Senior Word Processing Typist	0012 A	5.0	134,607	5.0	141,719
Senior Word Processing Typist	0112 A	1.0	23,730	1.0	25,216
Senior Word Processing Typist	0312 A	1.0	27,935	1.0	29,162
Semi-Skilled Laborer	0010 G	2.0	54,401	2.0	55,985
Semi-Skilled Laborer	0310 G	1.0	26,803	1.0	27,980
Semi-Skilled Laborer	1010 G	1.0	25,712	1.0	26,800
Senior Clerk-Typist	0009 A	1.0	28,404	1.0	29,628
Subtotal		530.0	\$23,259,130	530.0	\$24,520,590
Overtime			2,067,108		2,036,560
<b>Total Salaries</b>		530.0	\$25,326,238	530.0	\$26,557,150
Benefits					
Retirement			2,055,276		1,917,021
Medical			3,686,347		4,093,930
Medical Benefits Salary Disbursement			19,630		20,124
FICA			1,934,726		2,028,750

# Department of Transportation Infrastructure (Engineering)

		F	FY 2001	FY 2002		
	<b>Grade</b>	FTE	Cost	FTE	Cost	
Payroll Accrual			-		116,540	
<b>Total Salaries and Benefits</b>		530.0	\$33,022,217	530.0	\$34,733,515	
Cost Per FTE Position			62,306		65,535	
Statewide Benefit Assessment			729,216		768,767	
Cost Allocation from Military Staff			(35,702)		(37,552)	
Payroll Costs		530.0	\$33,715,731	530.0	\$35,464,730	
Purchased Services						
Architect/Engineering Services			22,560,000		21,529,073	
Management/Audit Services			5,000		5,000	
Special Clerical Services			4,000		4,000	
Total			\$22,569,000		\$21,538,073	
<b>Total Personnel</b>		530.0	\$56,284,731	530.0	\$57,002,803	
Distribution by Source of Funds						
Federal Funds		494.0	51,072,288	494.0	52,687,273	
Restricted Receipts		-	2,560,000	-	1,529,073	
Other Funds		36.0	2,652,443	36.0	2,786,457	
Total: All Funds		530.0	\$56,284,731	530.0	\$57,002,803	

#### **Department of Administration**

- 1. The cost allocation from Municipal Affairs is for a share of the salary of an employee providing services to the Central Business Office.
- 2. The cost allocation to the Internal Services funds are for administrative services provided to these funds by the Central Business Office.
- 3. Includes funding for debt collection services, cost allocation plan, consultants to assist in identifying and accounting for infrastructure assets owned by the state, and FMIS consultants.
- 4. Includes funding for economic forecasting services.
- 5. Funding included for the review of equalization study procedures, and computer programming and consulting services relating to the Motor Vehicle Excise Tax Phase Out.
- 6. Funding includes FY 2000 balance forward for upgrading the RIVIP/electronic purchasing system.
- 7. Funding is for course instructors who are state employees but are hired through the A-64 process to provide services to the Office of Training and Development.
- 8. Funding is for non-state employees hired as course instructors by the Office of Training and Development.
- 9. Funding for legal services associated with labor negotiations and arbitrations.
- 10. Funds relating to pay equity
- 11. Includes funding for payments to the American Arbitration Association for arbitrations.
- 12. Costs associated with the school bus training program and interpreters for Child Support Enforcement clients.
- 13. Includes funding for Brinks security for the transport of receipts and security services provided by Providence Police for Child Support Enforcement.
- 14. Cost of IFTA Regional Processing Center.
- 15. Includes funding for (1) lock box services; (2) constable services; (3) writ services of body attachments; (4) EFT employer services; and (5) paternity acknowledgements.
- 16. Allocation of administrative costs to the Central Utilities and State Fleet rotary funds.
- 17. Includes funding for wind and solar energy technology on Block Island with Entech Engineer.

- 18. Contract with Systems Resources Management to plan regional SEP Conference in Providence in November 2000.
- 19. Based on entry level salary due to the retirement of the incumbent during FY 2001.
- 20. Allocation of a share of the central mailroom costs to the Internal Service Fund.
- 21. Funding includes costs for carrier services to provide statewide library delivery services and for shipping and warehousing of the Talking Books collection.
- 22. Funding for management of Lead Program, which includes Director of Policy, Lead Program Manager, Fiscal Specialist and Administrative Assistant
- 23. These positions were added in order to administer the Governor's Diversity Training Initiative.
- 24. These positions were added to increase the capacity of the Department of Administration to support E-government activities statewide and to further the Governor's technology fund initiatives.

#### **Department of Business Regulation**

- 1. Reclassification approved January 2000.
- 2. Pending reallocation from legal counsel
- 3. Represents new position, conversion of an Examiner-In-Charge from the Insurance Division.
- 4. Reallocation approved June 2000.
- 5. Request an additional FTE for Bank Examiner with trade off of Financial Management Administrator in Central Management.
- 6. Represents the conversion of an Insurance Examiner to a Securities Examiner in February 2000.
- 7. Reallocation as of December 19, 1999.
- 8. Reallocation of Senior Word Processing Typist to Licensing Aide as of January 2000.
- 9. Additional position was added in FY 2001 enacted budget.
- 10. Moved to new program in FY 2002.
- 11. Turnover is assumed only on unclassified positions. Unclassified positions are not subject to retirement or health benefits.
- 12. Represents the conversion of one Insurance Examiner to Securities Examiner in February 2000.

13. Reallocation of Fiscal Clerk to Accountant as of June 2000.

#### **Office of the Governor**

1. Comprised a number of part-time positions.

#### **Department of Elderly Affairs**

1. The increase in Medical Services results from new requirements related to the administrative costs for the Rhode Island Pharmaceutical Assistance to the Elderly Program.

### **Department of Health**

1. Includes the transfer of personnel expenditures to the DOC for print shop services and to the DHS for RIte Care evaluation services:

	FY 2001	FY 2002
Print Shop Transfer	99,240	110,537
RIte Care Transfer	90,857	96,194
Estimated Turnover	187,187	185,664
	374,284	392,395

- 2. FTE added in federal funded Birth Defects Program to ensure data quality in Birth Defects Surveillance system. One of twelve FTE cap increase.
- 3. Transfer from Disease Prevention general revenue to Infant and Toddlers Disabilities federal funds.
- 4. FTE added in federal funded Early Intervention Program to assure quality assurance for data system. One of twelve FTE cap increase.
- 5. FTE added in federal funded Maternal and Child Health Block Grant Program. One of twelve FTE cap increase.
- 6. FTE added in federal funded Maternal and Child Health Program to coordinate Family Health Information Line. One of twelve FTE cap increase.
- 7. Transfer from Health Laboratory to Environmental Health.
- 8. FTE added in restricted receipts to assist public water systems to obtain low-rate financing through EPA Drinking Water Revolving Fund. One of twelve FTE cap increase.
- 9. FTE added in federal funded Public Water Supply Supervision project to implement EPA groundwater regulations. One of twelve FTE cap increase.

- 10. FTE added in federal funded Public Water System Supervision project to implement Source Water Assessment project. One of twelve FTE cap increase.
- 11. Transfer from Health Laboratory to Environmental Health.
- 12. Position elimination of 2.0 FTE's in Toxicology and 1.0 FTE in DNA Forensics in FY 2002 (In FY 2001, salary only is reflected in turnover).
- 13. Includes position elimination (Note #8) in FY 2001 and the personnel expenditures to various state agencies (including DEM) for laboratory testing services:

	FY 2001	FY 2002
Position Elimination	173,915	0
Lab Testing Transfers	165,000	165,000
Estimated Turnover	150,231	199,738
	489,146	364,738

- 14. Position elimination of 1.0 FTE in Violence Against Women Program in FY 2002. (In FY 2001, salary only is reflected in turnover).
- 15. FTE added in federal funded Women's Cancer Screening Program to coordinate timely services and follow-up care. One of twelve FTE cap increase.
- 16. Transfer from Health Laboratory general revenue to Disease Prevention (Emerging Pathogens) federal.
- 17. FTE added in federal funded Minority Aids Program to develop and implement HIV prevention programs to minority populations. One of twelve FTE cap increase. FTE added in federal funded Tobacco Use Prevention Program. One of twelve FTE cap increase.
- 18. FTE added federal funded Emerging Pathogens account. One of twelve FTE cap increase.
- 19. Transfer from Health Laboratory general revenue to Disease Prevention (Cancer Registry) federal.
- 20. FTE added in federal funded Minority Aids Program to assist in management of HIV prevention programs to minority populations. One of twelve FTE cap increase.
- 21. Includes elimination (Note #14) on FY 2001:

	FY 2001	FY 2002
Position Elimination	38,137	0
Estimated Turnover	78,834	89,163
	116,971	89,163

#### **Office of the Child Advocate**

1. Employee works less than nine hundred seventy-five hours per year.

### **Governor's Commission on Disabilities**

- 1. The Cable TV Producer is an independent contractor, who is also an employee of WSBE-TV. He produces and captions (for the deaf) the Commission's weekly cable TV program.
- 2. a) Professional services include: interpreters for the deaf, real-time captioners for the deaf/hard of hearing, readers for the blind/visually impaired as requested by individuals with disabilities to participate in Commission meetings, hearings and other events; b) public relations services for the Disability Business Enterprise Program and for the ADA Public Awareness Campaign; c) independent evaluation of or federal grants; and d) Mary Brennan (College Students with Disabilities) Fellow Stipends.

### **Higher Education**

1. In FY 2002, four new positions were funded for the Technology Center for training services.

### **Rhode Island Higher Education Assistance Authority**

- 1. A portion of personnel costs in both the Federal Loan subprogram and the Scholarship and Grants subprogram are allocated to the College Savings Program.
- 2. Includes 4.0 FTE's at 1.0 and 1.0 FTE at .6 in the Loans Program, and 2.0 FTE's at 1.0 in the Grants Program.

### **Military Staff**

1. On 2086-10000 payroll – 1/6<sup>th</sup> salary and benefits charged to 2088-50100 for the Adjutant General and portion of Fiscal Management Officer and Administrative Aide.

#### **E-911 Emergency Telephone System**

1. The Executive Director retired in August 2000. The retirement amount is based upon a salary of \$10,300.40. The balance of \$26,234.45 includes vacation and sick pay-out.

### State Fire Marshal

1. Includes \$4,680 reappropriation; FY 2000 funds to be used for training.

#### **Commission on Judicial Tenure and Discipline**

1. Four thousand dollars represents a portion of the FY 2000 surplus which has been added to the original \$10,000 appropriation for legal services for FY 2001.

2. These amounts have been reduced by \$7,519 to meet the FY 2002 Budget Target. The Commission will request supplemental funding to restore both of the items to their original appropriation which total \$10,000 and \$3,812 respectively.

#### **State Police**

1. In FY 1999, a separate account was set up to reflect reimbursements to the Division from the RIDOT for personnel utilized on road construction details.

#### **Office of the Public Defender**

1. The increase of 3.0 FTE positions results from the establishment of a Juvenile Response Unit. The purpose of this unit is to provide legal representation and social services advocacy to incarcerated juveniles who are determined to be appropriate for non-custody community based treatment alternatives. The unit is comprised of an attorney, a social worker, and a secretary. This program will be funded through a grant provided by the U.S. Department of Justice.

### **State Water Resources Board**

- 1. Step increase 11/5/2000.
- 2. Step increase 12/31/2000.
- 3. Step increase 11/4/2001.
- 4. Step increase 12/31/2001.
- 5. Longevity increase March 2002.

### Classified

I

I

### **Classified Annual Salaries**

Schedule 00 Pay Grade	From	То	Pay Grade	From	То	Pay Grade	From	То
2	\$36,010	\$40,426	46	\$75,993	\$85,647	133	\$45,010	\$50,982
3	\$20,661	\$21,529	47	\$79,211	\$88,861	134	\$46,714	\$52,955
4	\$20,661	\$21,820	48	\$82,431	\$92,081	135	\$48,490	\$54,917
5	\$20,949	\$22,111	49	\$85,647	\$95,300	136	\$50,263	\$56,961
7	\$21,447	\$22,776	50	\$88,861	\$98,515	137	\$52,036	\$58,995
8	\$21,738	\$23,107	51	\$92,081	\$101,735	138	\$53,804	\$61,024
9	\$22,050	\$23,525	52	\$95,300	\$104,951	139	\$55,709	\$63,129
10	\$22,383	\$23,940	53	\$98,515	\$108,165	140	\$57,743	\$66,347
11	\$22,736	\$24,481	54	\$103,233	\$115,575	141	\$59,907	\$69,561
12	\$23,150	\$25,017				142	\$63,129	\$72,777
13	\$23,607	\$25,560	Schedule 100			143	\$66,346	\$75,993
14	\$24,064	\$26,140				144	\$69,561	\$79,211
15	\$24,604	\$26,768	102	\$36,010	\$40,426	145	\$72,777	\$82,431
16	\$25,145	\$27,405	103	\$20,661	\$21,529	146	\$75,993	\$85,647
17	\$25,686	\$28,141	104	\$20,661	\$21,820	147	\$79,211	\$88,861
18	\$26,267	\$29,063	105	\$20,949	\$22,111	148	\$82,431	\$92,081
19	\$26,931	\$29,915	106	\$21,199	\$22,403	149	\$85,647	\$95,300
20	\$27,589	\$30,862	107	\$21,447	\$22,776	150	\$88,861	\$98,515
21	\$28,332	\$31,862	108	\$21,738	\$23,107	151	\$92,081	\$101,735
22	\$29,163	\$33,099	109	\$22,050	\$23,525	152	\$95,300	\$104,951
23	\$30,074	\$34,450	110	\$22,383	\$23,940	153	\$98,515	\$108,165
24	\$31,015	\$35,758	111	\$22,736	\$24,481	154	\$103,233	\$115,575
25	\$32,036	\$37,132	112	\$23,150	\$25,017			
26	\$33,216	\$38,644	113	\$23,607	\$25,560	Schedule 200		
27	\$35,758	\$40,281	114	\$24,064	\$26,140			
28	\$37,132	\$41,923	115	\$24,604	\$26,768	230	\$49,461	\$54,706
29	\$38,575	\$43,628	116	\$25,145	\$27,405	243	\$75,720	\$85,369
30	\$40,088	\$45,335	117	\$25,686	\$28,141	248	\$91,803	\$101,453
31	\$41,660	\$47,170	118	\$26,267	\$29,063	251	\$101,453	\$111,108
32	\$43,296	\$49,012	119	\$26,931	\$29,915	252	\$104,672	\$114,324
33	\$45,010	\$50,982	120	\$27,589	\$30,862			
34	\$46,714	\$52,955	121	\$28,332		Schedule 300		
35	\$48,490	\$54,917	122	\$29,163	\$33,099		+ 10 1 M0	
36	\$50,263	\$56,961	123	\$30,074	\$34,450	301	\$42,179	\$47,746
37	\$52,036	\$58,995	124	\$31,015	\$35,758	302	\$30,558	\$33,089
38	\$53,804	\$61,024	125	\$32,036	\$37,132	303	\$20,661	\$21,529
39	\$55,709	\$63,129	126	\$33,216	\$38,644	304	\$20,661	\$21,820
40	\$57,743	\$66,347	127	\$35,758	\$40,281	305	\$20,949	\$22,111
41	\$59,907	\$69,561	128	\$37,132	\$41,923	306	\$21,199	\$22,403
42	\$63,129	\$72,777	129	\$38,575	\$43,628	307	\$21,447	\$22,776
43	\$66,346 \$60,561	\$75,993 \$70,911	130	\$40,088 \$41,660	\$45,335	308	\$21,738	\$23,107
44	\$69,561	\$79,211	131	\$41,660	\$47,170	309 210	\$22,050	\$23,525
45	\$72,777	\$82,431	132	\$43,296	\$49,012	310	\$22,383	\$23,940

Classified Ann	ual Salaries	6	Classified Ann	ual Salarie	S			
Schedule 300	(Continued)	)	Schedule 400			Schedule 800	(Continued)	)
Pay Grade	From	То	Pay Grade	From	То	Pay Grade	From	То
311	\$22,736	\$24,481	439	\$58,642	\$64,838	820	\$27,293	\$30,731
312	\$23,150	\$25,017	442	\$64,838	\$72,888	821	\$28,073	\$31,780
313	\$23,607	\$25,560	445	\$72,888	\$80,944	822	\$28,935	\$33,081
314	\$24,064	\$26,140	447	\$78,259	\$86,314	823	\$29,902	\$34,450
315	\$24,604	\$26,768				824	\$30,894	\$35,758
316	\$25,145	\$27,405	Schedule 500			825	\$31,959	\$37,132
317	\$25,686	\$28,141				826	\$33,205	\$38,644
318	\$26,267	\$29,063	517	\$31,535	\$42,459	827	\$35,758	\$40,281
319	\$26,931	\$29,915	520	\$39,423	\$53,075	828	\$37,132	\$41,923
320	\$27,589	\$30,862				829	\$38,575	\$43,628
321	\$28,332	\$31,862	Schedule 700			830	\$40,088	\$45,335
322	\$29,163	\$33,099				831	\$41,660	\$47,170
323	\$30,074	\$34,399	736	\$58,976	\$64,994	832	\$43,296	\$49,012
324	\$31,015	\$35,636	738	\$64,294	\$70,785	833	\$45,010	\$50,982
325	\$32,036	\$36,934	740	\$71,034	\$78,759	834	\$46,714	\$52,955
326	\$33,216	\$38,362	741	\$74,160	\$81,832	835	\$48,490	\$54,917
327	\$35,636	\$39,914	742	\$76,052	\$84,719	836	\$50,263	\$56,961
328	\$36,934	\$41,472	743	\$79,430	\$88,097	837	\$52,036	\$58,995
329	\$38,301	\$43,088	744	\$82,543	\$91,040	838	\$53,804	\$61,024
330	\$39,732	\$44,706	745	\$85,919	\$97,531	839	\$55,709	\$63,129
331	\$41,222	\$46,451	746	\$89,034	\$100,641	840	\$57,743	\$66,346
332	\$42,774	\$48,191	747	\$95,021	\$104,672	841	\$59,907	\$69,561
333	\$44,395	\$50,058				842	\$63,129	\$72,777
334	\$46,012	\$51,925	Schedule 800			843	\$66,346	\$75,993
335	\$47,693	\$53,787				844	\$69,561	\$79,211
336	\$49,373	\$55,722	802	\$32,287	\$37,278	845	\$72,777	\$82,431
337	\$51,053	\$57,653	803	\$20,326	\$21,199	846	\$75,993	\$85,647
338	\$52,731	\$59,580	804	\$20,326	\$21,492	847	\$79,211	\$88,861
339	\$54,540	\$61,569	805	\$20,617	\$21,653	848	\$82,431	\$92,081
340	\$56,470	\$64,623	806	\$20,867	\$22,071	849	\$85,647	\$95,300
341	\$58,522	\$67,668	807	\$21,115	\$22,443	850	\$88,861	\$98,515
342	\$61,569	\$70,714	808	\$21,405	\$22,776	851	\$92,081	\$101,735
343	\$64,623	\$73,767	809	\$21,716	\$23,194	852	\$95,300	\$104,951
344	\$67,668	\$76,817	810	\$22,050	\$23,607	853	\$98,515	\$108,165
345	\$70,714	\$79,864	811	\$22,403	\$24,148			
346	\$73,767	\$82,914	812	\$22,816	\$24,689	Schedule 900		
347	\$76,817	\$85,965	813	\$23,275	\$25,227			
348	\$79,864	\$89,012	814	\$23,730	\$25,809	920	\$39,423	\$53,075
349	\$82,914	\$92,061	815	\$24,273	\$26,438	921	\$40,533	\$54,245
350	\$85,965	\$95,113	816	\$24,814	\$27,096	923	\$47,804	\$57,780
351	\$89,012	\$98,163	817	\$25,352	\$27,880	924	\$48,828	\$59,577
352	\$92,061	\$101,215	818	\$25,935	\$28,831	925	\$49,930	\$60,678
353	\$95,113	\$104,259	819	\$26,614	\$29,736	926	\$52,906	\$64,931
	,	, -		*	, -	929	\$58,265	\$71,119

Schedule A00			Schedule C00			Schedule D00	(Continued	)
Schedule 1100			Schedule Coo				(continued	,
Pay Grade	From	То	Pay Grade	From	То	Pay Grade	From	То
A02	\$38,965	\$44,420	C27	\$38,575	\$43,628	D38	\$52,859	\$59,724
A13	\$24,604	\$26,768	C28	\$40,088	\$45,335	D39	\$54,672	\$61,718
A14	\$25,145	\$27,405	C29	\$41,660	\$47,170	D40	\$56,606	\$64,779
A15	\$25,686	\$28,141	C30	\$43,296	\$49,012	D41	\$58,663	\$67,832
A16	\$26,267	\$29,063	C31	\$45,010	\$50,982	D42	\$61,718	\$70,885
A17	\$26,931	\$29,915	C32	\$46,714	\$52,955	D43	\$64,779	\$73,945
A18	\$27,589	\$30,862	C34	\$50,263	\$56,961	D44	\$67,832	\$77,002
A19	\$28,332	\$31,862				D45	\$70,885	\$80,057
A20	\$29,163	\$33,099	Schedule D00			D46	\$73,945	\$83,114
A21	\$30,074	\$34,450				D47	\$77,002	\$86,173
A22	\$31,015	\$35,758	D1	\$42,281	\$47,861	D48	\$80,057	\$89,227
A23	\$32,036	\$37,132	D2	\$30,632	\$33,169	D49	\$83,114	\$92,284
A24	\$33,216	\$38,644	D3	\$20,711	\$21,581	D50	\$86,173	\$95,343
A25	\$35,758	\$41,200	D4	\$20,711	\$21,873	D51	\$89,227	\$98,400
A26	\$37,132	\$42,989	D5	\$21,000	\$22,164	D52	\$92,284	\$101,459
A27	\$38,575	\$43,628	D6	\$21,250	\$22,457	D53	\$95,343	\$104,510
A28	\$40,088	\$45,335	D7	\$21,499	\$22,831			
A29	\$41,660	\$47,170	D8	\$21,749	\$23,163			
A30	\$43,296	\$49,012	D9	\$22,103	\$23,581	Schedule H00		
A31	\$45,010	\$50,982	D10	\$22,437	\$23,997			
A32	\$46,714	\$52,955	D11	\$22,791	\$24,540	H13	\$24,604	\$26,768
A33	\$48,490	\$54,917	D12	\$23,206	\$25,077	H16	\$26,267	\$29,063
A34	\$50,263	\$56,961	D13	\$23,664	\$25,622	H22	\$31,015	\$35,636
A35	\$52,036	\$58,995	D14	\$24,122	\$26,203	H24	\$33,216	\$38,362
A36	\$53,804	\$61,024	D15	\$24,664	\$26,833	H26	\$36,934	\$42,707
A37	\$55,709	\$63,129	D16	\$25,206	\$27,471	H39	\$58,522	\$67,668
A38	\$57,743	\$66,347	D17	\$25,748	\$28,209		, -	,
A39	\$59,907	\$69,561	D18	\$26,331	\$29,133			
	,	,	D19	\$26,996	\$29,988	<b>Classified</b> Wee	ekly Salaries	5
Schedule B00			D20	\$27,656	\$30,936		J	
			D21	\$28,401	\$31,939	Schedule 300		
B13	\$24,604	\$26,768	D22	\$29,234	\$33,179			
B16	\$26,267	\$29,063	D23	\$30,147	\$34,482	301W	\$241.47	-
B20	\$29,163	\$33,099	D24	\$31,090	\$35,722	302W	\$362.57	-
B21	\$30,074	\$34,399	D25	\$32,114	\$37,023			
B22	\$31,015	\$35,636	D26	\$33,296	\$38,455	<b>Classified</b> Abb	reviated Ho	urly
B24	\$33,216	\$38,362	D27	\$35,722	\$40,010			
B25	\$35,636	\$40,921	D28	\$37,023	\$41,573	Schedule 00		
B26	\$36,934	\$42,707	D29	\$38,394	\$43,192			
B27	\$38,301	\$43,088	D30	\$39,828	\$44,814	8	\$10.78	\$11.07
B28	\$39,732	\$44,706	D31	\$41,322	\$46,563	10	\$11.17	\$11.54
B29	\$41,222	\$46,451	D32	\$42,878	\$48,307	10	<i><b>Q</b>11.17</i>	<b>Q</b> 11.01
B20 B30	\$42,774	\$48,191	D32	\$42,573 \$44,503	\$40,307 \$50,179			
B30 B31	\$44,395	\$50,058	D34	\$46,123	\$50,175 \$52,050			
B31 B32	\$44,555 \$46,012	\$50,058 \$51,925	D34 D35	\$40,123 \$47,808	\$52,030 \$53,917			
B32 B34	\$49,373	\$55,722	D36	\$49,492	\$55,857			
DUT	910,070	900,166	D30 D37	\$45,452 \$51,177	\$55,857 \$57,792			
		l	001	991,177	<b>491,19</b> 6			

Classified Abb	reviated Ho	arla	Classified Abl	previated Hou	rlv	Classified Hou	urlvSələries	
Schedule 100			Schedule 300			Schedule 300	ingound tes	
Pay Grade	From	То	Pay Grade	From	То	Pay Grade	From	То
102	\$10.61	\$10.92	316	\$12.48	\$13.03	301	\$9.69	-
103	\$10.14	\$10.43	317	\$12.60	\$13.21	302	\$9.96	-
104	\$10.24	\$10.54	318	\$12.91	\$13.57	303	\$10.34	-
105	\$10.34	\$10.69	319	\$13.28	\$13.99	304	\$11.04	-
106	\$10.49	\$10.82	320	\$13.32	\$14.04	305	\$10.55	-
107	\$10.64	\$11.00	321	\$13.59	\$14.40	306	\$10.59	-
108	\$10.78	\$11.16	322	\$13.98	\$14.88	307	\$11.42	-
109	\$10.97	\$11.36	323	\$14.38	\$15.32	308	\$10.83	-
110	\$11.16	\$11.54	324	\$14.88	\$15.94	309	\$11.44	-
111	\$11.36	\$11.83	325	\$11.08	\$11.44	310	\$11.16	-
112	\$11.57	\$12.10	326	\$11.49	\$11.86	311	\$11.86	-
113	\$11.83	\$12.36	327	\$12.12	\$12.63	312	\$11.94	-
114	\$12.10	\$12.63	328	\$12.75	\$13.34	313	\$12.42	-
115	\$12.37	\$12.91	329	\$13.37	\$13.99	314	\$12.01	-
116	\$12.48	\$13.03				315	\$12.63	-
117	\$12.60	\$13.21				316	\$12.80	-
118	\$12.91	\$13.57	Schedule D00			317	\$12.66	-
119	\$13.28	\$13.99				318	\$13.34	-
120	\$13.32	\$14.04	D2 G	\$10.63	\$10.95	319	\$13.55	-
121	\$13.59	\$14.40	D3 G	\$10.18	\$10.46	320	\$13.99	-
122	\$13.98	\$14.88	D4 G	\$10.26	\$10.56			
123	\$14.38	\$15.32	D5 G	\$10.36	\$10.72			
124	\$14.88	\$15.94	D6 G	\$10.52	\$10.84			
125	\$11.08	\$11.44	D7 G	\$10.67	\$11.03			
126	\$11.49	\$11.86	D8 G	\$10.81	\$11.18			
127	\$12.12	\$12.63	D9 G	\$11.00	\$11.39			-
128	\$12.75	\$13.34	D10 G	\$11.18	\$11.57			-
			D11 G	\$11.39	\$11.86			
			D12 G	\$11.60	\$12.13			
Schedule 300			D13 G	\$11.86	\$12.39			
0.04	<u> </u>	<u> </u>	D14 G	\$12.13	\$12.66			
301	\$8.02	\$8.36	D15 G	\$12.40	\$12.94			
302	\$10.61	\$10.92	D16 G	\$12.51	\$13.06			
303	\$10.14	\$10.43	D17 G	\$12.63	\$13.24			
304	\$10.24	\$10.54	D18 G	\$12.94	\$13.60			
305	\$10.34	\$10.69	D19 G	\$13.31	\$14.03			
306	\$10.49	\$10.82	D20 G	\$13.35	\$14.08			
307	\$10.64	\$11.00	D21 G	\$13.62	\$14.43			
308	\$10.78 \$10.07	\$11.16	D22 G	\$14.02 \$14.41	\$14.92			
309	\$10.97	\$11.36	D23 G	\$14.41	\$15.36			
310	\$11.16	\$11.54	D24 G	\$14.92	\$15.98			
311	\$11.36 \$11.57	\$11.83	D25 G	\$11.11 \$11.59	\$11.46			
312	\$11.57	\$12.10	D26 G	\$11.52 \$12.15	\$11.89 \$12.66			
313	\$11.83	\$12.36	D27 G	\$12.15	\$12.66			

314 315	\$12.10 \$12.37	\$12.63 \$12.91	D28 G D29 G	\$12.78 \$13.40	\$13.37 \$14.03

### Unclassified

### **Unclassified Annual Salaries**

Unclassified A	nnual Sala	ries						
Schedule 100			Schedule 100			Schedule 300		
Pay Grade	From	То	Pay Grade	From	То	Pay Grade	From	То
101	\$20,661	\$21,529	145	\$79,211	\$88,861	332	\$46,012	\$51,925
102	\$20,661	\$21,820	146	\$82,431	\$92,081	333	\$47,693	\$53,787
103	\$20,949	\$22,111	147	\$85,647	\$95,300	334	\$49,373	\$55,722
104	\$21,199	\$22,403	148	\$88,861	\$98,515	335	\$51,053	\$57,653
105	\$21,447	\$22,776	149	\$92,081	\$101,735	336	\$52,731	\$59,580
106	\$21,738	\$23,107	150	\$95,300	\$104,951	337	\$54,540	\$61,569
107	\$22,050	\$23,525	151	\$98,515	\$108,165	338	\$56,470	\$64,623
108	\$22,383	\$23,940	152	\$103,530	\$115,553	339	\$58,522	\$67,668
109	\$22,736	\$24,481	153	\$106,946	\$119,020	340	\$61,569	\$70,714
110	\$23,150	\$25,017	154	\$119,742	\$131,845	341	\$64,623	\$73,767
111	\$23,607	\$25,560				342	\$67,668	\$76,817
112	\$24,064	\$26,140	Schedule 300			343	\$70,714	\$79,854
113	\$24,604	\$26,768				344	\$73,767	\$82,914
114	\$25,145	\$27,405	301	\$20,661	\$21,529	345	\$76,817	\$85,965
115	\$25,686	\$28,141	302	\$20,661	\$21,820	346	\$79,864	\$89,012
116	\$26,267	\$29,063	303	\$20,949	\$22,111	347	\$82,914	\$92,061
117	\$26,931	\$29,915	304	\$21,199	\$22,403	348	\$85,965	\$95,113
118	\$27,589	\$30,862	305	\$21,447	\$22,776	349	\$89,012	\$98,163
119	\$28,332	\$31,862	306	\$21,738	\$23,107	350	\$92,061	\$101,215
120	\$29,163	\$33,099	307	\$22,050	\$23,525	351	\$95,113	\$104,259
121	\$30,074	\$34,450	308	\$22,383	\$23,940	352	\$98,163	\$107,312
122	\$31,015	\$35,758	309	\$22,736	\$24,481	353	\$101,215	\$110,364
123	\$32,036	\$37,132	310	\$23,150	\$25,017	354	\$104,259	\$113,413
124	\$33,216	\$38,644	311	\$23,607	\$25,560	355	\$107,312	\$116,465
125	\$35,758	\$40,281	312	\$24,064	\$26,140			
126	\$37,132	\$41,923	313	\$24,604	\$26,768	Schedule 700		
127	\$38,575	\$43,628	314	\$25,145	\$27,405			
128	\$40,088	\$45,335	315	\$25,686	\$28,141	717	\$26,955	\$30,143
129	\$41,660	\$47,170	316	\$26,267	\$29,063	722	\$31,311	\$36,219
130	\$43,296	\$49,012	317	\$26,931	\$29,915	724	\$33,643	\$38,883
131	\$45,010	\$50,982	318	\$27,589	\$30,862	733	\$51,611	\$58,458
132	\$46,714	\$52,955	319	\$28,332	\$31,862	736	\$52,749	\$59,810
133	\$48,490	\$54,917	320	\$29,163	\$33,099	741	\$67,266	\$77,050
134	\$50,263	\$56,961	321	\$30,074	\$34,399	742	\$70,531	\$80,313
135	\$52,036	\$58,995	322	\$31,015	\$35,636	743	\$73,791	\$83,576
136	\$53,804	\$61,024	323	\$32,036	\$36,934			
137	\$55,709	\$63,129	324	\$33,216	\$38,362	Schedule 800J	ſ	
138	\$57,743	\$66,346	325	\$35,636	\$39,914			
139	\$59,907	\$69,561	326	\$36,934	\$41,472	801J	\$20,661	\$21,529
140	\$63,129	\$72,777	327	\$38,301	\$43,088	802J	\$20,661	\$21,820
141	\$66,346	\$75,993	328	\$39,732	\$44,706	803J	\$20,949	\$22,111
142	\$69,561	\$79,211	329	\$41,222	\$46,451	804J	\$21,199	\$22,403
143	\$72,777	\$82,431	330	\$42,774	\$48,191	805J	\$21,447	\$22,776
144	\$75,993	\$85,647	331	\$44,395	\$50,058	806J	\$21,738	\$23,107

### Unclassified

### **Unclassified Annual Salaries**

Schedule 800.	J (Continue	d)	Schedule 800.	I		Schedule 800		
Pay Grade	From	То	Pay Grade	From	То	Pay Grade	From	То
807J	\$22,050	\$23,525	852J	\$103,530	\$115,553	840	\$63,129	\$72,777
808J	\$22,383	\$23,940	853J	\$106,946	\$119,020	841	\$66,346	\$75,993
809J	\$22,736	\$24,481	854J	\$119,742	\$131,845	842	\$69,561	\$79,211
810J	\$23,150	\$25,017				843	\$72,777	\$82,431
811J	\$23,607	\$25,560	Schedule 800			844	\$75,993	\$85,647
812J	\$24,064	\$26,140				845	\$79,211	\$88,861
813J	\$24,604	\$26,768	801	\$20,661	\$21,529	846	\$82,431	\$92,081
814J	\$25,145	\$27,405	802	\$20,661	\$21,820	847	\$85,647	\$95,300
815J	\$25,686	\$28,141	803	\$20,949	\$22,111	848	\$88,861	\$98,515
816J	\$26,267	\$29,063	804	\$21,199	\$22,403	849	\$92,081	\$101,735
817J	\$26,931	\$29,915	805	\$21,447	\$22,776	850	\$95,300	\$104,951
818J	\$27,589	\$30,862	806	\$21,738	\$23,107	851	\$98,515	\$108,165
819J	\$28,332	\$31,862	807	\$22,050	\$23,525	852	\$103,530	\$115,553
820J	\$29,163	\$33,099	808	\$22,383	\$23,940	853	\$106,946	\$119,020
821J	\$30,074	\$34,450	809	\$22,736	\$24,481	854	\$119,742	\$131,845
822J	\$31,015	\$35,758	810	\$23,150	\$25,017			
823J	\$32,036	\$37,132	811	\$23,607	\$25,560	Schedule E00		
824J	\$33,216	\$38,644	812	\$24,064	\$26,140			
825J	\$35,758	\$40,281	813	\$24,604	\$26,768	E13	\$25,686	\$28,141
826J	\$37,132	\$41,923	814	\$25,145	\$27,405	E24	\$36,934	\$42,707
827J	\$38,575	\$43,628	815	\$25,686	\$28,141	E29	\$44,395	\$50,058
828J	\$40,088	\$45,335	816	\$26,267	\$29,063			
829J	\$41,660	\$47,170	817	\$26,931	\$29,915	Schedule G00	)	
830J	\$43,296	\$49,012	818	\$27,589	\$30,862			
831J	\$45,010	\$50,982	819	\$28,332	\$31,862	G10	\$24,064	\$26,140
832J	\$46,714	\$52,955	820	\$29,163	\$33,099	G12	\$25,145	\$27,405
833J	\$48,490	\$54,917	821	\$30,074	\$34,450	G13	\$25,686	\$28,141
834J	\$50,263	\$56,961	822	\$31,015	\$35,758	G14	\$26,267	\$29,063
835J	\$52,036	\$58,995	823	\$32,036	\$37,132	G19	\$30,074	\$34,450
836J	\$53,804	\$61,024	824	\$33,216	\$38,644	G23	\$35,758	\$41,200
837J	\$55,709	\$63,129	825	\$35,758	\$40,281	G24	\$37,132	\$42,989
838J	\$57,743	\$66,346	826	\$37,132	\$41,923	G25	\$38,575	\$43,628
839J	\$59,907	\$69,561	827	\$38,575	\$43,628	G26	\$40,088	\$45,335
840J	\$63,129	\$72,777	828	\$40,088	\$45,335	G27	\$41,660	\$47,170
841J	\$66,346	\$75,993	829	\$41,660	\$47,170	G28	\$43,296	\$49,012
842J	\$69,561	\$79,211	830	\$43,296	\$49,012	G29	\$45,010	\$50,982
843J	\$72,777	\$82,431	831	\$45,010	\$50,982	G30	\$46,714	\$52,955
844J	\$75,993	\$85,647	832	\$46,714	\$52,955	G31	\$48,490	\$54,917
845J	\$79,211	\$88,861	833	\$48,490	\$54,917	G34	\$53,804	\$61,024
846J	\$82,431	\$92,081	834	\$50,263	\$56,961	G38	\$63,129	\$72,777
847J	\$85,647	\$95,300	835	\$52,036	\$58,995			
848J	\$88,861	\$98,515	836	\$53,804	\$61,024			
849J	\$92,081	\$101,735	837	\$55,709	\$63,129			
850J	\$95,300	\$104,951	838	\$57,743	\$66,346			
851J	\$98,515	\$108,165	839	\$59,907	\$69,561			

Unclassified	Weekly Salar	ies	Unclassified 1	Flat Annual S	Salaries				
Schedule 100	)		Schedule 100			Schedule 100			
Pay Grade	From	То	Pay Grade	From	То	Pay Grade	From	То	
101	\$437.71	-	100	\$35,637	-	145	\$50,982	-	
102	\$346.67	-	101	\$15,600	-	146	\$59,420	-	
104	\$357.85	-	102	\$20,661	-	147	\$24,405	-	
105	\$365.83	-	103	\$40,831	-	148	\$38,607	-	
107	\$421.75	-	104	\$20,563	-	149	\$53,250	-	
108	\$1,048.22	-	105	\$33,250	-	150	\$41,222	-	
109	\$456.90	-	106	\$23,676	-	151	\$26,850	-	
110	\$719.43	-	107	\$22,001	-	152	\$50,475	-	
111	\$206.07	-	108	\$31,321	-	153	\$44,860	-	
113	\$285.96	-	109	\$98,450	-	154	\$28,428	-	
115	\$534.27	-	110	\$16,794	-	155	\$45,414	-	
116	\$361.05	-	111	\$108,707	-	156	\$26,530	-	
117	\$405.77	-	112	\$27,651	-	157	\$22,920	-	
118	\$373.81	-	113	\$63,810	-	158	\$61,101	-	
119	\$354.33	-	114	\$16,116	-	159	\$22,794	-	
			115	\$74,991	-	160	\$28,524	-	
Schedule 800			116	\$26,084	-	161	\$64,948	-	
			117	\$30,209	-	162	\$62,654	-	
801	\$437.71	-	118	\$48,949	-	163	\$76,795	-	
802	\$346.67	-	119	\$61,101	-	164	\$54,511	-	
804	\$357.85	-	120	\$56,675	-	165	\$30,011	-	
805	\$365.83	-	121	\$35,847	-	166	\$62,978	-	
807	\$421.75	-	122	\$69,570	-	167	\$64,310	-	
808	\$1,048.22	-	123	\$78,294	-	168	\$23,792	-	
809	\$456.90	-	124	\$34,550	-	169	\$32,769	-	
810	\$719.43	-	125	\$51,848	-	170	\$51,336	-	
811	\$206.07	-	126	\$38,330	-	171	\$20,717	-	
813	\$285.96	-	127	\$25,972	-	172	\$21,527	-	
815	\$534.27	-	128	\$21,209	-	173	\$48,215	-	
816	\$361.05	-	129	\$31,261	-	174	\$37,591	-	
817	\$405.77	-	130	\$43,264	-	175	\$36,428	-	
818	\$373.81	-	131	\$39,914	-	176	\$60,206	-	
819	\$354.33	-	132	\$98,824	-	177	\$29,049	-	
820	\$823.78	-	133	\$58,312	-	178	\$49,405	-	
			134	\$100,157	-	179	\$48,468	-	
<b>Unclassified</b>	Flat Annual S	Salaries	135	\$41,883	-	180	\$40,590	-	
State Police			136	\$110,174	-	181	\$31,871	-	
			137	\$106,824	-	182	\$32,270	-	
Schedule 00			138	\$117,507	-	183	\$30,908	-	
			139	\$118,650	-	184	\$27,582	-	
71	\$56,902	-	140	\$130,515	-	185	\$16,657	-	
72	\$76,046	-	141	\$37,972	-	186	\$46,592	-	
73	\$74,693	-	142	\$25,317	-	187	\$31,864	-	
74	\$89,037	-	143	\$34,399	-	188	\$33,566	-	
			144	\$61,721	-	189	\$61,720	-	

<i>Unclassified I</i> Schedule 100	Flat Annual Sa (Continued)	alaries	Schedule 200			Schedule 200		
Pay Grade	From	То	Pay Grade	From	То	Pay Grade	From	То
190	\$45,534	-	235	\$34,272	-	281	\$24,462	-
191	\$47,923	-	236	\$62,568	-	282	\$24,795	-
192	\$28,426	-	237	\$56,058	-	283	\$26,187	-
193	\$75,740	-	238	\$116,098	-	284	\$75,548	_
194	\$40,934	-	239	\$27,393	-	285	\$27,496	_
195	\$43,922	-	240	\$39,802	-	286	\$36,518	_
196	\$52,373	-	241	\$41,959	_	287	\$24,877	-
197	\$76,251	-	242	\$21,447	-	288	\$49,725	-
198	\$71,518	-	243	\$22,383	-	289	\$25,040	-
199	\$62,543	-	244	\$28,497	-	290	\$51,520	-
100	<i>vox</i> , <i>v iv</i>		245	\$34,458	-	200	\$35,364	-
Schedule 200	)		246	\$36,339	-	292	\$22,259	-
Seneduie 200			247	\$32,533	-	293	\$28,804	-
202	\$12,915	-	248	\$23,500	-	200	\$127,663	-
203	\$17,388	-	249	\$28,769	-	295	\$22,522	-
204	\$109,549	-	250	\$28,517	-	296	\$42,368	-
205	\$25,489	-	251	\$26,931	-	297	\$27,496	-
206	\$26,474	-	252	\$9,128	-	298	\$26,843	-
207	\$27,477	-	253	\$9,889	_	299	\$22,486	-
208	\$28,518	-	254	\$30,768	-	200	<i>vxx</i> , 100	
209	\$30,292	-	255	\$25,339	-	Schedule 300		
210	\$30,698	-	256	\$27,157	-	Schedule 000		
211	\$31,809	-	257	\$37,442	-	301	\$33,055	-
212	\$34,183	-	258	\$36,000	-	302	\$19,002	-
213	\$39,760	-	259	\$40,611	-	303	\$28,164	-
214	\$40,198	-	260	\$29,240	_	304	\$20,563	-
215	\$43,757	-	261	\$32,570	_	305	\$33,040	-
216	\$46,384	-	262	\$41,869	_	306	\$38,362	-
217	\$47,417	-	263	\$100,949	-	307	\$26,053	_
218	\$58,753	-	264	\$28,735	_	308	\$30,981	-
219	\$68,032	-	265	\$124,928	_	309	\$23,500	-
220	\$89,040	-	266	\$117,540	-	310	\$34,399	-
221	\$23,955	-	267	\$28,942	-	311	\$15,600	-
222	\$62,034	-	268	\$26,778	-	339	\$28,044	-
223	\$62,578	-	269	\$27,374	-	331	\$27,612	-
224	\$41,801	-	270	\$133,925	-	357	\$49,725	-
225	\$69,561	-	271	\$41,009	-	382	\$31,553	-
226	\$27,395	-	272	\$24,399	-	383	\$35,637	-
227	\$43,779	-	273	\$35,881	-	384	\$29,049	-
228	\$27,333	-	274	\$28,467	-	385	\$49,012	-
229	\$43,820	-	275	\$38,809	-		,	
230	\$68,743	-	276	\$55,558	-	Schedule 500		
231	\$74,693	-	277	\$25,321	-			
232	\$77,912	-	278	\$31,180	-	Pay Grade	From	То
233	\$68,809	-	279	117,072	-	502	\$500	-

234	\$68,261	-	280	133,925	-	503	\$100	-
<i>Unclassified</i> Schedule 500		<b>Salaries</b>	Schedule 700			Schedule 800		
Pay Grade	From	То	Pay Grade	From	То	Pay Grade	From	То
້507	\$3,000	-	735	\$33,646	-	782	\$28,956	-
508	\$3,500	-	736	\$28,023	-	783	\$24,494	-
509	\$10,588	-	737	\$26,187	-	784	\$31,175	-
510	\$7,000	-	738	\$56,116	-	785	\$21,199	-
527	\$95,000	-	739	\$25,388	-	786	\$28,679	-
531	\$80,000	-	740	\$52,071	-	787	\$29,884	-
535	\$85,000	-	741	\$39,257	-	788	\$31,552	-
541	\$7,200	-	742	\$34,399	-	789	\$28,575	-
542	\$4,400	-	743	\$47,143	-	790	\$13,095	-
	. ,		744	\$56,078	-	791	\$12,469	-
Schedule 700			745	\$57,417	-	792	\$37,128	-
			746	\$55,762	-	793	\$68,894	-
701	\$26,758	-	747	\$32,996	-	794	\$30,883	-
702	\$51,140	-	748	\$39,353	-	795	\$37,652	-
703	\$93,026	-	749	\$63,656	-	796	\$64,941	-
704	\$84,569	-	750	\$40,351	-	797	\$49,461	-
705	\$104,739	-	751	\$36,317	-	798	\$30,115	-
706	\$26,924	-	752	\$67,457	-	799	\$26,176	-
707	\$38,618	-	753	\$56,675	-			-
708	\$29,547	-	754	\$26,850	-	Schedule 800		-
709	\$23,847	-	755	\$25,173	-	800	\$35,637	-
710	\$89,377	-	756	\$32,066	-	801	\$15,600	-
711	\$81,861	-	757	\$19,496	-	802	\$27,695	-
712	\$25,002	-	758	\$28,047	-	803	\$38,644	
713	\$36,346	-	759	\$32,368	-	804	\$20,563	
714	\$56,824	-	760	\$32,137	-	805	\$33,250	
715	\$27,275	-	761	\$57,791	-	806	\$23,676	-
716	\$46,230	-	762	\$79,994	-	807	\$22,001	-
717	\$26,351	-	763	\$22,067	-	808	\$31,321	-
718	\$35,552	-	764	\$23,171	-	809	\$20,661	-
719	\$30,292	-	765	\$40,831	-	810	\$16,794	-
720	\$28,497	-	766	\$32,306	-	811	\$108,707	-
721	\$31,934	-	767	\$34,579	-	812	\$27,675	-
722	\$39,125	-	768	\$49,405	-	813	\$63,810	-
723	\$29,933	-	769	\$18,537	-	814	\$26,530	-
724	\$46,951	-	770	\$24,638	-	815	\$74,991	-
725	\$41,971	-	771	\$49,369	-	816	\$27,593	-
726	\$38,673	-	772	\$37,735	-	817	\$24,872	-
727	\$38,613	-	773	\$27,584	-	818	\$49,520	-
728	\$35,176	-	774	\$33,650	-	819	\$23,866	-
729	\$59,901	-	775	\$49,738	-	820	\$58,897	-
730	\$26,593	-	776	\$33,476	-	821	\$35,847	-
731	\$25,570	_	777	\$26,187	-	822	\$34,094	_
731	\$20,926	_	778	\$24,274	-	823	\$77,020	_
156	$\varphi_{\kappa}$ 0, $\partial_{\kappa}$ 0	-	110	V~7,~/7	-	020	911,020	-

733	\$28,388	-	779	\$32,421	-	824	\$19,093	-
734	\$20,456	-	780	\$30,034	-	825	\$51,848	-
			781	\$17,457	-	826	\$41,603	-
<b>Unclassified</b>	Flat Annual Sa	alaries						
Schedule 800	(Continued)		Schedule 800	(Continued)		Schedule 900	(Continued)	
Pay Grade	From	То	Pay Grade	From	То	Pay Grade	From	То
827	\$25,972	-	873	\$48,215	-	912	\$19,309	-
828	\$23,707	-	874	\$37,591	-	913	\$33,323	-
829	\$28,411	-	875	\$29,790	-	914	\$79,121	-
830	\$42,003	-	876	\$60,206	-	915	\$43,757	-
831	\$39,914	-	877	\$31,514	-	916	\$49,725	-
832	\$98,824	-	878	\$96,142	-	917	\$26,781	-
833	\$47,170	-	879	\$48,468	-	918	\$27,852	-
834	\$100,157	-	880	\$58,470	-	919	\$25,977	-
835	\$47,229	-	881	\$31,871	-	920	\$25,024	-
836	\$110,174	-	882	\$32,270	-	921	\$21,446	-
837	\$106,824	-	883	\$30,908	-	922	\$24,103	-
838	\$117,507	-	884	\$30,356	-	923	\$10,712	-
839	\$118,650	-	885	\$27,777	-	924	\$41,801	-
840	\$130,515	-	886	\$50,771	-	925	\$30,585	-
841	\$37,972	-	887	\$32,737	-	926	\$35,887	-
842	\$25,317	-	888	\$33,566	-	927	\$25,875	-
843	\$34,399	-	889	\$61,720	-	928	\$27,333	-
844	\$27,651	-	890	\$41,959	_	929	\$43,820	-
845	\$50,982	-	891	\$50,195		930	\$30,015	-
846	\$36,315	-	892	\$30,408	_	931	\$74,693	-
847	\$26,548	-	893	\$46,345	_	932	\$22,770	-
848	\$38,607	-	894	\$41,932	-	933	\$24,638	-
849	\$54,389	-	895	\$45,628	-	934	\$29,018	-
850	\$32,168	_	896	\$53,682	-	935	\$16,116	-
851	\$27,636	_	897	\$76,251	-	936	\$26,530	-
852	\$29,514	-	898	\$71,518	-	937	\$61,801	_
853	\$29,239	-	899	\$85,389	-	938	\$23,803	_
854	\$20,353	_	000	\$55,555		939	\$37,260	_
855	\$73,061	_	Schedule 800	т		940	\$54,000	-
856	\$36,225	_	Schedule ool			941	\$34,000 \$30,000	_
857	\$30,223 \$25,903	-	816J	\$86,446		942	\$30,000 \$34,712	
858	\$62,348	_	0105	300,440	_	943	\$48,043	
859	\$02,348 \$22,794		Schedule 900			943 944	\$48,043 \$28,497	-
859 860	\$22,794 \$28,524	-	Scheuule 500			944 945	\$28,497 \$34,458	-
800 861	\$28,524 \$64,948	-	901	\$70 596		945 946	\$34,438 \$38,773	-
		-		\$79,526	-			-
862	\$62,654 \$21,722	-	902 002	\$27,915 \$17,288	-	949 052	\$28,769	-
863 864	\$31,722 \$54,511	-	903	\$17,388 \$28,725	-	952 052	\$9,128 \$0,880	-
864	\$54,511	-	904 005	\$28,735	-	953 055	\$9,889	-
865	\$38,837	-	905 000	\$30,272	-	955 057	\$25,339	-
866	\$64,914	-	906 007	\$52,467	-	957	\$37,442	-
867	\$33,289	-	907	\$27,022	-	964	\$32,475	-
868	\$34,453	-	908	\$37,493	-	965	\$124,928	-
869	\$35,197	-	909	\$69,630	-	966	\$117,540	-

870	\$51,336	-	910	\$28,173	-	967	\$64,170	-
871	\$34,272	- ]	911	\$41,243	-	974	\$28,467	-
872	\$21,527	-				976	\$29,922	-

	<i>Flat Annual S</i> ) (Continued)	alaries	<i>Unclassified</i> 1 Schedule 100			Schedule 100	(Continued)	-
Pay Grade	From	То	Pay Grade	From	То	Pay Grade	From	То
<b>977</b>	\$31,860	-	<b>1</b> 11	\$182.35	-	105	\$11.26	-
978	\$31,180	-	114	\$116.47	-	106	\$9.49	-
979	\$77,501	-				108	\$10.65	-
981	\$29,497	-	Schedule 800			109	\$11.62	-
985	\$38,880	-				110	\$13.60	-
986	\$45,582	-	801	\$149.35	-	113	\$8.74	-
988	\$58,917	-	802	\$92.84	-	114	\$7.81	-
990	\$51,520	-	803	\$94.44	-	115	\$22.38	-
991	\$35,364	-		\$96.03	-	116	\$11.36	-
993	\$33,547	-	805	\$107.69	-	117	\$11.46	-
995	\$24,017	-		\$102.42	-	118	\$13.73	-
996	\$42,368	-		\$111.45	-	119	\$9.23	-
998	\$26,843	-	809	\$120.04	-	120	\$14.42	-
999	\$22,486	-	810	\$130.04	-	121	\$13.64	-
			811	\$182.35	-	122	\$6.91	-
Schedule 900	)K		814	\$116.47	-	123	\$36.06	-
						125	\$7.42	-
942K	\$75,993	-	<b>Unclassified</b> A	Annual Salar	ies	126	\$12.76	-
944K	\$81,568	-	Schedule 00			127	\$12.15	-
945K	\$90,761	-				128	\$7.51	-
946K	\$92,081	-	69	\$46,361	\$48,169	129	\$9.66	-
947K	\$104,820	-	70	\$51,404	\$53,408	130	\$10.71	-
948K	\$96,890	-	80	\$35,672	\$43,493	131	\$15.14	-
949K	\$98,553	-				132	\$10.28	
950K	\$108,730	-	<b>Unclassified</b> A	Abbreviated 1	Hourly	133	\$11.94	
951K	\$106,229	-	Schedule 100			134	\$9.64	
952K	\$110,875	-	100	+		135	\$14.36	
953K	\$113,901	-	108	\$11.36	\$11.74	136	\$19.58	
955K	\$117,898	-	109	\$7.23	\$9.50	138	\$9.63	
			110	\$12.92	\$13.44	139	\$5.84	
Schedule F0	U		G L L L 200			140	\$7.18	-
	0105 007		Schedule 300			141	\$10.77	-
F54	\$125,687	-	001	611.00	011 74	142	\$6.03	-
F56	\$130,933	-	301	\$11.36	\$11.74	143	\$11.01	-
Unclosefod	Daily Calarias		Schedule 800			144	\$10.14	-
Schedule 100	Daily Salaries		Schedule 800			145	\$8.36	-
Schedule 100	)		909	\$11.36	011 7 <i>4</i>	146	\$9.38 \$5.26	-
101	\$149.35		808 809	\$11.36 \$7.23	\$11.74 \$9.50	147	\$5.26 \$8.89	-
101	\$149.35 \$92.84	-	809 810	\$7.25 \$12.92	\$9.50 \$13.44	148 149	\$8.89 \$7.04	-
102		-	810	\$12.92	\$13.44	149 150	\$7.04 \$10.25	-
103 104	\$94.44 \$96.03	-	Unclassified 1	Hourly Calar	ios	150	\$10.25 \$8.88	-
104	\$90.03 \$107.69	-	Schedule 100	iouity Saidl	ICJ	151	\$0.00 \$32.73	-
105	\$107.09 \$102.42	-	Scheude 100			152	\$32.73 \$6.54	-
100	\$102.42 \$111.45	-	101	\$10.46	-	153	\$0.54 \$24.52	-
108	\$111.45 \$120.04	-		\$10.40	-	154	\$23.99	-
109	\$120.04 \$130.04	-		\$9.02 \$10.43	-	155	\$23.99 \$9.10	-
110	Q100.04	-	105	910. <del>1</del> 0	-	100	90.10	-

### Unclassified

\$8.52

-

			104	\$13.66	-	157
Unclassified H	<i><b>Hourly Salari</b></i>	es		/		
~			Schedule 800	(Continued)		
Schedule 100	(Continued)			-		
	F	m	Pay Grade	From	То	
Pay Grade	From	То	835	\$14.36	-	
158	\$9.82	-	836	\$19.58	-	
159	\$7.86	-	838	\$9.63	-	
C.I. J.I. 200			839	\$5.84	-	
Schedule 300			840 841	\$7.18	-	
200	<u>60</u> 70		841	\$10.77	-	
300	\$9.76	-	842	\$6.03	-	
302	\$18.56	-	843	\$11.01 \$10.14	-	
303 313	\$9.88 \$8.74	-	844 845	\$10.14	-	
313	\$8.74 \$12.24	-	845 846	\$8.36 \$9.38	-	
322 325	\$12.24 \$12.75	-	840 847	\$9.38 \$5.26	-	
325	\$12.75 \$10.77	-	847	\$3.20 \$8.63	-	
336	\$10.77	-	848 849	\$8.03 \$7.04	-	
330	\$14.11	-	849 850	\$7.04 \$10.25	-	
Schedule 800		-	850 851	\$8.88	_	
				Y02.10		
801	\$10.46	-	853	\$6.54	-	
802	\$9.62	-	854	\$24.52	-	
803	\$10.46	-	855	\$23.99	-	
804	\$13.66	-	856	\$12.42	-	
805	\$11.26	-	857	\$14.65	-	
806	\$9.49	-	858	\$13.14	-	
808	\$10.65	-	859	\$10.73	-	
809	\$11.62	-	860	\$10.63	-	
810	\$13.60	-	861	\$8.48	-	
813	\$8.75	-	862	\$9.10	-	
814	\$7.81	-	863	\$13.58	-	
815	\$22.38	-	864	\$8.83	-	
816	\$11.36	-	865	\$9.08	-	
817	\$11.46	-	866	\$9.64	-	
818 819	\$15.88	-	867 868	\$11.03	-	
819 820	\$9.23 \$14.42	-	869	\$8.62 \$15.18	-	
820 821	\$14.42 \$13.64	-	809 870	\$15.18 \$11.78	-	
822	\$13.04 \$6.91	-	870 871	\$11.78	-	
822	\$36.06	-	871	\$12.03	-	
825 825	\$30.00 \$7.42	-	872 873	\$13.33 \$12.94		
825 826	\$12.76	-	873 874	\$12.34 \$10.35	-	
827	\$12.15	_	875	\$9.06		
828	\$12.15 \$7.51	-	875 876	\$13.97		
829	\$9.66	_	070	Q10.07		
830	\$10.71	-	Schedule 800	J		
831	\$15.14	-	Scheune 600	-		
832	\$10.28	-	801J	\$8.42	_	
833	\$11.94	-	802J	\$9.29	_	
834	\$9.64	-	0000	40.WU		
	<b>40.01</b>					1

### Glossary

### Benefits

Benefits paid to state employees include Retirement, the state's contribution to the Employee Retirement System (including payments to retirees for health insurance); FICA, the state's cost for social security and Medicare tax contributions; Medical, the annual cost of all medical (including dental and vision plans) plans, and Medical Benefits Salary Disbursements, the bonus amount paid to employees who chose an HMO plan or who waive medical insurance.

### Classifications

The classification of state service is divided initially into four classes of employment: (1)statutory, (2) unclassified, (3) classified, and (4) non-classified. Statutory positions are those established by law with the salary determined by the legislature (or in the case of legislators, by the Constitution itself). Unclassified positions are those established by law and governed by the unclassified pay plan, and include generally the employees of elected officials, courts, boards and commissions, and various positions of a policy-making character. Classified positions are those covered by the merit system with salaries governed by the classified pay *Non-classified* positions are those administrative staff and faculty positions working plan. under contract terms for the Board of Governors for Higher Education, the Board of Regents for Elementary and Secondary Education, and certain employees of the Rhode Island Public Telecommunications Authority. Within the above classes of employment there are also limited period positions which are established to meet emergencies, seasonal requirements or unusually heavy work loads during the year of which are limited to the time period established in a specific federal grants.

### **Cost Allocation Adjustments**

Funding for cost allocated positions are now appropriated and displayed in the expending agency/program to record the true costs with its associated expenditures program.

### **Educational Incentives**

Upon successful completion of a four-course curriculum incentive in-service training program approved by the personnel administrator, a state employee shall be granted a one-step pay increment next above the current base step (or if the employee is at the maximum of the grade the employee shall receive a pay increment equal in amount to the last step in the pay grade), the increment to be retained, separate and apart from any salary or longevity increase that the employee may at that time or thereafter receive (RIGL 36-4-14).

### Full-Time Equivalent (FTE) Positions

This presentation is made on the basis of full-time equivalent positions (FTE). As specified in

the FY 1998 Appropriation Act, positions whose employment does not exceed twenty-six consecutive weeks, or whose scheduled hours do not exceed nine hundred twenty-five hours in a one-year period, are not included as FTE positions. For all included positions with assigned hours, the FTE count of a position or positions is based upon the ratio of part-time to full-time hours for that class of position (35 or 40 hours); for limited period positions, it is the fraction equaling the number of planned pay periods divided by 26. The Appropriation Act for the current year establishes an FTE cap for each department and agency. The cap is not defined by program or funding source, but on a department-wide basis. The Personnel Supplement depicts the current year and budget year request, including any requested increases or decreases. Certain positions that perform federal funded sponsored research in Public Higher Education are exempt from the cap, and are shown separately.

### Internal Service Funds

This fund category represents services provided by a designated agency to other departments and agencies under a vendor-buyer relationship. The cost of the service is a general fund appropriation to the buying agency in specific non-personnel codes, with the vendor agency itemizing the operational costs within the internal service fund.

### Longevities

Most classified and unclassified employees are granted longevity increases according to the following formula:

Years of Service	Percentage Increase <u>on Base Rate</u>
5	5%
11	10%
15	15%
20	17.5%
25	20%

Nonclassified employees of the Board of Governors for Higher Education, Board of Regents for Elementary and Secondary Education, and the Rhode Island Public Telecommunications Authority are entitled to a longevity payments (RIGL 16-59-7.2, 16-60-7.2, 16-61-8.1, respectively) in the amount of five percent (5%) of base salary after ten (10) years of service and increasing to a total of ten percent (10%) of base salary after twenty (20) years of service. The longevity payments apply only to employees under the grade of nineteen (19).

Employees of the National Association of Government Employees (N.A.G.E) are entitled to a longevity payment in the amount of five percent (5%) of base salary after fifteen (15) years of service, seven and one-half percent (7.5%) of base salary after twenty (20) years of service and ten percent (10%) of base salary after twenty-five (25) years of service.

### Purchase of Service

In addition to payroll items, purchased services are also listed in this document. Purchased services are defined as contracts with private firms or individuals for personal services that would otherwise be performed by state employees.

### Pay Schedules

Listed with each classified and unclassified position in the supplement is a pay grade. The specific current base pay range for the grade can be found in the Appendix, under the classified or unclassified section. Letter designation to the right of the grade indicates the following:

- A (or no letter code) a graduated annual salary
- D a per diem or per meeting pay
- E a per diem or per meeting pay
- F a flat annual pay
- G a graduated hourly wage
- H a flat hourly wage
- J Lottery Commission pay schedules
- K a flat annual pay
- W a per week pay
- - no amounts scheduled currently

Letter designation to the left of the grade indicates the pay schedule for those positions in the Council 94 and Rhode Island Probation and Parole unions that were recently granted parity.

For example, the pay schedule for a senior clerk typist position is listed as 309A, classified, will be found in the table under the classified section next to grade 309.

Non-classified positions listed in the supplement include the pay range (in thousands) or flat pay currently scheduled for the position.

### Salaries and Wages

The current year (FY 2001) and budget year (FY 2002) salary cost includes current educational incentives and prospective step and longevity increases. Also included are negotiated salary adjustments, retroactive payments, caseload settlements, and contract stipends under the various union contracts. Salaries also include overtime payments. Other salary categories depicted separately are holiday pay (included in salaries and benefits) and temporary and seasonal wages (included in payroll costs).

### Statewide Benefit Assessment

A biweekly assessment is applied to the amount of salaries and wages paid from all accounts and funds, effective August 1999. This assessment is to pay for the following employee fringe benefits: services provided by the Donley Center; services of the Workers' Compensation Court;

and the Division of Workers' Compensation administrative costs related to workers' compensation activities. The amount of the biweekly assessment is approximately 0.17 percent for FY 2000 and applied to all salaries and wages paid to employees. The biweekly assessment is deposited into a separate fund, entitled the Assessed Fringe Benefits Administrative Fund.

Effective July 2000, it is estimated that the biweekly assessment will increase to 3.14 percent of salaries and wages. The assessment will then pay for: the above employee benefits; payments to Workers' Compensation providers; Workers' Compensation benefit payments to employees; the cost of operating the internal service fund; Unemployment Compensation payments; the Employee Assistance program; and payments to employees for unused leave upon their termination from state service. The amounts budgeted in FY 2002 in the internal service fund, which are funded by the amounts to be charged to the agencies, are as follows: Workers' Compensation (\$14.3 million), Workers' Compensation Internal Service Fund Administration (\$2.2 million), Department of Labor and Training assessment (\$1.4 million), Employee Assistance, (\$155,000), Unemployment (\$913,500), and unused leave (\$4.0 million). The total amount budgeted is \$23.1 million.

### Turnover

This is the value of expected vacancies (salary only) budgeted for the current and budget years. There are two kinds of turnover expectancy. The first is normal savings which occur from employees leaving state service and new employees being hired, usually after a modest delay and at a lower cost than the departing employee. The second is managed turnover where the department or agency, by design, leaves positions vacant in order to achieve a certain level of savings.

### **Unemployment Compensation**

Unemployment Compensation costs are no longer depicted separately as a personnel cost in the individual agency programs. They are now reflected in the statewide benefit assessment.

### Workers' Compensation Costs

With the exception of the some costs in the Department of Corrections, Workers' Compensation benefit costs are not depicted separately as a personnel cost in the individual agency programs. They are now reflected in the statewide benefit assessment.